# 2020 PARTS & ACCESSORIES For Indian Motorcycle International, LLC



## **Indian FTR 1200**

## **Custom Flat Track Bike**

Can one bike pull double duty for two brands? When it is as wild as the Drag Specialties/Parts Unlimited Indian FTR 1200 flat track racer cover bike, yes! This stunning custom build captures powersports excitement and showcases the strong support Drag Specialties and Parts Unlimited have for the industry.

A lot of the credit for conceiving the concept of a dual-branded cover bike belongs to the folks at Drag Specialties! "They came up with the general idea and S&S drew up an initial rendering and between the two the overall design really came together nicely, filling everone's needs!" says S&S VP of marketing David Zemla.

The style of the FTR 1200 lends itself to being a dual-brand marketing platform. It has the American V-Twin engine and Indian name and heritage, combined with the hooligan/flat track look, style and performance that speak to Drag Specialties and Parts Unlimited powersports enthusiasts. They all like torquey, fast and sleek race machines.

The build was done in-house by S&S Cycles in Viola, Wisconsin. The bike has been modified in the "hooligan" or flat track style with a number of very special parts. Take a close look: the triple clamps,

gauge mount, gas tank, rear seat unit and swingarm are all S&S one-off pieces. "We were asked to do a very small batch of FTR 1200 bikes as hooligan racers," Zemla says. "This bike has a lot of those pieces, making it one of a very few in the world."

One of the biggest changes is the side plates. "In order to get the foot controls positioned right for hooligan/flat track racing, you have to move them. Well, the footpeg and foot control mounts on the stocker are built into the side plates, so we machined new mounts in-house so we could get the pegs and controls set to the right positions. Each of those mounts takes something like two days to machine," Zemla says with a chuckle.

The split paint theme highlights the two brands. "When we first created the renderings for the paint, we knew the finished bike would look pretty wild." The final paint was done by Artistimo Custom Design in Waukesha, Wisconsin. Their work really fine-tuned the original renderings into a stunning work of mechanical art. "The final paint work made it even more impressive," Zemla says. "It is a really unique and beautiful bike."



## **TABLE OF CONTENTS**

1. WINDSHIELDS & FAIRINGS5-17	13. CABLES
2. AUDIO, COMMUNICATION & MOUNTS 18-20	14. BRAKES
3. SADDLEBAGS & LUGGAGE 21-28	15. TANKS & OIL FILTERS 86-88
4. SEATS & SISSY BARS	16. DASHES & GAUGES
5. EXHAUST	17. FRAMES & SUSPENSION 90-93
6. FUEL/AIR SYSTEMS 47-51	18. FENDERS & LICENSE PLATE FRAMES94-96
7. ENGINE	19. FOOTRESTS & FLOORBOARDS 97-106
8. TRANSMISSION & DRIVELINE 53-56	
9. GASKETS & SEALS 56	20. WHEELS & AXLES
10. ELECTRICAL	21. HARDWARE, COVERS & GENERAL 107
	OEM CROSS REFERENCE 108
11. LIGHTING	INDEX
12. HANDLEBARS, CONTROLS & MIRRORS 71-80	100-112





## IMPORTANT INFORMATION RELATING TO MANUFACTURER'S WARRANTY, EMISSION CONTROL, AND REGULATORY INFORMATION:

**DISCLAIMER:** There is no warranty on exhaust pipes and mufflers with regard to any discoloration. Discoloration (blueing) is caused by tuning characteristics, i.e. timing, carburetor, fuel injection/controller settings, etc., and is not caused by defective manufacturing. See the Tires, Tools and Chemicals catalog for products that will help prevent and remove blueing.

**DISCLAIMER:** Products shown may be designed, manufactured, intended and sold for closed circuit race use only and use of the same on public roads or lands may be a violation of local, state and/or federal/EU laws.

**DISCLAIMER:** Check your applicable laws and manufacturer's publication(s) and/or website(s) for manufacturer's warranty, maintenance, safety, mounting and any regulatory compliance/non-compliance information.



#### Chieftain/Roadmaster Flare™



#### FLARE™ WINDSHIELDS

- Manufactured from dual-side, hard-coated polycarbonate material for outstanding impact strength
- Innovative design features "hips" at the outer edge of the shield that re-routes the air to add downforce and aid stability
- Installs easily using stock mounting hardware, maintains stock adjustability

12" 10"	

- FLARE at the top sends clean, less turbulent
- air to rider and passenger
- Choose from clear, tint, dark smoke or black color options

FOR 14-20 CHIEFTAIN, 15-20 ROADMASTER		
PART #	COLOR	HEIGHT
TALL		
2312-0259	Tint	30,5 cm (12")
2312-0260	Dark smoke	30,5 cm (12")
2312-0479	Clear	35,5 cm (14")
2312-0480	Tint	35,5 cm (14")
2312-0481	Dark smoke	35,5 cm (14")

PART #	COLOR	HEIGHT
SHORT		
2312-0261	Tint	25,5 cm (10")
2312-0262	Dark smoke	25,5 cm (10")
2312-0263	Black	25,5 cm (10")



**Gradient blue** 









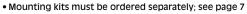


#### **MEMPHIS SLIM**

- Slimmed-down version of Memphis Fats
- Gradient translucent colors, as well as solar (a light tint with 72% visible light transmission), black smoke, and dark black smoke
- Measures 45,5 cm wide (18"); available in 38 cm (15") and 43 cm (17") heights with a 18 cm (7") or 23 cm (9") headlight cutout
- Made of Lucite® for excellent optics and durability
- Windshield straps are available in polished stainless steel with CNC-machined billet aluminum fittings and stainless steel socket-head screws or "Night Shades" black version, which is a gradient black windshield with black E-coated stainless steel straps, fittings and hardware for a black-on-black sinister look

DESCRIPTION	WITH 18 CM (7") CUTOUT	WITH 23 CM (9") CUTOUT
38 CM (15")		
Clear	-	MEM4120 <sup>1</sup>
Gradient black	-	MEM4121 <sup>1</sup>
Gradient ruby	-	MEM4122 <sup>1</sup>
Gradient blue	-	MEM4126 <sup>1</sup>
Solar	-	MEM4129 <sup>1</sup>
"Night Shades" black	-	2313-0105 <sup>1</sup>
Black smoke	2313-0274	
Dark black smoke	2313-0276	-

<sup>&</sup>lt;sup>1</sup> ABE/TÜV approved.



• Optional Lowers available for additional

windshield coverage	e; see page /	
COLOR	WITH 18 CM (7") CUTOUT	WITH 23 CM (9") CUTOUT
43 CM (17")		
Clear	-	MEM4220 <sup>1</sup>
Gradient black	-	MEM4221 <sup>1</sup>
Gradient ruby	-	MEM4222 <sup>1</sup>
Gradient blue	-	MEM4226 <sup>1</sup>
Solar	-	MEM4229 <sup>1</sup>
"Night Shades" black	-	2313-0107 <sup>1</sup>
Black smoke	2313-0278	
1 ARE /TÜV approved		

COLOR	WITH 18 CM (7 7 COTOOT	WITH 25 CW (5 / CO1001
43 CM (17")		
Clear	-	MEM4220 <sup>1</sup>
Gradient black	-	MEM4221 <sup>1</sup>
Gradient ruby	-	MEM4222 <sup>1</sup>
Gradient blue	-	MEM4226 <sup>1</sup>
Solar	-	MEM4229 <sup>1</sup>
"Night Shades" black	-	2313-0107 <sup>1</sup>
Black smoke	2313-0278	•
<sup>1</sup> ABE/TÜV approved		

All part numbers in **BLUE** are new for 2020.

**SECTION 1** 

WINDSHIELDS & FAIRINGS

AUDIO, COMMUNICATION & MOUNTS

**SADDLEBAGS** & LUGGAGE

**SEATS &** SISSY BARS

**EXHAUST** 

FUEL/AIR **SYSTEMS** 

**ENGINE** 

TRANSMISSION & DRIVELINE

**GASKETS & SEALS** 

**ELECTRICAL** 

LIGHTING

HANDLEBARS, CONTROLS & MIRRORS

**MEM4229** 

Solar

.ES

**BRAKES** 

TANKS & **OIL FILTERS** 

DASHES & GAUGES

FRAMES & SUSPENSION

**FENDERS** & LICENSE **PLATE FRAMES** 

FOOTRESTS & **FLOORBOARDS** 

WHEELS & AXLES

AUDIO, COMMUNICATION & MOUNTS

**SADDLEBAGS** & LUGGAGE

**SEATS &** SISSY BARS

**EXHAUST** 

FUEL/AIR SYSTEMS

**ENGINE** 

TRANSMISSION & DRIVELINE

> **GASKETS & SEALS**

**ELECTRICAL** 

LIGHTING

HANDLEBARS, CONTROLS & MIRRORS

CABLES

**BRAKES** 

TANKS & **OIL FILTERS** 

**DASHES** & GAUGES

FRAMES & SUSPENSION

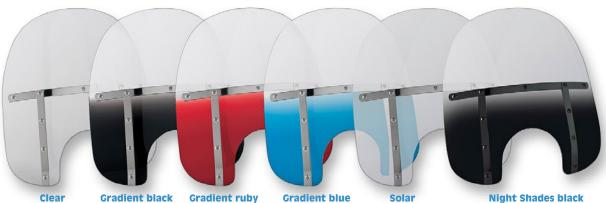
**FENDERS** & LICENSE **PLATE FRAMES** 

**FOOTRESTS & FLOORBOARDS** 

> WHEELS & AXLES

HARDWARE, COVERS & GENERAL








Dark black smoke



#### **MEMPHIS FATS**

- Feature traditional American styling with gradient translucent shading in vibrant colors, as well as clear and solar (a light tint with 72% visible light transmission), black smoke and dark black smoke
- Made from Lucite® for excellent optics and durability
- 56 cm W (22") with five standard heights to choose from
- Windshield straps are available in polished stainless steel with CNC-machined billet aluminum fittings and stainless steel socket-head screws or "Night Shades" black version, which is a gradient black windshield with black E-coated stainless steel straps, fittings and hardware for a black-on-black sinister look

COLOR	WITH 18 CM (7") CUTOUT	WITH 23 CM (9") CUTOUT
33 CM (13")		
Clear	•	2313-0003 <sup>1</sup>
Gradient black	-	2313-0004 <sup>1</sup>
Gradient "Night Shades" black	-	2313-0099 <sup>1</sup>
Black smoke	2313-0260	
Dark black smoke	2313-0262	



COLOR	WITH 18 CM (7") CUTOUT	WITH 23 CM (9") CUTOUT
43 CM (17")		
Clear	-	MEM3620 <sup>1</sup>
Gradient black	-	MEM3621 <sup>1</sup>
Gradient ruby	-	MEM3622 <sup>1</sup>
Gradient blue	-	MEM3626 <sup>1</sup>
Solar	-	MEM3629 <sup>1</sup>
"Night Shades" black	-	2313-0101 <sup>1</sup>
Black smoke	2313-0268	

<sup>1</sup> ABE/TÜV approved.

ABE/TOV approved.		
COLOR	WITH 18 CM (7") CUTOUT	WITH 23 CM (9") CUTOUT
53,5 CM (21")		
Clear	-	MEM3810
Gradient black	-	MEM3811
Gradient ruby	-	MEM3812
Gradient blue	•	MEM3816



**MEM3622** 

- Available with a 18 cm (7") or 23 cm (9") headlight cutout
- Mounting kits must be ordered separately; see page 10

COLOR	WITH 18 CM (7") CUTOUT	WITH 23 CM (9") CUTOUT
38 CM (15")		
Clear	•	2313-0073 <sup>1</sup>
Gradient black	-	2313-00741
Gradient ruby	-	2313-0075 <sup>1</sup>
Gradient blue	-	2313-0079 <sup>1</sup>
Solar	-	2313-0081 <sup>1</sup>
"Night Shades" black	-	2313-0100 <sup>1</sup>
Black smoke	2313-0264	-
Dark black smoke	2313-0266	-

<sup>1</sup> ABE/TÜV approved.

COLOR	WITH 18 CM (7") CUTOUT	WITH 23 CM (9") CUTOUT
48,5 CM (19")		
Clear	-	MEM3710 <sup>1</sup>
Gradient black	-	MEM3711 <sup>1</sup>
Gradient ruby	-	MEM3712 <sup>1</sup>
Gradient blue	•	MEM3716 <sup>1</sup>
Solar	-	MEM37191
"Night Shades" black	-	2313-0102 <sup>1</sup>
Black smoke	2313-0270	-

<sup>1</sup> ABE/TÜV approved.

WITH 18 CM (7") CUTOUT	WITH 23 CM (9") CUTOUT
-	MEM3819
-	2313-0103
2313-0272	•
	-

AUDIO, COMMUNICATION & MOUNTS

**SADDLEBAGS** 

& LUGGAGE

**SEATS &** 

SISSY BARS

#### **SIDE WINGS**

- Expand comfort pocket, channeling air outward while "cleaning" the flow
- Adjust to suit rider preference
- Can be installed/removed with windshield intact Santoprene pads grip the windshield but do not mar the surface
- "Ghost" shade a neutral tint with 85% light transmission; barely noticeable, with just enough tint to make the edges disappear
- Side Wings fit all Memphis Fats windshields or similar windshields that measure either 3 mm or 4,5 mm thick (includes inserts for both sizes); feature injection-molded glass-filled nylon clamps in place of the billet aluminum; can be mounted along with Hot Wing

DESCRIPTION Side Wings

**EXHAUST** 

FUEL/AIR SYSTEMS

**ENGINE** 

TRANSMISSION & DRIVELINE

**GASKETS** & SEALS

**ELECTRICAL** 

LIGHTING

HANDLEBARS, CONTROLS

**CABLES** 

**BRAKES** 

DESCRIPTION

COLOR

& MIRRORS

TANKS & **OIL FILTERS** 

DASHES & GAUGES

FRAMES & SUSPENSION

**FENDERS** & LICENSE PLATE FRAMES

OOTRESTS & LOORBOARDS

VHEELS & AXLES

HARDWARE, **COVERS &** GENERAL

#### **HOT WING**

- Boost airstream upward Venturi action speeds up the airstream while smoothing the flow - without buffeting
- Allows the use of a shorter shield; now you can easily look over your shield
- Made with "Ghost" shade a neutral tint with 85% light transmission; barely noticeable, with just enough tint to make the edges disappear
- Uses lightweight, economical injection-molded glass-filled nylon clamps; fits Memphis Fats windshields or similar windshields that measure 3 mm or 4,5 mm thick (includes inserts for both sizes)



PART #

PART #

2350-0200

#### **CUSTOM LOWERS PLASTIC**

- Lowers work with Sportshields as well as Memphis Fats and Slim
- Extend coverage downward to shield rider from rain, wind and noise coming up from the road

Clear

- Made of the same high-quality materials as Memphis Shades windshields with matching tints
- Must purchase Lowers mounting hardware separately; see 2020 Europe Fatbook
- Sold in pairs

PART #	COLOR	
MEP5810	Clear	
MEP5811	Gradient black	

PART #	COLOR	PART #
MEP5812	Gradient ruby	MEP5819
MEP5816	Gradient blue	

**MEP5812** 

**Gradient ruby** 

AUDIO, COMMUNICATION & MOUNTS

SADDLEBAGS & LUGGAGE

SEATS & SISSY BARS

EXHAUST

FUEL/AIR SYSTEMS

ENGINE

**EL PASO** 

PART #

**MEP5211** 

MEP5219

43 CM (17") TALL

TRANSMISSION & DRIVELINE

> GASKETS & SEALS

ELECTRICAL

LIGHTING

HANDLEBA' Contru & Mirror

CABLES

BRAKES

**TANKS &** 

OIL FILTERS

DASHES

& GAUGES

FRAMES & SUSPENSION

FENDERS & LICENSE PLATE FRAMES

FOOTRESTS & FLOORBOARDS

WHEELS & AXLES

HARDWARE, COVERS & GENERAL





DESCRIPTION

Gradient black

Solar



 Measures approximately 51 cm W (20"); available in 43 cm or 48,5 cm H (17" or 19") above headlight

- Fits most round headlights
- No-Tool detachable Trigger-Lock mounting kits must be ordered separately; see page 10

PART #	DESCRIPTION
48,5 CM (19") TALL	
MEP5221	Gradient black
MEP5229	Solar



• Headlight cutout sized for 14,5 cm-18 cm (53/4-7") headlight

• Tapered windshield lower is ideal for handlebar-mounted turn signals

• Smooth design complements the lines of your machine

Made of Lucite® for excellent optics and durability

Available in gradient black and solar (a light tint

with 72% visible light transmission)





#### **SPEED DEMON**

- Offers more protection with a sporty look
- Features a similar shape and style to the popular handlebar mount "Demon" shield, but with the benefits of easier installation and faster removal due to the exclusive Sportshield mounting system
- Measures 53,5 cm W (21") and 45,5 cm (18") above the headlight; fits a 18 cm (7") or 23 cm (9") headlight cutout
- Made of Lucite® for excellent optics and durability
- No-Tool detachable Trigger-Lock mounting kits must be ordered separately; see page 10

PART #	COLOR	PART #	COLOR	PART #	COLOR
18 CM (7") HEADLIGHT CUTOUT		23 CM (9") HEADLIGHT CUTOUT		23 CM (9") HEADLIGHT CUTOUT (CON	IT)
2313-0280	Black smoke	2313-0090	Black	2313-0091	Solar

#### DEMON

- Measures 53,5 cm W (21") x 45,5 cm H (18") above headlight
- Fits most round headlights
- Made of Lucite® for excellent optics and durability
- Available in black smoke
- Included two-point mounting hardware consists of polished billet aluminum handlebar clamps that fit 25 mm (1") and 22 mm (<sup>7</sup>/<sub>8</sub>") handlebars (with sizing band), aluminum rake plates and bushings, stainless steel support rods and socket-head screws
- Optional 32 mm (1<sup>1</sup>/<sub>4</sub>") handlebar clamps sold separately (PART #MEM9950)
- NOTE: To remove, simply loosen two socket-head screws, leaving clamps on bars for perfect reattachment of shield.











Dark black smoke



#### POP TOP SPORTSHIELDS

- Two inches taller than the handlebar-mounted Shooter windshield
- Measures 45,5 cm W (18") x 40,5 cm H (16") above headlight
- Available for 18 cm (7") or 23 cm (9") headlights
- Made of Lucite® for excellent optics and durability
- Available in gradient black, black smoke, dark black smoke and solar tint
- No-Tool detachable Trigger-Lock mounting kits must be ordered separately; see page 10

COLOR	WITH 18 CM (7") CUTOUT	WITH 23 CM (9") CUTOUT
Gradient black	-	MEP5521 <sup>1</sup>
Solar	-	MEP5529 <sup>1</sup>



COLOR	WITH 18 CM (7") CUTOUT	WITH 23 CM (9") CUTOUT
Black smoke	2313-0282	-
Dark black smoke	2313-0284	•

<sup>&</sup>lt;sup>1</sup> ABE/TÜV approved.





#### **ALLEY CAT SPORTSHIELDS**

- Modeled after the popular Hell Cat handlebar-mounted windshield
- Measure 51 cm W (20") x 45,5 cm H (18") above the headlight
- Available for 18 cm (7") or 23 cm (9") headlights
- Made of Lucite® for excellent optics and durability

Gradient black -	MEP5621 <sup>1</sup>
Solar -	MEP5629 <sup>1</sup>



- Available in gradient black and solar tints
- No-Tool detachable Trigger-Lock mounting kits must be ordered separately; see page 10

COLOR	WITH 18 CM (7") CUTOUT	WITH 23 CM (9") CUTOUT
Black smoke	2313-0286	-

<sup>1</sup> ABE/TÜV approved.

All part numbers in **BLUE** are new for 2020.

WINDSHIELDS & FAIRINGS

AUDIO, COMMUNICATION & MOUNTS

**SADDLEBAGS** & LUGGAGE

**SEATS &** SISSY BARS

**EXHAUST** 

FUEL/AIR SYSTEMS

**ENGINE** 

TRANSMISSION & DRIVELINE

**GASKETS** & SEALS

**ELECTRICAL** 

LIGHTING

HANDLEBARS, CONTROLS & MIRRORS

**CABLES** 

BRAKES

TANKS & **OIL FILTERS** 

DASHES & GAUGES

FRAMES & SUSPENSION

**FENDERS** & LICENSE **PLATE FRAMES** 

FOOTRESTS & **FLOORBOARDS** 

WHEELS & AXLES

AUDIO, COMMUNICATION & MOUNTS

**SADDLEBAGS** & LUGGAGE

**SEATS &** SISSY BARS

**EXHAUST** 

FUEL/AIR **SYSTEMS** 

**ENGINE** 

TRANSMISSION & DRIVELINE

> **GASKETS & SEALS**

**ELECTRICAL** 

LIGHTING

HANDLEBARS, CONTROLS & MIRRORS

**CABLES** 

**BRAKES** 

TANKS & **OIL FILTERS** 

& GAUGES

**DASHES** 

FRAMES & SUSPENSION

**FENDERS** & LICENSE **PLATE FRAMES** 

**FOOTRESTS & FLOORBOARDS** 

> WHEELS & AXLES

HARDWARE, COVERS & GENERAL



MEP5721 **Gradient black** 



**MEP5729** Solar



#### See chart for details **BIG SHOT SPORTSHIELDS**

- The biggest Sportshield available
- Sleek styling with maximum coverage
- Measure 53,5 cm W (21") x 51 cm H (20") above the headlight
- Available for 18 cm (7") or 23 cm (9") headlights
- Made of Lucite® for excellent optics and durability

COLOR	WITH 18 CM (7") CUTOUT	WITH 23 CM (9") CUTOUT
Gradient black	-	MEP5721 <sup>1</sup>
Solar	-	MEP5729 <sup>1</sup>

- Available in gradient black, black smoke and solar tint
- No-Tool detachable Trigger-Lock mounting kits must be ordered separately; see below

COLOR	WITH 18 CM (7") CUTOUT	WITH 23 CM (9") CUTOUT
Black smoke	2313-0288	•
<sup>1</sup> ABE/TÜV approved.	-	-



2321-0372



2020-1621

#### **NO-TOOL TRIGGER LOCK MOUNT KITS** FOR FATS/SLIM AND SPORTSHIELDS

• Memphis Shades Fats/Slim mount kits feature Quick-Change mounting, which allows you to remove or swap out your Memphis Fats or Slim windshields in about one minute

- Hardware is custom-fit to each style of bike for no-hassle installation
- Hardware includes stainless steel bolts and CNC-machined aluminum mounting plates and anchors

FITS MODEL	FATS/SLIM QUICK-CHANGE MOUNT KITS-POLISHED	FATS/SLIM QUICK-CHANGE MOUNT KITS-BLACK
For 15-16 Scout	2321-0370	2321-0372
For 16 Scout Sixty	2321-0370	2321-0372
FITS MODEL	SPORTSHIELD QUICK-CHANGE MOUNT KITS-POLISHED	SPORTSHIELD QUICK-CHANGE MOUNT KITS-BLACK
For 4F 46 Coout	2724 0766	2724 0769

For 15-16 Scout	2321-0366	2321-0368
For 16 Scout Sixty	2321-0366	2321-0368
For 18 Scout Bobber	2321-0366	2321-0368

TURN SIGNAL RELOCATION KIT-BLACK	FITS MODEL	TURN SIGNAL RELOCATION KIT-BLACK	FITS MODEL
2321-0374	For 15-16 Scout	2020-1621	For 18 Scout Bobber
2321-0374	For 16 Scout Sixty		



2313-0234

#### **REPLACEMENT WINDSHIELDS**

- Made of crystal-clear or tinted 5 mm (3/16") Lucite®
- Distortion-free, optically correct and break-resistant
- Precision crafted for a perfect fit

2312	-047

FOR 15-20 CHIEFTAIN, 15-20 ROADMASTER			
PART #	DESCRIPTION	PART #	DESCRIPTION
CLEAR		TINTED	
2312-0391	30,5 cm (12")	2312-0474	30,5 cm (12")
2312-0392	40,5 cm (16")	2312-0475	40,5 cm (16")
2312-0393	51 cm (20")	2312-0476	51 cm (20")
2312-0394	61 cm (24")	2312-0477	61 cm (24")

#### **SS-34 PHANTOM**

- Windshield is constructed of 4,8 mm (3/16") aircraft-quality Lucite®
- Its dark tint and black powdercoated hardware will add an ominous look to most bikes
- Shield measures 33 cm H x 76 cm W (13" x 30")
- Versatile new Quick Release mounting systems fit many different bikes with standard fork tubes or oversized fork tubes

NOTE: See application chart on pages 13.

PART #	DESCRIPTION	
2313-0234	W/ standard fork mounting system (28-41 mm fork tubes w/ 23 cm-26,5 cm (9"-10,5") fork span)	
2313-0237	W/ Oversized fork mounting system (42-58 mm fork tubes w/ 28 cm-32 cm (11"-12,5") fork span	
2313-0238	W/ Wide Glide fork mounting system (28-41 mm fork tubes w/ 28 cm-32 cm (11"-12,5") fork span)	



#### SS-32 FALCON

- Unique design combines classic styling of American vintage cruiser shield with features like size and hand protection from a classic touring shield
- Versatile new Quick Release mounting systems fit many different bikes with standard fork tubes or oversized fork tubes
- Available in clear

NOTE: See application chart on page 13.

PART #	DESCRIPTION
40,5 CM H X 77,5 CM W (16" X 30,5"): CHROME HARDWARE	
2313-0189	W/ Oversized fork mounting system (42-58 mm fork tubes w/ 28 cm-32 cm (11"-12,5") fork span)
51 CM H X 77,5 CM W (20" X 30,5"): BLACK HARDWARE	
2313-0232	W/ Oversized fork mounting system (42-58 mm fork tubes w/ 28 cm-32 cm (11"-12,5") fork span)

#### SS-10 VIPER

- Uses the same quick-release mounting system as the Spitfire shield
- Larger glass for added protection
- $\bullet$  Available in clear or smoke tint with 22,2 mm  $(^{7}/_{8}")$  and 25,4 mm (1") hardware
- $\bullet$  Dimensions: 44 cm H x 56,5 cm W (17  $^{1}/_{4}"$  x 22  $^{1}/_{4}"$ )

NOTE: See application chart on pages 13.

PART #	DESCRIPTION
SS-10-T-1	Smoke w/ black hardware

All part numbers in BLUE are new for 2020.



AUDIO, COMMUNICATION & MOUNTS

SADDLEBAGS & LUGGAGE

SEATS & SISSY BARS

EXHAUST

FUEL/AIR SYSTEMS

ENGINE

TRANSMISSION & DRIVELINE

GASKETS & SEALS

**ELECTRICAL** 

LIGHTING

HANDLEBARS, CONTROLS & MIRRORS

CABLES

BRAKES

TANKS & OIL FILTERS

DASHES & GAUGES

FRAMES & SUSPENSION

FENDERS & LICENSE PLATE FRAMES

FOOTRESTS & FLOORBOARDS

WHEELS & AXLES

AUDIO, COMMUNICATION & MOUNTS

SADDLEBAGS & LUGGAGE

SEATS & SISSY BARS

EXHAUST

FUEL/AIR SYSTEMS

**ENGINE** 

PART #

TRANSMISSION & DRIVELINE

GASKETS & SEALS

**ELECTRICAL** 

LIGHTING

HANDLEBARS, CONTROLS & MIRRORS

CABLES

**BRAKES** 

2313-0213

TANKS &

**OIL FILTERS** 

DASHES & GAUGES

FRAMES & SUSPENSION

FENDERS & LICENSE PLATE FRAMES

FOOTRESTS & FLOORBOARDS

WHEELS & AXLES

HARDWARE, COVERS & GENERAL



43 CM H X 58,5 CM W (17" X 23")		
CLEAR WINDSHIELD W/ CHROME HARDWARE		
2313-0177	W/ standard fork mounting system (28-41 mm fork tubes w/ 23 cm-26,5 cm (9"-10,5") fork span)	
2313-0188	W/ Oversized fork mounting system (42-58 mm fork tubes w/ 28 cm-32 cm (11"-12,5") fork span)	
2313-0194	W/ Wide fork mounting system (28-41 mm fork tubes w/ 28 cm-32 cm (11"-12,5") fork span)	
43 CM H X 58,5 CM W	(17" X 23") CLEAR WINDSHIELD W/ BLACK HARDWARE	
2313-0204	W/ standard fork mounting system (28-41 mm fork tubes w/ 23 cm-26,5 cm (9"-10,5") fork span)	
2313-0207	W/ Oversized fork mounting system (42-58 mm fork tubes w/ 28 cm-32 cm (11"-12,5") fork span)	
2313-0208	W/ Wide Glide fork mounting system (28-41 mm fork tubes w/ 28 cm-32 cm (11"-12,5") fork span)	
43 CM H X 58,5 CM W SMOKE WINDSHIELD V	(17" X 23") N/ CHROME HARDWARE	
2313-0179	W/ standard fork mounting system (28-41 mm fork tubes w/ 23 cm-26,5 cm (9"-10,5") fork span)	
2313-0192	W/ Wide fork mounting system (28-41 mm fork tubes w/ 28 cm-32 cm (11"-12,5") fork span)	
43 CM H X 58,5 CM W (17" X 23") SMOKE WINDSHIELD W/ BLACK HARDWARE		
2313-0209	W/ standard fork mounting system (28-41 mm fork tubes w/ 23 cm-26,5 cm (9"-10,5") fork span)	
2313-0212	W/ Oversized fork mounting system (42-58 mm fork tubes w/ 28 cm-32 cm (11"-12,5") fork span)	

W/ Wide fork mounting system (28-41 mm fork w/ Wide Glide fork mounting system (28-41 mm fork tubes w/ 28 cm-32 cm (11"-12,5") fork span)

DESCRIPTION

PART #	DESCRIPTION	
56 CM H X 58.5 CM V		
	W/ CHROME HARDWARE	
<b>2313-0176</b> W/ standard fork mounting system (28-41 mn fork tubes w/ 23 cm-26,5 cm (9"-10,5") fork s		
2313-0191	W/ Oversized fork mounting system (42-58 mm fork tubes w/ 28 cm-32 cm (11"-12,5") fork span)	
2313-0193	W/ Wide fork mounting system (28-41 mm fork tubes w/ 28 cm-32 cm (11"-12,5") fork span)	
56 CM H X 58,5 CM V	V (22" X 23")	
CLEAR WINDSHIELD	W/ CHROME HARDWARE	
2313-0214	W/ standard fork mounting system (28-41 mm fork tubes w/ 23 cm-26,5 cm (9"-10,5") fork span)	
2313-0217	W/ Oversized fork mounting system (42-58 mm fork tubes w/ 28 cm-32 cm (11"-12,5") fork span)	
2313-0218	W/ Wide fork mounting system (28-41 mm fork tubes w/ 28 cm-32 cm (11"-12,5") fork span)	
56 CM H X 58,5 CM W (22" X 23")		
SMOKE WINDSHIELD W/ CHROME HARDWARE		
2313-0178	W/ standard fork mounting system (28-41 mm fork tubes w/ 23 cm-26,5 cm (9"-10,5") fork span)	
2313-0195	W/ Wide fork mounting system (28-41 mm fork tubes w/ 28 cm-32 cm (11"-12,5") fork span)	
56 CM H X 58,5 CM V	V (22" X 23")	
SMOKE WINDSHIELD W/ BLACK HARDWARE		
2313-0219	W/ standard fork mounting system (28-41 mm fork tubes w/ 23 cm-26,5 cm (9"-10,5") fork span)	
2313-0222	W/ Oversized fork mounting system (42-58 mm fork tubes w/ 28 cm-32 cm (11"-12,5") fork span)	
2313-0223	W/ Wide fork mounting system (28-41 mm fork tubes w/ 28 cm-32 cm (11"-12,5") fork span)	



#### **BILLET SERIES WINDSHIELDS**

- A unique approach to wind protection
- Mirror-polished, chrome-plated, billet aluminum universal hardware mount; one bracket fits both 22 mm ( $^{7}/_{8}$ ") and 25,4 mm (1") handlebars

PART #	DESCRIPTION
BULLET 25,5 CM (14" W)	
2311-0006	38 cm (15") clear
2311-0007	45,5 cm (18") clear
2320-0009	Repl. mounting hardware kit

 Shield adjusts up/down; hardware mount adjusts left/right and rotational

 ${\bf NOTE: See\ application\ chart\ on\ pages\ 13.}$ 

PART #	DESCRIPTION
B-WING 48,5 CM (19" W)	
2311-0008	38 cm (15") clear
2311-0009	45,5 cm (18") clear
2320-0009	Repl. mounting hardware kit

#### **Slip Steames** inc.



#### S-06 SPITFIRE SPORT SHIELDS

- Great protection and devastating style come together in the Spitfire Sport Shield
- Constructed of 3 mm (1/8") acrylic with red graphics
- Fully adjustable; mounts/dismounts in seconds; fits both 22 mm (<sup>7</sup>/<sub>8</sub>") and 25,4 mm (1") handlebars

PART #	DESCRIPTION
2313-0001	Clear w/ black hardware
2313-0120	Clear w/ chrome hardware



- For round or rectangular headlights
- Height: 38 cm (15") above headlight; width: 44,5 cm (17 $^{1}/_{2}$ ") NOTE: See application chart below.

PART #	DESCRIPTION
2313-0002	Tint w/ black hardware
2313-0121	Tint w/ chrome hardware

# DS-710361

PART #	DESCRIPTION
HD-0HDW	Replacement 25,4 mm (1") handlebar hardware kit

HD3-C

#### **MINI POLICE WINDSHIELDS**

- Designed to replicate the Harley police shield, this Slipstreamer original takes it one step farther
- Mounted with quick-release mounting hardware to remove and put back in seconds
- Features stainless steel straps and anodized aluminum hardware
- $\bullet$  Comes standard with both 22 mm (  $^7/_8$  ") and 25,4 mm (1") handlebar hardware
- $\bullet$  Measures 37 cm (14  $^{1}/_{2}$  ") wide, 38 cm (15") from headlight to top NOTE: See application chart below.

PART #	DESCRIPTION	
DS-710360	Clear windshield and hardware kit	
DS-710361	Smoke windshield and hardware kit	

### TOMBSTONE • A nostalgic design that

- A nostalgic design that gives your bike a one-of-a-kind American style
- Shield mounts/removes in short order thanks to an advanced quick-release system
- $\bullet$  Fits both 22 mm (7/8") and 25,4 mm (1") handlebars
- 25,5 cm (10") W; 34,5 cm (13<sup>5</sup>/<sub>8</sub>") from headlight cutout to top and 35,5 cm (14") H overall
- Available in dark smoke or clear

NOTE: See application chart below.

PART #	DESCRIPTION
HD3-DS	Dark smoke windshield and black hardware kit





PAR	T #	DESCRIPTION		
HD3	3-C	Clear windshield and black hardware kit		

#### SLIP STREAMER SHIELD APPLICATIONS

FITS MODEL	OEM BAR DIA.	SPITFIRE (S-06)	VIPER (SS-10)	CLASSIC (SS-30)	FALCON (SS-32)	PHANTOM (SS-34)	BULLET/ B-WING	MINI POLICE (HD-0)	TOMBSTONE (HD-3)
For 14-18 Chief Classic	31,8 mm (1 <sup>1</sup> / <sub>4</sub> ")	2	2	-	-	-	-	2	2
For 00-03 Chief	25,4 mm (1")	1	1	-	-	-	1	1	1
For 10-12 Chief Classic	25,4 mm (1")	1	1	-	-	-	1	1	1
For 10-18 Chief Dark Horse	25,4 mm (1")	1	1	-	-	-	1	1	1
For 10 Chief Bomber	25,4 mm (1")	1	1	-	-	-	1	1	1
For 01-03 Scout	25,4 mm (1")	1	1	1	1	1	1	1	1
For 15-18 Scout (41 mm/11" span)	25,4 mm (1")	1	1	1	1	1	1	1	1
For 16-18 Scout 60 (41 mm/11" span)	25,4 mm (1")	1	1	1	1	1	1	1	1
For 01-03 Spirit	25,4 mm (1")	1	1	3	3	3	1	1	1

<sup>&</sup>lt;sup>1</sup> Fits with no modifications.

All part numbers in **BLUE** are new for 2020.

WINDSHIELDS & FAIRINGS

AUDIO, COMMUNICATION & MOUNTS

SADDLEBAGS & LUGGAGE

SEATS & SISSY BARS

EXHAUST

FUEL/AIR SYSTEMS

ENGINE

TRANSMISSION & DRIVELINE

GASKETS & SEALS

ELECTRICAL

LIGHTING

HANDLEBARS, CONTROLS & MIRRORS

CABLES

BRAKES

TANKS & OIL FILTERS

DASHES & GAUGES

FRAMES & SUSPENSION

FENDERS & LICENSE PLATE FRAMES

FOOTRESTS & FLOORBOARDS

WHEELS & AXLES

 $<sup>^{2}</sup>$  Fits with 38,5 mm (1  $^{1}\!/_{4}\text{"})$  handlebar clamps.

<sup>&</sup>lt;sup>3</sup> Order w/ "Wide Glide" fork hardware

AUDIO, COMMUNICATION & MOUNTS

**SADDLEBAGS** & LUGGAGE

**SEATS &** SISSY BARS

**EXHAUST** 

FUEL/AIR SYSTEMS

**ENGINE** 

TRANSMISSION & DRIVELINE

> **GASKETS** & SEALS

ELECTRICAL

LIGHTING

HANDLEBARS, CONTROLS & MIRRORS

**CABLES** 

DASHES & GAUGES

FRAMES & SUSPENSION

**FENDERS** & LICENSE **PLATE FRAMES** 

FOOTRESTS & **FLOORBOARDS** 

> WHEELS & AXLES

HARDWARE, **COVERS &** GENERAL











Trigger-Lock Mounts let you remove your Batwing Fairings in a moment's time or quickly change to your Memphis Shades Fats/Slim or Sportshield to instantly change the look of your bike.

#### WHAT TO ORDER

- 1. Batwing Fairing
- 2. Trigger-Lock Mount Kit
- 3. Windshield of your preference; height and color options are shown on below, see page 15 for Spoiler windshields

FITS MODEL **BATWING FAIRING** TRIGGER LOCK MOUNTING KIT-POLISHED TRIGGER LOCK MOUNTING KIT-BLACK 15-20 Scout/Scout Sixty1 2330-0075 2321-0403 2321-0405

**MEMPHIS SHADES BATWING FAIRING** 

that looks great as is, or can easily be painted

• Fairing outer shell is opaque black Lucite® with a class A finish

• Memphis Shades exclusive No-Tool Trigger-Lock mounting kits feature a detach system that allows you to quickly and easily remove or install your fairing, or swap out with other Memphis Shades windshields, sportshields or fairings

• Fairing is predrilled and fitted with push-out hole plugs for easy wind deflector installation

• Windshields are available in four heights and gradient black, as well as clear and solar (a light tint with 72% visible light transmission) for Spoiler windshields; see page 15

• Trigger-Lock kits are available in a combination of CNC-machined aluminum

plates, stainless steel bolts and aluminum anchors or black E-coated

Optional wind deflectors for increased downward airflow, windshield

NOTE: Batwing Fairing is not compatible with any other fairing

windshields, wind deflectors or accessories.

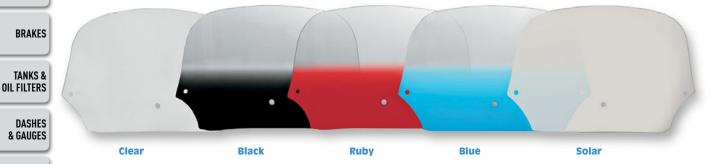
tri-pouch for storage and fairing trim for style are also available; see below

NOTE: Plate-only kits are for riders who already have a Memphis Shades Trigger-Lock

windshield installed and do not need the anchoring hardware components.

plates, bolts and anchors for a clean appearance that's built to last

 Features clean aerodynamic shape Inner fairing structure is black ABS



#### **BATWING FAIRING, WINDSHIELDS, DEFLECTORS AND ACCESSORIES**

- Windshields specific to the Batwing Fairing provide superior optics and Lucite® construction
- Available in four heights and three translucent color options, as well as clear and solar (a light tint with 72% visible light transmission)
- 12,5 cm (5") windshields are solid translucent while 18 cm (7"), 23 cm (9") and 30,5 cm (12") windshields are gradient translucent
- Optional solid translucent color wind deflectors are available to extend the lower fairing surface for smooth downward airflow
- See page 15 for Spoiler windshields
- Also available is a windshield tri-pouch for storage and decorative trims for style

PART #		DESCRIPT
12,5 CM	(5")	WINDSHIELDS

WINDSHIELDS

12,5 CM (5") WI	NDSHIELDS
2310-0215 <sup>1</sup>	Black
2310-0269	Clear
2310-0304	Solar

PART #	DESCRIPTION				
18 CM (7") WINE	SHIELDS				
2310-0216	Gradient black				
2310-0270	Clear				
2310-0305	Solar				

PART #	DESCRIPTION
23 CM (9") WINDS	HIELDS
2310-0217	Gradient black
2310-0271	Clear
2310-0306	Solar


PART #	DESCRIPTION			
30,5 CM (12") V	VINDSHIELDS			
2310-0308	Gradient black			
2310-0307	Clear			
2310-0315	Solar			

<sup>&</sup>lt;sup>1</sup> Solid color.

<sup>&</sup>lt;sup>1</sup> Requires headlight riser block kit PART #2001-1502.



#### **BATWING FAIRING, WINDSHIELDS, DEFLECTORS AND ACCESSORIES (CONT)**



2350-0112

PART #	DESCRIPTION
WIND DEFLECTORS	
2350-0111	Black

PART #	DESCRIPTIO
WIND DEFLECTORS (CONT)	
2350-0112	Ruby

PART #	DESCRIPTION
WIND DEFLECTORS (CONT)	
2350-0116	Blue

2350-0152















DESCRIPTION	PART #
ACCESSORIES	
"Night Shades" cut fairing trim; Dots	2350-0152
"Night Shades" cut fairing trim; Ellipse	2350-0153
Polished stainless steel fairing trim; slotted fat-style	2350-0110
Polished stainless steel fairing trim; solid fat-style	2350-0119
Polished stainless steel fairing trim; solid slim-style	2350-0128

DESCRIPTION	PART #
ACCESSORIES (CONT)	
Polished stainless steel fairing trim; slotted slim-style	2350-0134
Windshield single pouch	3508-0017
Big Zipper quad pouch for Batwing Fairings and windshield	3508-0020
Headlight riser block kit	2001-1502







#### **SPOILER WINDSHIELDS**

• Designed to be looked over, the spoiler windshield diffuses the air stream, effectively slowing the flow without buffeting

COLOR	12,5 CM (5")	16,5 CM (6,5")	23 CM (9")	
FOR MEMPHIS SHADES BATWING FAIRINGS				
Smoke	2350-0167	2350-0135	2350-0170	

- Fit all Memphis Shades Batwing Fairings
- $\bullet$  Made of Lucite  $^{\! @}$  for superior optics and durability

COLOR	12,5 CM (5")	16,5 CM (6,5")	23 CM (9")
FOR MEMPH	IS SHADES BATWING F	AIRINGS (CONT)	
Ghost	2350-0168	2350-0165	2350-0171

All part numbers in **BLUE** are new for 2020.

WINDSHIELDS & FAIRINGS

AUDIO, COMMUNICATION & MOUNTS

SADDLEBAGS & LUGGAGE

**SEATS &** SISSY BARS

**EXHAUST** 

FUEL/AIR SYSTEMS

**ENGINE** 

TRANSMISSION & DRIVELINE

**GASKETS** & SEALS

**ELECTRICAL** 

LIGHTING

HANDLEBARS, CONTROLS & MIRRORS

**CABLES** 

**BRAKES** 

TANKS & **OIL FILTERS** 

DASHES & GAUGES

FRAMES & SUSPENSION

**FENDERS** & LICENSE **PLATE FRAMES** 

FOOTRESTS & **FLOORBOARDS** 

WHEELS & AXLES

AUDIO, COMMUNICATION & MOUNTS

SADDLEBAGS & LUGGAGE

SEATS & SISSY BARS

EXHAUST

FUEL/AIR SYSTEMS

ENGINE

TRANSMISSION & DRIVELINE

GASKETS & SEALS

**ELECTRICAL** 

LIGHTING HANDLEBARS,

CONTROLS & MIRRORS

CABLES

BRAKES

TANKS & OIL FILTERS

DASHES & GAUGES

FRAMES & SUSPENSION

FENDERS & LICENSE PLATE FRAMES

FOOTRESTS & FLOORBOARDS

WHEELS & AXLES

HARDWARE, COVERS & GENERAL



#### MEMPHIS SHADES BULLET FAIRINGS

- Strong, one-piece fairings constructed of high-impact aircraft-grade Lucite<sup>®</sup>
- Bold aerodynamic shape with a hint of outlaw styling designed to streamline today's low-slung cruisers
- Provide full torso coverage to virtually eliminate wind fatigue while allowing an unobstructed view of the countryside; your head is in clean air
- A machined groove outlines the smoke windshield section
- The lower section features an opaque glare-free matte coating on the inside that gives the outside a high-gloss black "factory" finish for a clean two-piece look; looks great as is, or can be easily painted to really achieve the next level of custom
- Custom fit, model-specific mounting kits feature Memphis Shades exclusive Trigger-Lock mounting system – on and off without tools, or wap out with Memphis Fats/Slim windshields, Sportshields or Batwing Fairing



Trigger-Lock Mounts let you remove or change your Bullet Fairing in a moment's time

FITS MODEL	BULLET FAIRING	TRIGGER-LOCK MOUNTING KIT POLISHED	TRIGGER-LOCK MOUNTING KIT BLACK
15-20 Scout/Scout Sixty <sup>1</sup>	2330-0093	2321-0399	2321-0401

 $^{
m 1}$  Requires turn signal relocation kit PART #2321-0374.





- Gauntlet Fairings are unitized quarter fairings with a matte black finish inside
- Class A gloss black finish outside
- Smoked windscreen
- Trigger Lock Mounting system on and off without tools





Trigger-Lock Mounts let you remove or change your Bullet Fairing in a moment's time

ingger Lock Mounting system	on and on without tools	moment 5 time		
FITS MODEL	GAUNTLET FAIRING	TRIGGER LOCK MOUNTING KIT-POLISHED	TRIGGER LOCK MOUNTING KIT-BLACK	
15-20 Scout/Scout Sixty <sup>1</sup>	2330-0161	2321-0391	2321-0393	
18-20 Scout Bobber <sup>2, 3</sup>	2330-0161	2321-0391	2321-0393	

- <sup>1</sup> Requires turn signal relocation kit PART #2321-0374.
- <sup>2</sup> Requires turn signal relocation kit PART #2020-1621.
- <sup>3</sup> Requires headlight extension block PART #2020-1621.

PRICE LIST					
PART #	DESCRIPTION	PART #	DESCRIPTION	PART #	DESCRIPTION
2321-0374	Turn signal relocation kit	2001-1827	Turn signal relocation kit	2020-1621	Headlight extension block



#### ROAD WARRIOR FAIRING

- Stylish coverage with clean lines and smooth curves
- 48,5 cm (19") wide
- Class A gloss black finish outside
- Model-specific mounting kits feature Memphis Shades exclusive Trigger-Lock mounting system and are sold separately

## 2330-0165 2320-0205

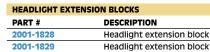
#### **WHAT TO ORDER**

1. Road Warrior Fairing 2. Trigger-lock mounting kit 3. Windshield for Road Warrior 4. Headlight extension block

KITS BLACK	ROAD WARRIOR	'S MODEL
	2330-0165	r 15-20 Scout/Scout Sixty <sup>1</sup>
	2330-0165	r 18-20 Scout Bobber <sup>2</sup>
_		r 18-20 Scout Bobber <sup>2</sup>

<sup>1</sup> Requires headlight extension	block PART #2001-1828.
---	------------------------

<sup>&</sup>lt;sup>2</sup> Requires headlight extension block PART #2001-1829.





#### **CAFE FAIRING**

- One-piece construction machined groove outlines
- · Class A gloss black finish
- Made of aircraft-grade Lucite
- Custom fit, model-specific mounting kits feature Memphis Shades exclusive Trigger Lock Mounting System – on and off without tools
- Requires turn signal relocation kit, PART #2321-0374

FITS MODEL	CAFE FAIRING	TRIGGER LOCK MOUNTING KIT-POLISHED	TRIGGER LOCK MOUNTING KIT-BLACK
15-20 Scout/Scout Sixty	2330-0162	2321-0395	2321-0397



Trigger-Lock Mounts let you remove or change your Bullet Fairing in a moment's time

DESCRIPTION	PART #
Turn signal relocation kit	2321-0374

#### KURYAKYN®

2321-0395

#### **WINDSHIELD TRIM**

- Classes up the top edge of the fairing
- Chrome ABS construction
- Easy to install

PART # DESCRIPTION For 14-18 Chieftain, 19-20 Chieftain Classic and 15-20 Roadmaster models 2350-0276

#### **FRONT FAIRING TURN SIGNAL TRIM**

- Continue the design lines from the OEM chrome fairing panel to the front turn signals
- Quick, simple peel-and-stick installation
- Sold in pairs

**DESCRIPTION** For 14-18 Chieftain, 19-20 Chieftain Classic and 15-20 Roadmaster models

All part numbers in BLUE are new for 2020.

WINDSHIELDS & FAIRINGS

AUDIO, COMMUNICATION & MOUNTS

2001-1829

**SADDLEBAGS** & LUGGAGE

**SEATS &** SISSY BARS

**EXHAUST** 

FUEL/AIR SYSTEMS

**ENGINE** 

TRANSMISSION & DRIVELINE

**GASKETS** & SEALS

**ELECTRICAL** 

LIGHTING

HANDLEBARS, CONTROLS & MIRRORS

**CABLES** 

**BRAKES** 

TANKS & **OIL FILTERS** 

DASHES & GAUGES

FRAMES & SUSPENSION

**FENDERS** & LICENSE **PLATE FRAMES** 

FOOTRESTS & **FLOORBOARDS** 

WHEELS & AXLES

AUDIO, COMMUNICATION & MOUNTS

SADDLEBAGS & LUGGAGE

SEATS & SISSY BARS

EXHAUST

FUEL/AIR SYSTEMS

\_\_\_\_

**ENGINE** 

TRANSMISSION & DRIVELINE

GASKETS & SEALS

ELECTRICAL

LIGHTING

HANDLEBARS, CONTROLS & MIRRORS

CABLES

BRAKES

TANKS & OIL FILTERS

DASHES & GAUGES

FRAMES & SUSPENSION

FENDERS & LICENSE PLATE FRAMES

FOOTRESTS & FLOORBOARDS

> WHEELS & AXLES

HARDWARE, COVERS & GENERAL

#### **KURYAKYN**M





#### ROAD THUNDER® SOUND BAR PLUS BY MTX®

- Peak music power 300 watts
- $\bullet$  Two 51 mm x 76 mm (2" x 3") full-range speakers with dual-voice coil
- Four 25,4 mm (1") silk dome tweeters with N42 grade magnets for higher power handling
- Amplifier 4 x 19WRMS, Max 4 x 23W
- Integrated 3,0 Bluetooth® receiver with automatic pairing via NFC
- Integrated water-resistant 1,0 Amp USB charging port in end cap
- Auxiliary 3,5 mm input in end cap for connecting devices via cable
- Auxiliary 3,5 mm output in end cap for connecting an external amp or additional sound bar

PART #	DESCRIPTION
4405-0537	Satin silver

- Speaker dimensions: 25,5 cm x 76 mm (10,6" L x 2,9") diameter; bracket measures 15 cm L x 76 mm in diameter (6" x 3")
- Universal articulating mounting clamps fit handlebars between 22 mm ( $^{7/8}$ ") and 32 mm ( $^{11}/_4$ "), brackets are patent pending
- Power, ground, ignition wire with connector for easy disconnect
- All-weather construction for use on any vehicle weather-resistant in accordance with IP66 rating
- Built-in self-protection circuit and heat sink
- · Available in satin silver or satin black finish

PART #	DESCRIPTION
4405-0538	Satin black



#### ROAD THUNDER® SOUND BARS BY MTX®

- Packed with power, peak output of 150W
- $\bullet$  Exceptional sound quality; internal amp powers two 51 mm x 76 mm (2" x 3") full-range speakers and four 25,4 mm (1") tweeters
- All-weather construction in accordance with an IP66 rating
- Includes power, ground and ignition wire for easy disconnect
- Includes power, ground and ignition wire for easy disconnect
   Auxiliary input for connecting devices with 3,5 mm audio cable

PART #	DESCRIPTION
4405-0445	Satin silver



- Auxiliary output for connecting external amps or additional sound bar
- Internal Bluetooth® receiver allows wireless connectivity

PART #	DESCRIPTION
4405-0446	Satin black



#### ROAD THUNDER® SPEAKER PODS BY MTX®

- Bring the noise with a peak power rating of 100W
- Low power draw of just 5 amps
- High-impact ABS speaker enclosures measure 76 mm (3") in diameter and are durable and weather proof
- Includes 3,5 mm input and output connectors, power connector and ground connector

PART #	DESCRIPTION
4405-0443	Chrome



- Available with Bluetooth® controller
- Bluetooth® controller features auto-pairing and five front panel touch controls
- Handlebar mount brackets for 22 mm  $(\frac{7}{8}")$  or 25,4 mm  $(\frac{1}{8}")$  diameter handlebars included

PART #	DESCRIPTION
4405-0444	Satin black

#### 

#### **ROAD THUNDER® BLUETOOTH® AUDIO CONTROLLER BY MTX®**

- Turn any smartphone or MP3 player into the ultimate sound system
- Controller wirelessly connects any Bluetooth® enabled device to Road Thunder® speaker pods, Sound of Chrome™ speakers or almost any other self-amplified speaker system

**ELITE BT-04 SERIES BLUETOOTH® HEADSETS** 

• Superior wind and ambient noise canceling at high speeds

• Easy to install clamp-on mounting system includes all necessary hardware

• CSR BlueCore8 module makes it easy to pair with most Bluetooth-enabled audio devices

- Universal controller replaces the head unit and is easy to install
- Compatible with most Bluetooth® devices
- Durable, weather-proof design with included power, ground and output connections
- Includes adjustable handlebar mount brackets for 22 mm (7/8") and 25,4 mm (1") diameter handlebars



PART #	DESCRIPTION
4405-0447	Road Thunder® Bluetooth® audio controller

4403-0128

 Up to four headsets can be paired together, allowing for communication up to 0,8 km (1/2 mile) • Easy-to-operate controls · Universal application fits most full face, flip-up, or shorty style helmets

PART # DESCRIPTION PART # 4403-0128 Flip-up/open style 4403-0129

DESCRIPTION

Universal

0521-1770





#### **DYNAMAT SOUND CONTROL FAIRING KITS**

- High-efficiency sound-dampening material
- Achieve tighter bass and clearer music with your stock stereo
- Stops fairing vibration and directs music out towards the rider
- No measuring, no cutting, easy to install; peel and stick • Custom cut per motorcycle, resulting in no waste and no guesswork

DESCRIPTION

0521-1770 For 19-20 Chieftain Limited/Chieftain Dark Horse



PART # DESCRIPTION

0521-1578 For 14-18 Chieftain and Roadmaster, 17-18 Chieftain Dark Horse

All part numbers in BLUE are new for 2020.

WINDSHIELDS & FAIRINGS

AUDIO, COMMUNICATION & MOUNTS

**SADDLEBAGS** & LUGGAGE

**SEATS &** SISSY BARS

**EXHAUST** 

FUEL/AIR SYSTEMS

**ENGINE** 

TRANSMISSION & DRIVELINE

**GASKETS** & SEALS

**ELECTRICAL** 

LIGHTING

HANDLEBARS, CONTROLS & MIRRORS

**CABLES** 

**BRAKES** 

TANKS & **OIL FILTERS** 

DASHES & GAUGES

FRAMES & SUSPENSION

**FENDERS** & LICENSE **PLATE FRAMES** 

FOOTRESTS & **FLOORBOARDS** 

WHEELS & AXLES

AUDIO, COMMUNICATION & MOUNTS

SADDLEBAGS & LUGGAGE

SEATS & SISSY BARS

EXHAUST

FUEL/AIR SYSTEMS

ENGINE

TRANSMISSION & DRIVELINE

GASKETS & SEALS

ELECTRICAL

LIGHTING

HANDLEBARS, CONTROLS & MIRRORS

CABLES

BRAKES

TANKS & OIL FILTERS

**DASHES** 

& GAUGES
FRAMES &

FENDERS & LICENSE PLATE FRAMES

SUSPENSION

FOOTRESTS & FLOORBOARDS

WHEELS & AXLES

HARDWARE, COVERS & GENERAL













0636-0150


#### KLOCK WERKS DEVICE MOUNTS

- Easy-to-install motorcycle model-specific mounts that incorporate the iOmounts™ system
- Patented ultra-strong 5,4 kg (12 lb) magnetic interface and mount retention lip secures devices in the most severe off-road environments
- Attach razor-thin iOadapt stainless steel adapter to your device and connect to the powerful iOcore magnetic carrier
- No special case needed; device is held in place by the strong iOcore magnet and can be adjusted to preferred angle
- iOskin provides perfect surface to mount iOadapt, and protects device

PART #	COLOR
FOR 15-20 SCOUT/SCOUT SIXTY	
0636-0100	Left hand, chrome
0636-0101	Left hand, black
0636-0098	Right hand, chrome
0636-0099	Right hand, black

- Purchase additional iOadapt discs to use multiple devices on same mount
- Nomad and Nomad XL strap assembles onto any bars 12,7 mm to 76,2 mm (0,5" to 3") in diameter (univeral mount)
- Mount kit includes a Nomad or Nomad XL mount and two iOadapt™ adapters
- Can be remounted onto other vehicles or for other uses NOTE: Not for use with phones that have inductive charging. NOTE: Not for use with Samsung Galaxy S4 phones.

PART #	COLOR	
FOR 14-20 DARK HORSE, CLASSIC, CHIEFTAIN, ROADMASTER W/ STOCK CONTROLS		
0636-0049	Chrome	
0636-0050	Black	
UNIVERSAL MOUNT KITS		
0636-0055	Nomad	
0636-0150	Nomad XL	





#### KURYAKYN®



#### XKURSION® XS GUARDIAN RACK BAG

- Rigid structure holds up to the most demanding use
- Semi-detachable carrying handle in designated pocket, plus side-mounted handles for easy transport off the bike
- Built-in coat flap with plush lined pocket and adjustable G-hook for quick and easy external storage
- Interior zippered mesh pocket to keep main storage compartment organized
- Thermoformed quick-stash zippered side pockets and front pocket with mesh partition to stow and easily access small items
- Integrated media pocket with power cord access to connect devices to power chargers
- Tethered lid offers convenient loading/unloading
- Heavy-duty over-molded and welded D-rings and included strap kit for easy mounting

- Thermoformed construction and components for strength, security and shape retention
- Reflective accents for enhanced visibility
- UV-rated and weather-resistant 1680-denier textile material, with included rain cover
- Glove-friendly, weather-resistant zippers
- Premium lined interior with multiple pockets and compartments
- Heavy-duty ergonomic carrying handle
- Measure 66 cm W x 30,5 cm D x 28 cm H (26" x 12" x 11")
- 48 liter (2940 cubic inch) capacity

PART # DESCRIPTION 3515-0210 XKursion® XS Guardian rack bag



- Wide front hatch for easy access to the main storage
- Formed bottom for secure mounting on a variety of luggage rack styles or passenger seats
- · High-strength hook-and-loop sissy bar strap for easy mounting to passenger backrests or sissy bars
- Media storage for up to 38 cm (15") laptops and 30,5 cm (12") tablets
- Front cell phone or media device pocket with a builtin port to accommodate charging cords
- Built-in external coat flap with adjustable G-hooks for coats, blankets or other items
- External bottle pockets and quick-access stash pockets to keep smaller items organized
- Laser-cut low-profile MOLLE for modular attachment options
- Integrated heavy-duty welded D-rings and included mounting strap kit

- Thermoformed construction and components for strength, security and shape retention
- Reflective accents for enhanced visibility
- UV-rated and weather-resistant 1680 denier textile material, with included rain cover
- Glove-friendly, weather-resistant zippers
- Premium lined interior with multiple pockets and compartments
- Heavy-duty ergonomic carrying handles
- Measures 40,5 cm W x 25,5 cm D x 51 cm H (16" x 10" x 20")
- 52 liter (3200 cubic inch) capacity

PART #	DESCRIPTION
3515-0209	XKursion® XS Odyssey bag

All part numbers in **BLUE** are new for 2020.

WINDSHIELDS & FAIRINGS

AUDIO, COMMUNICATION & MOUNTS

SADDLEBAGS & LUGGAGE

**SEATS &** SISSY BARS

**EXHAUST** 

FUEL/AIR SYSTEMS

**ENGINE** 

TRANSMISSION & DRIVELINE

**GASKETS** & SEALS

**ELECTRICAL** 

LIGHTING

HANDLEBARS, CONTROLS & MIRRORS

**CABLES** 

**BRAKES** 

TANKS & **OIL FILTERS** 

DASHES & GAUGES

FRAMES & SUSPENSION

**FENDERS** & LICENSE **PLATE FRAMES** 

FOOTRESTS & **FLOORBOARDS** 

WHEELS & AXLES

& FAIRINGS

AUDIO, COMMUNICATION & MOUNTS

**SADDLEBAGS** & LUGGAGE

**SEATS &** SISSY BARS

**EXHAUST** 

FUEL/AIR SYSTEMS

**ENGINE** 

TRANSMISSION & DRIVELINE

> **GASKETS** & SEALS

ELECTRICAL

LIGHTING

HANDLEBARS, CONTROLS & MIRRORS

**CABLES** 

**BRAKES** 

**TANKS & OIL FILTERS** 

**DASHES** & GAUGES

FRAMES & SUSPENSION

**FENDERS** & LICENSE **PLATE FRAMES** 

FOOTRESTS & **FLOORBOARDS** 

> WHEELS & AXLES

HARDWARE,

**COVERS &** GENERAL

WINDSHIELDS

KURYAKYNM

**XKURSION® XS STEWARD ROLL BAG**  Convenient dual-side access entry with wide opening for easy loading/unloading

- Built-in coat flap with adjustable G-hook for
- quick and easy external storage Plush lined storage pocket on coat flap for cell
- phones, sunglasses or other items
- Laser-cut low-profile MOLLE modular attachment options
- Integrated heavy-duty welded D-rings, sissy bar and mounting straps to mount to additional bags, luggage racks or passenger seats
- Thermoformed construction and components for strength, security and shape retention
- Reflective accents for enhanced visibility
- UV-rated and weather-resistant 1680 denier textile material, with included rain cover
- Glove-friendly, weather-resistant zippers
- Premium lined interior with multiple pockets and compartments
- · Heavy-duty ergonomic carrying handle
- 51 cm W x 29 cm D x 29 cm H (20" x 11.5" x 11.5")
- 44 liter (2700 cubic inch) capacity



3515-0208 XKursion® XS Steward roll bag





- Do-it-all tail bag that delivers versatility, style and convenience on or off the bike
- Features a contoured bottom for a perfect fit on rear fenders or passenger seats and includes a handy integrated shoulder strap for easy transport when you arrive at your destination
- Integrated fixed shoulder strap stows away discreetly when not in use
- Shoulder strap and wide grab handle offer easy transport off the bike
- Side-mounted, quick-stash pockets for keeping smaller items organized

strength, security and shape retention

 Built-in coat flap with adjustable G-hook for quick and easy external storage Thermoformed construction and components for

- Reflective accents for enhanced visibility
- UV-rated and weather-resistant 1680-denier textile material, with included rain cover
- Glove-friendly, weather-resistant zippers
- Premium lined interior with multiple pockets and compartments
- Heavy-duty ergonomic carrying handle
- Measures 38 cm W x 38 cm D x 24 cm H (15" x 15" x 9,5")
- Capacity of 25 liters (1530 cubic inches)

PART #	DESCRIPTION
3515-0212	XKursion® XB Ambassador tail bag



#### **MOMENTUM DRIFTER BAG**

- UV-rated, weather-resistant
   1200-denier textile construction
- Ideal size and shape for tour trunks with luggage racks, passenger seats, or sissy bars with or without luggage racks
- Quick-mount sissy bar strap design for secure mounting in seconds
- Easily mounts to Kuryakyn Momentum Road Warrior, Vagabond or other luggage (all sold separately)
- Dual side entry doors offer easy access to main storage compartment
- External, adjustable bungee storage system for coats, bedrolls or other items
- Seven external quick-stash pockets, including two bottle pockets
- Integrated MOLLE modular attachment points
- Rigid structure retains its shape whether empty or loaded
- Tethered rain cover with designated storage pocket
- Low-profile carrying handles plus removable shoulder strap for easy portability off the bike
- Includes full mounting strap kit
- Dimensions: 47 cm W x 30,5 cm D x 29 cm T (18,5" x 12" x 11,5")
- 42 liter (2553 cubic inch) capacity

PART # DESCRIPTION
3515-0192 Momentum Drifter bag



PART #	DESCRIPTION
3516-0268	Momentum Pambler roll had

#### **MOMENTUM RAMBLER ROLL BAG**

- UV-rated, weather-resistant 1200-denier textile construction with removable rain cover
- Bottom-mounted tie-down loops for easy mounting on luggage racks or Momentum Drifter, Road Warrior and Vagabond bags, all sold separately
- Convenient side entry doors to easily access items while mounted
- Front stash pocket for easy access to small items
- Quick-mount sissy bar strap design for secure mounting in seconds
- External, adjustable bungee storage system for coat, bedroll or other items
- Integrated MOLLE modular attachment points
- Low-profile carrying handle plus removable shoulder strap for easy portability off the bike
- Rigid structure retains its shape whether loaded or empty
- Multiple D-rings for additional easy and secure mounting options
- Dimensions: 39,5 cm W x 23 cm T x 23,5 cm D (15,5" x 9" x 9,25")
- Measures 21 liters (1290 cubic inches)



#### **MOMENTUM ROAMER TAIL BAG**

- Durable UV-rated, weather-resistant 1200 denier textile material with removable rain cover
- External adjustable bungee storage for coat, bedroll or other items
- Low-profile carrying handle and removable shoulder strap for off-the-bike convenience
- Multiple welded D-rings and included strap kit for secure mounting
- Integrated MOLLE modular attachment points
- $\bullet$  External quick-stash pockets and bottle pockets
- $\bullet$  Includes optional clear protective film for fender/paint protection
- $\bullet$  Dimensions: 44,5 cm W x 38 cm D x 20,5 cm T (17,5" x 15" x 8")
- 30,5 liter (1860 cubic inch) capacity

PART # DESCRIPTION
3502-0315 Momentum Roamer tail bag

All part numbers in BLUE are new for 2020.

WINDSHIELDS & FAIRINGS

AUDIO, COMMUNICATION & MOUNTS

> SADDLEBAGS & LUGGAGE

SEATS & SISSY BARS

EXHAUST

FUEL/AIR SYSTEMS

ENGINE

TRANSMISSION & DRIVELINE

GASKETS & SEALS

ELECTRICAL

LIGHTING

HANDLEBARS, CONTROLS & MIRRORS

**CABLES** 

BRAKES

TANKS & OIL FILTERS

DASHES & GAUGES

FRAMES & SUSPENSION

FENDERS & LICENSE PLATE FRAMES

FOOTRESTS & FLOORBOARDS

WHEELS & AXLES

AUDIO, COMMUNICATION & MOUNTS

**SADDLEBAGS** & LUGGAGE

**SEATS &** SISSY BARS

**EXHAUST** 

FUEL/AIR **SYSTEMS** 

**ENGINE** 

TRANSMISSION & DRIVELINE

**GASKETS** & SEALS

ELECTRICAL

LIGHTING

HANDLEBARS, CONTROLS & MIRRORS

**CABLES** 

**BRAKES** 

TANKS & **OIL FILTERS** 

**DASHES** & GAUGES

FRAMES & SUSPENSION

**FENDERS** & LICENSE **PLATE FRAMES** 

FOOTRESTS & **FLOORBOARDS** 

> WHEELS & AXLES

HARDWARE, **COVERS &** GENERAL

#### KURYAKYNM



PART # DESCRIPTION 3515-0201 Momentum Deadbeat duffle

• Dimensions: 25,5 cm D x 45,5 cm T (10" x 18") (fully expanded)

**GRAND PET PALACE** 

Side zippered quick-stash pockets

• 23 liter (1414 cubic inch) capacity

• Updated styling and amenities: 40% more ventilation and 20% more internal space

- UV-rated weather-resistant 1200-denier textile material with removable rain cover
- New sissy bar strap, multiple D-rings and adjustable straps for easy, secure mounting options
- New easy-clean removable foam cushion provides a comfortable ride
- Pet amenities include internal adjustable leash, two dishes and removable stash pouch
- New side-mount handles and removable carry strap for easy portability
- Redesigned bottle pocket with MOLLE modular attachment points
- Internal frame and rigid bottom provide support
- Top window opens so your pet can pop its head out

- Four mesh windows for viewing and optimal ventilation
- Dimensions: 47 cm W x 33 cm D x 35,5 cm T (18,5" x 13" x 14")
- 44,3 liter internal capacity (2700 cubic inches); 9,1 kg (20 lb) recommended weight capacity

NOTE: For sanitary reasons we will not accept returns on Grand Pet Palace.

PART # DESCRIPTION 3515-0185 **Grand Pet Palace** 

#### KURYAKYN®



#### **MOMENTUM OUTRIDER THROW-OVER SADDLEBAGS**

- UV-rated weather-resistant 1200-denier textile material with removable rain covers
- No saddlebag supports or mounting brackets required
- Fully adjustable mounting belt to fit almost any motorcycle
- Angled design accommodates most stock fender-mounted turn signals
- Mounts on top or under passenger seat with slant forward or backward
- Anti-scratch backs and heat-resistant bottoms
- Include mounting strap kit for extra security



- Forward-facing, quick-stash pockets for smaller items or bottle storage
- 51 mm (2") expansion panel with capacity to fit a half helmet
- Internal, adjustable divider for organization
- Measure 45,5 cm (18") wide x 20,5 cm (8") deep (25,5 cm (10") expanded) x 28 cm (11") tall (each bag)
- 26 liter capacity, 32 liters expanded (1584 cubic inches, 1980 cubic inches expanded)

PART #	DESCRIPTION
3501-1359	Momentum Outrider throw-over saddlebags



#### **BANDITO THROW-OVER SADDLEBAGS**

- Perfect for riders who want a quick, compact and versatile storage option that doesn't require mounting brackets or straps
- Included saddlebag liners keep cargo organized and let you unload everything without having to remove the saddlebag
- Made from durable UV-rated vinyl
- Include two removable saddlebag liners for each bag
- Laced-up adjustable mounting belt allows fitment on virtually any motorcycle
- Slanted design accommodates most stock fender-mounted turn signals
- Mount on top of or under the passenger seat with slant facing forward or backward
- · Adjustable buckles for quick and easy opening/closing



- Non-slip backside protects paint on the fender
- Include mounting strap kit for added security
- Each bag measures 38 cm W x 15 cm D x 23 cm H (15" x 6" x 9")
- 13 liter (810 cubic inch) capacity

PART #	DESCRIPTION		
3501-1422	Bandito throw-over saddlebags		



#### **SADDLEBAG COOLER**

- Keeps your favorite fluids frosty and at the ready
- Holds up to a 12-pack of bottles or 18-pack of cans plus ice, and the sealed interior lining means moisture stays inside the cooler instead of your saddlebag
- Made from durable, 1200-denier polyester with a sealed, TPU-coated nylon liner with high-density insulation
- Sized to fit virtually any OEM saddlebag
- Includes bottle opener
- Wide-zippered opening and side-mounted carrying handles for easy access
- Includes removable/adjustable shoulder strap
- Measures 44,5 cm L x 15 cm W x 23 cm H (17,5" x 6" x 9")

PART # DESCRIPTION 3501-1340 Saddlebag cooler AUDIO, COMMUNICATION & MOUNTS

SADDLEBAGS & LUGGAGE

SEATS & SISSY BARS

**EXHAUST** 

FUEL/AIR SYSTEMS

**ENGINE** 

TRANSMISSION & DRIVELINE

**GASKETS** & SEALS

**ELECTRICAL** 

LIGHTING

HANDLEBARS, CONTROLS & MIRRORS

**CABLES** 

**BRAKES** 

TANKS & **OIL FILTERS** 

DASHES & GAUGES

FRAMES & SUSPENSION

**FENDERS** & LICENSE PLATE FRAMES

OOTRESTS & **FLOORBOARDS** 

WHEELS & AXLES

HARDWARE, **COVERS & GENERAL** 

AUDIO, COMMUNICATION & MOUNTS

**SADDLEBAGS** & LUGGAGE

**JACKET ROLL** 

 Convenient storage option to keep jackets, extra layers, bedrolls or blankets handy and securely stowed away

Adjustable buckle snap straps for convenient mounting

on virtually any handlebar or sissy bar setup Loaded with MOLLE modular attachment points • Folds up for easy storage when not in use

• Perfect storage option for carrying extra layers

x 1") (rolls up to 30,5 cm L x 7,6 cm W (12" x 3"))

Rolltop design with high-strength hook-and-loop

• Safe and secure storage for wallets, sunglasses.

closure for storage versatility and water resistance Fully adjustable, convenient speed-buckle clasps

• Dimensions: 18 cm W x 10 cm D x 23 cm T (7" x 4" x 9")

Measures 42 cm W x 30,5 cm L x 2,54 cm D (16,5" x 12"

or removing layers as temps rise

**BARRIO MULTI-FIT BAG** 

• MOLLE modular attachment points

phones, road sodas, tools and more • Front and side quick-stash pockets

• Made from durable UV-rated, weather-resistant 1200-denier textile

• Durable UV-rated, weather-resistant 1200-denier textile material

**SEATS &** 

SISSY BARS

**EXHAUST** 

FUEL/AIR **SYSTEMS** 

**ENGINE** 

TRANSMISSION & DRIVELINE

> **GASKETS** & SEALS

ELECTRICAL

LIGHTING

HANDLEBARS, CONTROLS & MIRRORS

**CABLES** 

**BRAKES** 

TANKS & **OIL FILTERS** 

DASHES & GAUGES

FRAMES & SUSPENSION

**FENDERS** & LICENSE **PLATE FRAMES** 

FOOTRESTS & **FLOORBOARDS** 

> WHEELS & AXLES

HARDWARE, **COVERS & GENERAL** 

#### KURYAKYNM



PART # DESCRIPTION 3515-0204 Jacket roll



DESCRIPTION PART # 3510-0095 Barrio fork bag



#### **TRAVEL ACCESSORY BAG**

- Whether used as a tool roll or Dopp kit, the travel accessory bag is a convenient option to carry those ride essentials
- Rolls up for easy storage and features MOLLE loops for external integration with other Kuryakyn luggage to free up all-important packing space
- Includes three internal pockets: One low-profile mesh pocket. one clear spill-proof pocket and one general-purpose pocket







- Easily attaches to any Kuryakyn luggage equipped with MOLLE modular attachment points
- Made from weather-resistant and UV-tested 1200-denier textile
- Dimensions: 25,5 cm W x 18 cm H x 10 cm D (10" x 7" x 4")

PART # DESCRIPTION 3515-0213 Travel accessory bag



- · Quick-disconnect hook-and-loop and handles make it easy to carry when you reach your destination
- Includes flip-out removable mirror in separate pocket

#### DESCRIPTION

For 15-20 Roadmaster (except Classic), 14-20 Chieftain (if equipped with a tour trunk)

Keep the smaller items organized and easily accessible

 Mounts securely to Indian trunk lids and contains a variety of pockets for storage

**TRUNK LID ORGANIZER** 

PART # 3501-1342



#### **ROLL TOP BACKPACK**

- Wet-waxed UV-treated cotton canvas construction
- · Leather paneling for style and support
- Burly brand flannel straps
- Interior is fully padded with a partition for a 38 cm (15") laptop
- Auxiliary pass-through port for charging cables or audio cords
- Large front zippered pocket for storing loose items
- Roll top has variable-height snap closure
- Speed buckles, zippers and metal Burlyembossed button snaps and accents
- Anti-flail snap system keeps everything in place at speed



PART # DESCRIPTION
3517-0414 Dark oak waxed cotton backpack

FUEL/AIR

**EXHAUST** 

**SECTION 3** 

WINDSHIELDS & FAIRINGS

AUDIO, COMMUNICATION & MOUNTS

SADDLEBAGS

& LUGGAGE

**SEATS &** 

SISSY BARS

SYSTEMS

**ENGINE** 

TRANSMISSION & DRIVELINE

GASKETS & SEALS

ELECTRICAL

LIGHTING

HANDLEBARS, CONTROLS & MIRRORS

**CABLES** 

BRAKES

TANKS & OIL FILTERS

DASHES & GAUGES

FRAMES & SUSPENSION

FENDERS & LICENSE PLATE FRAMES

FOOTRESTS & FLOORBOARDS

WHEELS & AXLES

HARDWARE, COVERS & GENERAL

## BURLY BRAND MOTORCYCLE RCCESSORIES

#### TAIL/TANK BAG

- Dark oak bag is wet-waxed UV-treated cotton canvas construction
- Mounts to metal gas tanks using high-strength magnets
- Bag also has D-ring anchor points and tail-mounting accessory flange for securing the bag to the rear seat/tail section of the bike
- Map pouch attaches to the tank bag with magnets; pouch can be mounted by itself to a magnetic tank
- Clear map/accessory screen is an innovative stretching material design that will accommodate most smartphones, small tablets and small GPS units
- Two exterior zipper-closure storage pockets
- Large main compartment with elastic interior sides
- Bag has a pass-through port for charging cords, headphone cords, etc.
- Built-in carry handle for easy off-the-bike portability



PART # DESCRIPTION
3502-0260 Tail/tank bag w/ map pocket



#### **TOOL ROLL**

- Wet-waxed UV-treated cotton canvas construction
- Leather securing straps and carry handle offer support and secure mounting points
- Eight-pocket system in three widths to hold multiple tools of various sizes
- Catch-all zippered pocket for smaller items
- Speed buckles and zippers with metal Burlyembossed button snaps and accents



- Anti-flap snap closure system keeps the tools secure
- Adjustable quick-release mounting system works on handlebars, sissy bars or side frame mounting

PART #	DESCRIPTION
3510-0085	Tool roll



#### 18 (7") SOLO LUGGAGE RACKS

- Bigger and beefier luggage rack that still maintains style
- • Outside rails made of heavy 12,7 mm ( $^{1}/_{2}$ ") tubing; inside rails are 9,5 mm ( $^{3}/_{8}$ ") solid steel



- Measures approximately 35,5 cm long (14") x 18 cm wide (7")
- Available in chrome, matte black or gloss black finish

ART #	DESCRIPTION	PART #	DESCRIPTION
OR 15-20 SCOUT/SCOUT SIXTY (CONT)		FOR 15-20 SCOUT/SCOUT SIXTY (CONT)	
510-0321	Matte black	1510-0322	Gloss black

AUDIO, COMMUNICATION & MOUNTS

**SADDLEBAGS** & LUGGAGE

**SEATS &** SISSY BARS

**EXHAUST** 

FUEL/AIR **SYSTEMS** 

**ENGINE** 

TRANSMISSION & DRIVELINE

> **GASKETS** & SEALS

**ELECTRICAL** 

HANDLEBARS, CONTROLS

LIGHTING

& MIRRORS

**CABLES** 

**BRAKES** 

**TANKS &** 

**OIL FILTERS** 

**DASHES** & GAUGES

FRAMES & SUSPENSION

**FENDERS** & LICENSE **PLATE FRAMES** 

FOOTRESTS & **FLOORBOARDS** 

> WHEELS & AXLES

HARDWARE, **COVERS &** GENERAL







#### TRUNK RELOCATION BRACKETS

- Moves trunk back 51 mm (2")
- Chrome-plated
- Easy to install

3550-0295

PART # DESCRIPTION For 15-20 Roadmaster





#### QUICK-DETACH RECEIVER KIT

- Strong steel construction
- Chrome-plated finish
- Quick-detach design allows for easy removal of quick-detach rack (PART #3930-0015, sold separately) when not in use



PART #	DESCRIPTION
3930-0017	For 14-20 Indian Bagger/Touring models



0822-0358

Black

#### PASSENGER ARMRESTS

0822-0358

3501-1125

- Pivot out horizontally to allow access to the passenger seat without inhibiting access to the trunk
- Water-resistant and feature two-inch thick padding
- Adjustable tension knobs and magnets hold arms in place while in use

PART # **DESCRIPTION FOR 15-20 ROADMASTER** 



- Installation uses existing bolt holes, no drilling or cutting required
- Includes cup holder mounting (cup holders sold separately)

PART # **DESCRIPTION** FOR 15-20 ROADMASTER (CONT) 0822-0359 Tan



#### KURYAKYN®

#### SADDLEBAG TOP TRIM

- Four-piece accent set (two pieces per saddlebag)
- Accentuates classic curves on hard saddlebags
- Chrome-plated ABS with easy, peel-and-stick installation

DESCRIPTION PART #

For 14-20 Chieftain, Roadmaster and Springfield models (except Roadmaster Classic, 19-20 Chieftain, Chieftain Dark Horse, Chieftain Limited and 20 Springfield Dark Horse, Roadmaster Dark Horse/Elite)



PART # DESCRIPTION

FOR 15-20 SCOUT/SCOUT SIXTY (EXCEPT SCOUT BOBBER); 73,5 CM L

OVERALL (30 CM L X 32 CM W FRONT) (29 CM L X 17 CM W REAR) (29" L

OVERALL (113/4" L X 121/2" W FRONT) (111/2" L X 63/4" W REAR))

0810-2119 Smooth

O810-2119 Double diamond, black thread

PART # DESCRIPTION

FOR 15-20 SCOUT/SCOUT SIXTY (EXCEPT SCOUT BOBBER); 73,5 CM L

OVERALL (30 CM L X 32 CM W FRONT) (29 CM L X 17 CM W REAR) (29" L

OVERALL (115/4" L X 121/2" W FRONT) (111/2" L X 63/4" W REAR)) (CONT)

0810-2120 Double diamond, silver thread

0810-2121 Classic stitch





#### **CABALLERO SEATS**

- Features solar-reflective leather in the seating area and automotivegrade vinyl on the sides; patented process reduces surface temperature by as much as 14 °C (25 °F) for a cooler seat, higher durability and longer life over conventional leather or vinyl
- Molded polyurethane foam for maximum comfort and styling

0810-19961.2Brown, diamond stitch0810-1997Black, diamond stitch

- 5 mm (3/16") ABS thermoformed seat base for a perfect fit, with a carpeted bottom and rubber bumpers to protect paint
- Includes all mounting hardware

NOTE: Rear seat portion is designed for style; not recommended for long-term passenger riding.

PART # DESCRIPTION
FOR 15-20 SCOUT, SCOUT SIXTY (EXCEPT SCOUT BOBBER); 74,5 CM L

OVERALL (28 CM L X 32 CM W FRONT) (38 CM L X 12,5 CM W REAR) (29<sup>1</sup>/<sub>4</sub>" L OVERALL (11" L X 12<sup>1</sup>/<sub>2</sub>" W FRONT) (15" L X 5" W REAR) (CONT) 0810-1999 Black, classic stitch

<sup>1</sup> Not solar-reflective leather.

 $^{\rm 2}$  Brown seats feature a faux brown leather construction.

All part numbers in **BLUE** are new for 2020.

WINDSHIELDS & FAIRINGS

AUDIO, COMMUNICATION & MOUNTS

SADDLEBAGS & LUGGAGE

SEATS & SISSY BARS

**EXHAUST** 

FUEL/AIR SYSTEMS

**ENGINE** 

TRANSMISSION & DRIVELINE

GASKETS & SEALS

ELECTRICAL

LIGHTING

HANDLEBARS, CONTROLS & MIRRORS

CABLES

BRAKES

TANKS & OIL FILTERS

DASHES & GAUGES

FRAMES & SUSPENSION

FENDERS

& LICENSE PLATE FRAMES

FOOTRESTS & FLOORBOARDS

WHEELS & AXLES

AUDIO, COMMUNICATION & MOUNTS

SADDLEBAGS & LUGGAGE

> SEATS 8 SISSY BARS

> > EXHAUST

FUEL/AIR Systems

ENGINE

TRANSMISSION & DRIVELINE

GASKETS & SEALS PART #

0810-1984<sup>1, 2</sup>

0810-1986<sup>1, 2</sup>

0810-1985

0810-1987

OVERALL X 91/2" L X 13" W)

ELECTRICAL

LIGHTING

HANDLEBARS, CONTROLS & MIRRORS

CABLES

BRAKES

**TANKS &** 

**DASHES** 

OIL FILTERS

& GAUGES
FRAMES &

FENDERS & LICENSE PLATE FRAMES

SUSPENSION

FOOTRESTS & FLOORBOARDS

WHEELS & AXLES

HARDWARE, COVERS & GENERAL



DESCRIPTION

Brown, smooth

Black, smooth

Brown, diamond stitch

Black, diamond stitch

0810-1994 0810-1986

#### **BOBBER-STYLE FRONT AND REAR SOLO SEATS**

- Looks like a vintage spring solo seat, but is rigid-mounted
- Features solar-reflective leather in the seating area and automotivegrade vinyl on the sides; patented process reduces surface temperature by as much as 14 °C (25 °F) for a cooler seat, higher durability and longer life over conventional leather or vinyl

BOBBER FRONT SOLO SEATS 38 CM L OVERALL X 24 CM L X 33 CM W (15" L

- Molded polyurethane foam for maximum comfort and styling
- 5 mm ( $^3/_{16}$ ") ABS thermoformed seat base for a perfect fit, with a carpeted bottom and rubber bumpers to protect paint

FOR 15-20 SCOUT, SCOUT SIXTY (EXCEPT SCOUT BOBBER)

- Front seats can be used with or without a rear solo seat
- Rear solo seats will work with OEM front solo seats, sold separately
- All will work with the OEM driver backrest bar
- Includes all mounting hardware

PART #	DESCRIPTION
REAR SOLO SEATS 30 CM L X 19	CM W (113/4" L x 71/2" W)
0810-1992 <sup>1, 2</sup>	Brown, smooth
0810-1993	Black, smooth
0810-1994 <sup>1, 2</sup>	Brown, diamond stitch
0210-1995	Rlack diamond stitch

- <sup>1</sup> Not solar-reflective leather.
- <sup>2</sup> Brown seats feature a faux brown leather construction.





#### 3/4 SOLO SEATS

- Gives the bike a cafe-racer style look
- Has a 15 cm (6") rise at the back of the seat for added support
- Features solar-reflective leather in the seating area and automotivegrade vinyl on the sides; patented process reduces surface temperature by as much as 14 °C (25 °F) for a cooler seat, higher durability and longer life over conventional leather or vinyl
- Molded polyurethane foam for maximum comfort and styling
- 5 mm ( $^3/_{16}$ ") ABS thermoformed seat base for a perfect fit, with a carpeted bottom and rubber bumpers to protect paint
- Extended-reach seat is approximately 25 mm (1") taller that standard seat height; positions the rider approximately 38 mm (11/2") back from the stock seating position
- 0810-2001
- Mount just like the OEM seat; no additional hardware needed
- Includes all mounting hardware

FOR 15-20 SCOUT, SCOUT SIXTY (EXCEPT SCOUT BUBBER)				
PART #	DESCRIPTION			
<sup>3</sup> / <sub>4</sub> SOLO SEAT 54,5 CM L OVERALL X 25,5 CI (21 <sup>1</sup> / <sub>2</sub> " L OVERALL X 10" L X 12 <sup>1</sup> / <sub>2</sub> " W)	M L X 32 CM W			
0810-1988 <sup>1, 2</sup>	Brown, mild stitch			
0810-1989	Black, mild stitch			
0810-1990 <sup>1, 2</sup>	Brown, diamond stitch			
0810-1991	Black, diamond stitch			

PART #	DESCRIPTION		
EXTENDED REACH 3/4 SOLO SEAT 56 CM (22" L OVERALL X 11" L X 121/4" W)	L OVERALL X 28 CM L X 31 CM W		
0810-2000 <sup>1, 2</sup>	Brown, smooth		
0810-2001	Black, smooth		
0810-2002 <sup>1, 2</sup>	Brown, diamond stitch		
0810-2003	Black, diamond stitch		

- <sup>1</sup> Not solar-reflective leather.
- <sup>2</sup> Brown seats feature a faux brown leather construction.



- Tall lumbar support and wide driver saddle support the back and legs for superior comfort, while the streamlined nose improves the rider's reach to the ground
- Refined split-cushion design maximizes long-range comfort by separating the seating surface from the lumbar support to reduce tailbone and back pressure
- SaddleGel™ in front and rear reduces tailbone pressure and increases circulation and comfort for both driver and passenger

• Ventilated soft leather upholstery provides a luxurious look and ride

- Made with perforated leather inserts and weatherproof, no-maintenance-required SaddleHyde<sup>®</sup>
- Includes a fitted rain cover specially designed to protect seat from water and dirt
- Matching passenger backrest/trunk pad (sold separately) completes the custom look

FOR 14-18 CHIEF CLASSIC, 16-20 CHIEF/CHIEFTAIN DARK HORSE, 14-20 CHIEF VINTAGE/CHIEFTAIN, 18-20 CHIEFTAIN CLASSIC, 17-18 CHIEFTAIN ELITE, 17-20 CHIEFTAIN LIMITED, 15-20 ROADMASTER, 16-20 SPRINGFIELD

PART #	DESCRIPTION	PART #	DESCRIPTION	PART #	DESCRIPTION
HEATED		UNHEATED		BACKREST	
0810-2089	W/o backrest	0810-2088	W/o backrest	0822-0381	Passenger backrest/trunk pad
0810-2091	W/ backrest	0810-2090	W/ backrest		



#### **ROAD SOFA PT SEATS**

- Tall lumbar support and wide driver saddle support the back and legs for superior comfort, while the streamlined nose improves the rider's reach to the ground
- Refined split-cushion design maximizes long-range comfort by separating the seating surface from the lumbar support to reduce tailbone and back pressure
- SaddleGel<sup>™</sup> in front and rear reduces tailbone pressure and increases circulation and comfort for both driver and passenger
- Genuine pillow-top styling provides a luxurious look and ride
- Made with pillow-top inserts inserts and weatherproof, no-maintenance-required SaddleHyde
- Includes a fitted rain cover specially designed to protect seat from water and dirt
- Matching passenger backrest/trunk pad (sold separately) completes the custom look

FOR 14-18 CHIEF CLASSIC, 16-20 CHIEF/CHIEFTAIN DARK HORSE, 14-20 CHIEF VINTAGE/CHIEFTAIN,

18-20 CHIEFTAIN CLASSIC, 17-20 CHIEFTAIN LIMITED, 15-20 KOADMASTER, 16-20 SPRINGFIELD					
PART #	DESCRIPTION	PART #	DESCRIPTION	PART #	DESCRIPTION
HEATED		UNHEATED		BACKREST	
0810-2093	W/o backrest	0810-2092	W/o backrest	0822-0382	Passenger backrest/trunk pad
0810-2095	W/ backrest	0810-2094	W/ backrest	<u></u>	

All part numbers in **BLUE** are new for 2020.

WINDSHIELDS & FAIRINGS

AUDIO, COMMUNICATION & MOUNTS

**SADDLEBAGS** & LUGGAGE

SEATS & SISSY BARS

**EXHAUST** 

FUEL/AIR SYSTEMS

**ENGINE** 

TRANSMISSION & DRIVELINE

**GASKETS** & SEALS

**ELECTRICAL** 

LIGHTING

HANDLEBARS, CONTROLS & MIRRORS

**CABLES** 

**BRAKES** 

TANKS & **OIL FILTERS** 

DASHES & GAUGES

FRAMES & SUSPENSION

**FENDERS** & LICENSE **PLATE FRAMES** 

FOOTRESTS & **FLOORBOARDS** 

WHEELS & AXLES

AUDIO, COMMUNICATION & MOUNTS

SADDLEBAGS & LUGGAGE

SEATS 8 SISSY BARS

EXHAUST

FUEL/AIR SYSTEMS

\_\_\_\_

SYSTEMS

**ENGINE** 

TRANSMISSION & DRIVELINE

> GASKETS & SEALS

0810-2141

ELECTRICAL

LIGHTING

HANDLEBARS, CONTROLS & MIRRORS

CABLES

BRAKES

TANKS & OIL FILTERS

& GAUGES

DASHES

FRAMES & SUSPENSION

**FENDERS** 

& LICENSE PLATE FRAMES

FOOTRESTS & FLOORBOARDS

WHEELS & AXLES

HARDWARE, COVERS & GENERAL



STEP-UP SEATS • High lumbar keeps the

Rear LS

- Saddlemen has collaborated with top freestyle performers to create the new T-sport-inspired stepup lattice stitch (LS) or tuck-n'-roll (TR) seats
- LS seats infuse old-school lattice stitch retro styling with a modern twist

**GRIPPER STEP-UP SEATS** 

- TR seats feature true tuck-n'-roll styling
- PART # DESCRIPTION FOR 18-20 SCOUT BOBBER BLACK 0810-2135 Full LS 0810-2138 Front IS 0810-2140 Rear LS 0810-2137 BROWN Full LS 0810-2136 0810-2139 Front LS
- High lumbar keeps the rider locked into the seat
- Features Saddlemen's Ultra-Foam, which is formulated to provide a perfect balance of rigidity and user compliance with integrated GelCore™ technology
- Black or brown whisper-grain SaddleHyde<sup>™</sup> covers
- Installs easily with all necessary mounting hardware and instructions included

PART #	DESCRIPTION
FOR 14-20 CHIEF/CHIEFTAIN/ROADMASTER/E	DARK HORSE/SPRINGFIELD
BLACK	
0810-2157	Full LS
0810-2160	Front LS
0810-2162	Rear LS
0810-2159	TR
BROWN	
0810-2158	Full LS
0810-2161	Front LS
0810-2163	Rear LS

0810-2161



- Gripper lumbar will stick you to the seat
- All mounting hardware and instructions are included for easy installation

0810-2154

Available with a black SaddleHyde<sup>™</sup> cover with black stitching

PART #	DESCRIPTION
0810-2156	For 14-20 Chief/Chieftain/Roadmaster/Dark Horse/Springfield

## resistant, self-skinning process that seals the foam from water and enhances the seat's durability as well as comfort PART # DESCRIPTION 0810-2142 For 18-20 Scout Bobber

• The Ultra-Foam's unique molding process creates an element-

 Blend rider and passenger comfort with the ergonomics required to keep the rider locked in place and in control of the bike
 Combines a GelCore™ interior with Ultra-Foam to create

a perfect balance of rigidity and user compliance



RENEGADE LS SOLO SEATS AND PILLION PADS

 Built to streamline and complement the motorcycle while maintaining a comfortable ride

• Includes exclusive GelCore™ technology for additional comfort

PART # DESCRIPTION

FOR 18-20 INDIAN SCOUT BOBBER

BLACK

0810-2132 Renegade LS solo seat

0807-0213 Pillion pad

BROWN

0810-2133 Renegade LS solo seat

0807-0214 Pillion pad

• Popular lattice stitch (LS) retro styling

• Optional driver's backrest available for some models

PART # DESCRIPTION

FOR 14-20 CHIEF/CHIEFTAIN/ROADMASTER/DARK HORSE/SPRINGFIELD

BLACK
0810-2154 Renegade LS solo seat
0822-0399 Optional driver's backrest

BROWN
0810-2155 Renegade LS solo seat
0822-0400 Optional driver's backrest

0822-0399





#### **RENEGADE SOLO SEATS AND PILLION PADS**

- Low, wide and comfortable with carefully designed contours and frame-hugging profile
- Combines a GelCore<sup>™</sup> interior and ProFoam channel design for unparalleled comfort and modern styling
- Seats and matching pillion pads available in studded or plain styles

PART #	DESCRIPTION
FOR 18-20 SCOUT BOBBER	
STUDDED	
0810-2130	Renegade Solo seat
0807-0211	Pillion pad
PLAIN	
0810-2131	Renegade Solo seat
0807-0212	Pillion pad

Available in black SaddleHyde<sup>™</sup> with black stitching

- Optional driver's backrest available for some seats
- All necessary mounting hardware and instructions included

,	
PART #	DESCRIPTION
FOR 14-20 CHIEF/CHIEFTAIN/ROADI	MASTER/DARK HORSE/SPRINGFIELD
STUDDED	
0810-2150	Renegade Solo seat
0822-0399	Optional driver's backrest
PLAIN	
0810-2151	Renegade Solo seat
0822-0399	Optional driver's backrest





#### **KNUCKLE RENEGADE SOLO SEATS**

- Instantly transform your bike with this audacious new custom seat
- Deep, aggressive ribs are carefully stitched into the black SaddleHyde™ cover
- Hand-crafted SaddleGel<sup>™</sup> provides comfort that is not usually present in a low-profile seat

PART #	DESCRIPTION
FOR 18-20 SCOUT BOBBER	
0810-2129	Knuckle Renegade solo seat
0807-0210	Pillion pad

- Plated hardware ensures a perfect fit and simple installation
- Optional driver's backrest available for PART #0810-2153

PART #	DESCRIPTION
FOR 14-20 CHIEF/CHIEFTAIN/ROADMASTER/DARK HORSE/SPRINGFIE	
0810-2153	Knuckle Renegade solo seat
0822-0399	Optional driver's backrest



#### **DOMINATOR SOLO SEAT**

- $\bullet$  Combines SaddleGel  $^{\text{\tiny{IM}}}$  interior, progressive-density foam and a Gel Channel™-design cover to provide riders with unparalleled comfort, control and modern style
- Seats using Saddlemen's Gel Channel (GC) technology have a center channel that relieves seating pressure on the perineal area, increasing blood flow, thus keeping the rider comfortable in the saddle for longer time
- In addition to pressure relief, the GC-style center of the seat provides an airflow passage
- The rugged carbon fiber weave and smooth vinvl cover holds up to hard use and still retains its good looks

PART #	DESCRIPTION
FOR 14-20 CHIEF/CHIEFTAIN/ROADMASTER/DARK	HORSE/SPRINGFIELD
0810-2152	Dominator solo seat

- Using a very large gel pad for additional foam support and vibration damping, this GC-style seat offers the comfort levels normally found in larger touring seats
- Marine-grade fiberglass pans and chrome brackets make sure the seat is durable for decades of riding
- Easy to install; some seats and pillion pads include additional mounting hardware as needed
- The matching optional driver's backrest installs in seconds without using tools and can be adjusted both horizontally and vertically to the rider's back and is removable for a sleek appearance

PART #	DESCRIPTION
FOR 14-20 CHIEF/CHIEFTAIN/ROADMASTER/ DARK HORSE/SPRINGFIELD (CONT)	
0822-0399	Optional driver's backrest

All part numbers in BLUE are new for 2020.

0810-2152

WINDSHIELDS & FAIRINGS

AUDIO, COMMUNICATION & MOUNTS

**SADDLEBAGS** & LUGGAGE

SEATS & SISSY Bars

**EXHAUST** 

FUEL/AIR SYSTEMS

**ENGINE** 

TRANSMISSION & DRIVELINE

**GASKETS** & SEALS

**ELECTRICAL** 

LIGHTING

HANDLEBARS, CONTROLS & MIRRORS

**CABLES** 

**BRAKES** 

TANKS & **OIL FILTERS** 

DASHES & GAUGES

FRAMES & SUSPENSION

0822-0399

**FENDERS** & LICENSE **PLATE FRAMES** 

FOOTRESTS & **FLOORBOARDS** 

WHEELS & AXLES

AUDIO, COMMUNICATION & MOUNTS

**SADDLEBAGS** & LUGGAGE

**SEATS 8** SISSY BARS

**EXHAUST** 

FUEL/AIR SYSTEMS

**ENGINE** 

0822-0315

TRANSMISSION & DRIVELINE

GASKET & SEA

ELECTRICA

LIGHTING

HANDLEBARS, CONTROLS & MIRRORS

**CABLES** 

**BRAKES** 

**TANKS & OIL FILTERS** 

**DASHES** 

& GAUGES

FRAMES &

& LICENSE

SUSPENSION **FENDERS** 

**PLATE FRAMES** FOOTRESTS & **FLOORBOARDS** 

WHEELS & AXLES

HARDWARE, **COVERS &** GENERAL PART #





**HEATED ONE-PIECE TOURING SEATS** 

- Seat features high/low dual-heating controls for driver and passenger
- Controls are hidden beneath the diamond-stitched black seat cover
- Driver and passenger seating areas both measure approximately 38 cm (15") W
- Seat also puts driver 19 mm ( $^3/_4$ ") lower and 22 mm ( $^7/_8$ ") further

back than the stock seating position for improved connort		
PART # DESCRIPTION		
FOR 16-20 ROADMASTER		
0810-1983 Diamond-stitched w/ conchos; black		
0810-2144 Diamond-stitched w/ white thread; black		
0822-0314	Passenger backrest pad; diamond-stitched; black	

Passenger armrest pads; black

- Fully adjustable driver's backrest pad is included; pad can be easily removed and folds for convenient storage
- Optional passenger wrap-around armrests and backrest pad provide added comfort options on long rides
- Seat base is marine-grade fiberglass construction with proprietary comfort foam padding

PART #	DESCRIPTION	
FOR 16-20 ROADMASTER (CONT)		
0822-0394	Passenger backrest pad; diamond-stitched w/ white thread; black	
0822-0396	Passenger armrest side panels w/ white thread; black	



- Driver and passenger seats use controlled-density foam for ample support and all-day riding comfort
- Premium-quality expanded vinyl cover
- Studded style features a studded skirt with conchos and braid that extends below the edge of the seat
- Vintage style has no conchos or studs for a clean look
- Driver seat available with or without built-in backrest
- Passenger seats available with or without receiver for optional backrest, sold separately

FOR 14-20 CHIEF/CHIEFTAIN/CHIEFTAIN VINTAGE, 16-20 CHIEF DARK HORSE		
PART #	DESCRIPTION	
SOLO TOURING SEATS		
0810-1632	Studded w/ backrest; 42 cm (16,5") W	
0810-1631	Studded; 42 cm (16,5") W	
0810-1633	Vintage; 42 cm (16,5") W	
PASSENGER SEATS		
0810-1636	Studded w/ backrest; 33 cm (13") W	

PART #	DESCRIPTION
PASSENGER SEATS (CONT)	
0810-1635	Studded; 33 cm (13") W
0810-1638	Vintage; 33 cm (13") W
PASSENGER BACKRESTS	
0822-0221	Studded
0822-0218	Vintage



#### SHOPE SIGNATURE SERIES TRIPPER SEATS

- Designed exclusively by John Shope of Dirty Bird Concepts®
- Features double-stitched, high-quality expanded vinyl
- Perforated design with diamond-stitched center panel FRONT WIDTH

FOR 14-20 CHIEF/CHIEFTAIN 0810-2018 Diamond; 28 cm (11") W front, 15 cm (6") W rear FOR 15-20 SCOUT/SCOUT SIXTY Diamond; 21,5 cm (8,5") W front, 12,5 cm (5") W rear 0810-2016

FRONT WIDTH

All part numbers in BLUE are new for 2020.

PART #





0810-2066

0810-2015 & LUGGAGE **EXHAUST** 

WINDSHIELDS & FAIRINGS

AUDIO, COMMUNICATION & MOUNTS

**SADDLEBAGS** 

SEATS & SISSY BARS

**SEL/AIR SYSTEMS** 

**ENGINE** 

**CABLES** 

**BRAKES** 

TANKS & **OIL FILTERS** 

DASHES

& GAUGES

FRAMES & SUSPENSION

**FENDERS** & LICENSE **PLATE FRAMES** 

FOOTRESTS & **FLOORBOARDS** 

WHEELS

& AXLES

HARDWARE, **COVERS &** GENERAL

TRANSMISSION

#### **SHOPE SIGNATURE SERIES CAFE SEATS**

- Designed exclusively by John Shope of Dirty Bird Concepts®
- Features double-stitched, high-quality expanded vinyl

DESCRIPTION PART # FOR 14-20 CHIEF/CHIEFTAIN 0810-2017 Diamond; 29 cm (11,5") W • Perforated design in choice of Tuck and Roll-stitched center panel or diamond-stitched center panel

DESCRIPTION PART # FOR 15-20 SCOUT/SCOUT SIXTY Tuck and roll; 23 cm (9") W 0810-2015

& DRIVELINE **GASKETS** 0810-2067 & SEALS **ELECTRICAL** LIGHTING HANDLEBARS, CONTROLS & MIRRORS

**JARED MEES SIGNATURE SEATS** 

- Low-profile seat with raised tail section for lumbar support
- High-quality, expanded black vinyl cover
- Marine-grade fiberglass baseplate
- Places rider slightly lower and further back from stock position PART # DESCRIPTION

Part "	DECCKII IIO
FOR 15-20 SCOUT/SCOUT SIXTY	
0810-2066	Solo seat
	'

- Carbon fiber Tuck and Roll inlay with gunmetal stitching on edges and Mees embroidered logo
- Seat measures 25,5 cm (10") W; Fastback seat has 12,5 cm (5") W passenger area

	PART #	DESCRIPTION
	FOR 15-20 SCOUT/SCOUT SIXTY (CONT)	
	0810-2067	Fasthack seat





#### RUNAROUND™ SOLO SEATS

- Provides quality comfort and distinctive styling
- Features a precisely molded proprietary foam that contours to the shapes and angles needed for optimal cruising comfort
- Engineered low, seat measures 24 cm (9,5") W

PART #	DESCRIPTION
FOR 15-20 SCOUT/SCOUT SIXTY	
0810-1839	Black

- Constructed of marine-grade fiberglass for a secure install and long-term durability
- Available in brown or black vinvl

NOTE: Not intended for use with a passenger seat.

PART #	DESCRIPTION
FOR 15-20 SCOUT/SCOUT SIXTY (CONT)	
0810-1840	Brown

All part numbers in **BLUE** are new for 2020.

35

AUDIO, COMMUNICATION & MOUNTS

**SADDLEBAGS** & LUGGAGE

**SEATS 8** SISSY BARS

**EXHAUST** 

FUEL/AIR **SYSTEMS** 

**ENGINE** 

**VINTAGE SOLO SEATS** WITH DRIVER BACKREST

- Provides quality comfort and design
- Features a precisely molded proprietary foam that contours to the shapes and angles needed for optimal cruising comfort
- 33 cm (13") W solo seat provides ample room for comfort without compromising the look of the bike
- Constructed of marine-grade fiberglass for a secure install and long-term durability
- Features a fully adjustable driver backrest and a clean vintage look Available in black vinyl, with or without

FOR 15-20 SCOUT/SCOUT SIXTY

0810-1830

0810-1829

leather inserts and nickel-plated studs DESCRIPTION

Black: studded w/ leather inserts

Black; vintage w/ leather inserts

Mustang	
0810-1830	0810-1829

PART # DESCRIPTION FOR 15-20 SCOUT/SCOUT SIXTY (CONT) 0810-1828 Black: studded

0810-1833

TRANSMISSION & DRIVELINE 0810-1836 **GASKE** & SEA ELECTRICAL

LIGHTING

HANDLEBARS,

CONTROLS & MIRRORS

**CABLES** 

**BRAKES** 

TANKS & **OIL FILTERS** 

> DASHES & GAUGES

**VINTAGE SOLO SEATS** 

- Provides quality comfort and vintage design
- Features a precisely molded proprietary foam that contours to the shapes and angles needed for optimal cruising comfort
- 33 cm (13") W driver and 21,5 cm (8,5") W passenger solo seat provides ample room for comfort without compromising the look of the bike

0810-1846

• Constructed of marine-grade fiberglass for a secure install and long-term durability

0810-1835

 Available in brown or black vinyl, with or without leather inserts and nickel-plated studs

FOR 15-20 SCOUT/SCOUT SIXTY		
PART #	DESCRIPTION	
STUDDED		
0810-1836	Driver, black	
0810-1846	Passenger, black	
0810-1842	Passenger, brown	
STUDDED W/ LEATHER INSERTS		
0810-1838	Driver, black	
0810-1848	Passenger, black	
0810-1844	Passenger, brown	
VINTAGE		
0810-1835	Driver, black	

PART #	DESCRIPTION
VINTAGE (CONT)	
0810-1831	Driver, brown
0810-1845	Passenger, black
0810-1841	Passenger, brown
VINTAGE W/ LEATHER INSERTS	
0810-1837	Driver, black
0810-1833	Driver, brown
0810-1847	Passenger, black
0810-1843	Passenger, brown

0810-1843

FRAMES & SUSPENSION

**FENDERS** & LICENSE **PLATE FRAMES** 

FOOTRESTS & **FLOORBOARDS** 

> WHEELS & AXLES

HARDWARE, **COVERS &** GENERAL

#### STANDARD TOURING SOLO SEATS

- Front width of 33 cm (13") is 51 mm (2") wider than stock with a contoured bucket that offers lower back support
- Increases rider comfort and positioning while enhancing bobber styling with its custom looks
- Keeps the rider at a similar reach to the controls and eliminates sliding back in the saddle Smooth and textured seat available in black vinyl or
- distressed brown with textured black vinyl · Large, diamond-stitched center panel with reinforced
- double stitching on the side panels

PART # DESCRIPTION FOR 18-20 SCOUT BOBBER 0810-2127 Black vinyl



• Proprietary polyurethane-based foam compound

• Lightweight and durable marine-grade fiberglass seat pan

PART # DESCRIPTION FOR 18-20 SCOUT BOBBER (CONT)

Distressed brown w/ textured black vinyl

All part numbers in BLUE are new for 2020.

0810-2128



**2-UP SEATS** 

- disrupt the lines of the motorcycle
- Ergonomic shape keeps the rider seated firmly and comfortably
- Marine-grade fiberglass baseplate
- Controlled-density polyurethane foam
- RSD metal logo

PART # DESCRIPTION

FOR 15-20 SCOUT/SCOUT SIXTY 0802-0882 Boss

- Boss seat features triple-stitched, hand-sewn lines and a raised, perforated diamond pattern and black distressed vinyl material
- Enzo seat is a rich brown with a high level of detail
- Bolt-on installation

PART #	DESCRIPTION
FOR 15-20 SCOUT/SCOUT SIXTY (CONT)	
0802-0883	Enzo

# 0802-0880



#### **SOLO SEATS**

- Seats are designed to fit seamlessly with the stock rear fender
- Extra padding for maximum comfort during the ride
- Ergonomic shape keeps the rider seated firmly and comfortably
- Marine-grade fiberglass baseplate
- Controlled-density polyurethane foam
- RSD metal logo
- Boss seat features triple-stitched, hand-sewn lines and a raised, perforated diamond pattern and black distressed vinyl material

DESCRIPTION FOR 15-20 SCOUT/SCOUT SIXTY 0802-0880 Boss

• Enzo seat is a rich brown with a high level of detail

Bolt-on installation

PART # DESCRIPTION FOR 15-20 SCOUT/SCOUT SIXTY (CONT) 0802-0881 Enzo







- Reduce the heat from under your seat by 10 degrees
- Keeps your seat cooler by deflecting heat from the rear rocker cover
- Easy installation, precut material and only takes about 10 minutes

PART # DESCRIPTION

0502-0550 For 15-20 Roadmaster, 16-20 Springfield, 14-20 Chieftain/Classic/Vintage/Dark Horse





#### **SEAT PAN KITS**

- Great seat pan options for the Indian Scout
- Outrider seat pan kit comes with a smaller, sportier, black leather seat Kits include everything needed to convert
- Klassic comes with a more traditional, larger, brown seat

PART #	DESCRIPTION
FOR 15-20 SCOUT/SCOUT SIXTY	
0810-1871	Klassic

- Metal pan and all brackets are black powdercoated

PART #	DESCRIPTION
FOR 15-20 SCOUT/SCOUT SIXTY (CONT)	
0810-1872	Outrider

All part numbers in **BLUE** are new for 2020.

WINDSHIELDS & FAIRINGS

AUDIO, Communication & Mounts

**SADDLEBAGS** & LUGGAGE

SEATS & SISSY BARS

**EXHAUST** 

FUEL/AIR SYSTEMS

**ENGINE** 

TRANSMISSION & DRIVELINE

**GASKETS** & SEALS

**ELECTRICAL** 

LIGHTING

HANDLEBARS, CONTROLS & MIRRORS

**CABLES** 

**BRAKES** 

TANKS & **OIL FILTERS** 

DASHES & GAUGES

FRAMES & SUSPENSION

**FENDERS** & LICENSE **PLATE FRAMES** 

FOOTRESTS & **FLOORBOARDS** 

WHEELS & AXLES

AUDIO, COMMUNICATION & MOUNTS

**SADDLEBAGS** & LUGGAGE

SEATS 8 SISSY BARS

**EXHAUST** 

FUEL/AIR SYSTEMS

**ENGINE** 

TRANSMISSION

& DRIVELINE

**GASKETS** & SEALS

**ELECTRICAL** 

LIGHTING

HANDLEBARS, CONTROLS

**CABLES** 

& MIRRORS

**BRAKES** 

**OIL FILTERS** 

**TANKS &** 

**DASHES** 

& GAUGES

FRAMES & SUSPENSION

**FENDERS** & LICENSE **PLATE FRAMES** 

FOOTRESTS & **FLOORBOARDS** 

WHEELS & AXLES

HARDWARE, **COVERS &** GENERAL 0822-0133 0822-0154

EZ GLIDE™ BACKRESTS

- Features solar-reflective leather in the seating area and automotivegrade vinyl on the sides; patented process reduces surface temperature by as much as 14 °C (25 °F) for a cooler seat, higher
- · Driver and passenger backrest capabilities
- Fit in seats' internal EZ Glide system that features no metal-to-metal contact with the backrest detent bars; bars are securely suspended in place using synthetic composites that virtually eliminate corrosion and wear

durability and longer life over conventional leather or vinyl

PART #	DESCRIPTION
0822-0133	EZ Glide II™ small, smooth backrest (w/o pouch, w/o rain cover) (23 cm W x 12,5 cm H) (9" W x 5" H)
0822-0154	EZ Glide II™ large, smooth backrest (w/ pouch, w/o rain cover) (25,5 cm W x 19 cm H) (10" W x 71/2" H)

- Features a detent bar with multiple detents on lower portion for adjustability up and down within the seat
- Chrome-plated hardware that allows up to 51 mm (2") of forward-rearward adjustment

PART #	DESCRIPTION
0822-0204 <sup>1, 2</sup>	EZ Glide I™ large pillow-style backrest (w/ pouch on back) (25,5 cm W x 19 cm H) (10" x 71/2")

- <sup>1</sup> Not solar-reflective leather.
- $^{2}$  Has an additional 25 mm (1") of lighter-density foam for added comfort.





#### **BACKREST PADS**

- ernal base plate is 14-gauge stee

Select styles feature solar-reflective leatner in the contact area and
automotive-grade vinyl on the sides; patented process reduces
surface temperature by as much as 14 °C (25 °F) for a cooler seat,
higher durability and longer life over conventional leather or vinyl
a Internal base plate is 44 gauge steel

PART # DESCRIPTION	
FOR 15-20 SCOUT/SCOUT SIXTY 23 C	M W X 14,5 CM H (9" W X 53/4" H)
<b>0822-0316</b> <sup>1, 2</sup>	Brown, smooth
0822-0318 <sup>1, 2</sup>	Brown, diamond stitch
0822-0317	Black smooth

- Bolts directly to OEM accessory backrest bar #s 2880231-156, 2880871-156 and 2880985-156
- Includes all mounting hardware

PART #	DESCRIPTION
FOR 15-20 SCOUT/SCOUT SIXTY 23 (9" W X 5 <sup>3</sup> / <sub>4</sub> " H) (CONT)	CM W X 14,5 CM H
0822-0319	Black, diamond stitch

- <sup>1</sup> Not solar-reflective leather.
- <sup>2</sup> Feature a faux brown leather construction.



- Foam is contoured to follow natural curvature of the back
- Available in Vintage or Studded styles
- Measures 30,5 cm W x 23 cm H (12" x 9")
- Sold each

PART #	DESCRIPTION	
FOR 14-20 CHIEF/CHIEFTAIN/VINTAGE, 16-20 CHIEF DARK HORSE		
0822-0219	Studded	
0822-0220	Vintage	
FOR 16-20 SCOUT SIXTY, 15-20 SCOUT		
0822-0255	Vintage	



- Provides quality comfort and vintage design
- Mounts directly to stock bar
- Measures 19 cm W x 23 cm H (7,5" x 9")
- Available in black vinyl, with or without nickel-plated studs

PART #	DESCRIPTION
FOR 15-20 SCOUT/SCOUT SIXTY	
0822-0256	Black; studded
0822-0255	Black; vintage

0822-0255



SISSY BAR SIDE PLATES

- Made of 10-gauge steel
- Fits with 17,5 cm to 19,5 cm sissy bars (6,88" to 7,625")

NOTE: Sissy bar must be purchased separately.

PART #	DESCRIPTION	PART #	DESCRIPTION
FOR 15-20 SCOUT/SCOUT SIXTY		FOR 15-20 SCOUT/SCOUT SIXTY (CONT)	
1504-0060	Chrome	1504-0061	Black
			_

# **BACKREST MOUNT KIT**

backrest, PART #0822-0257 (sold separately)

PART #

• Mount kit for Kuryakyn multipurpose driver and passenger

DESCRIPTION 0822-0346

For 14-19 Indian models (except Roadmaster and Scout models)



#### **SADDLE SHIELDS**

- Beat the heat produced by the potent Thunder Stroke<sup>™</sup> 111 powerplant
- Redirects heat from motor and headpipes away from rider to increase comfort
- A classic high-temp reflective smoke finish provides a refined, aesthetically pleasing appearance
- Made from durable polycarbonate
- Bolts directly to the rear tank mount using existing hardware
- · Sold in pairs

PART #	DESCRIPTION
0504-0284	For 14-20 Indian models (except Scout models)



#### **FENDER BIBS**

- Add style to your ride
- Made with waterproof black synthetic leather that will look good for years to come
- Felt-backed to protect bike's paint
- Use stock mounts and snugly fits to edge of fender without any gaps DESCRIPTION PART #

	FOR 14-20 CHIEF/CHIEFTAIN/VINTAGE, 16-20 CHIEF DARK HO	RSE
	1405-0197	Studded
	1405-0198	Vintage

All part numbers in **BLUE** are new for 2020.

**SECTION 4** 

WINDSHIELDS & FAIRINGS

AUDIO, COMMUNICATION & MOUNTS

**SADDLEBAGS** & LUGGAGE

SEATS & SISSY BARS

**EXHAUST** 

FUEL/AIR **SYSTEMS** 

**ENGINE** 

TRANSMISSION & DRIVELINE

**GASKETS** & SEALS

**ELECTRICAL** 

LIGHTING

HANDLEBARS, CONTROLS & MIRRORS

**CABLES** 

**BRAKES** 

TANKS & **OIL FILTERS** 

**DASHES** & GAUGES

RAMES & SUSPENSION

**FENDERS** & LICENSE **PLATE FRAMES** 

FOOTRESTS & **FLOORBOARDS** 

WHEELS & AXLES

AUDIO, COMMUNICATION & MOUNTS

SADDLEBAGS & LUGGAGE

SEATS & SISSY BARS

**EXHAUST** 

FUEL/AIK SYSTEMS

**ENGINE** 

TRANSMISSION & DRIVELINE

> GASKETS & SEALS

> > PART #

1811-3434

**FOR 14-20 CHIEFTAIN** 

ELECTRICAL

LIGHTING

HANDLEBARS, CONTROLS & MIRRORS

CABLES

BRAKES

TANKS & OIL FILTERS

DASHES & GAUGES

FRAMES & SUSPENSION

FENDERS & LICENSE PLATE FRAMES

FOOTRESTS & FLOORBOARDS

WHEELS & AXLES

WITH SHORT MEGAPHONE MUFFLER

1810-2352

1810-2353

HARDWARE, COVERS & GENERAL



FOR 14-20 CHIEFTAIN (CONT)

1811-3435

DESCRIPTION

Chrome w/ polished end caps

DESCRIPTION

Black ceramic

Chrome



DESCRIPTION

Black w/ black end caps

All part numbers in **BLUE** are new for 2020.

PART #

1810-2354

1810-2355

WITH LONG MEGAPHONE MUFFLER

DESCRIPTION

Black ceramic

Chrome

DISCLAIMER: | SEE PAGE 4 FOR IMPORTANT INFORMATION REGARDING CERTAIN WARRANTY

AND EMISSION CONTROL REGULATORY COMPLIANCE INFORMATION.



102 MM (4") **PERFORMANCE SLIP-ON MUFFLERS** 

• Chromed 102 mm (4") slip-on mufflers mount to stock headpipes and fit under hard bags

- Gives your bike a unique style, performance and sound
- Come with a 102 mm (4") slash-cut polished end cap
- Constructed from 16-gauge stainless steel with a chrome finish • Optional 102 mm (4") end
- caps available separately
- Necessary hardware included
- Sold in pairs

- Joid iii paii 3			
PART #	FITS MODEL	PART #	DESCRIPTION
SLIP-ON MUFFLERS		<b>OPTIONAL QUICK-CHA</b>	NGE END CAPS
1811-2689	For 14-20 Chieftain w/ hard bags, 14-20 Roadmaster	1861-0999	Black, fluted +1
1811-2690	For 14-20 Chief Vintage, 14-20 Chief Classic, 14-20	1861-1000	Black, fluted +2
	Chieftain w/o bags or w/ soft bags, 14-20 Darkhorse	1861-1001	Black, slash +1



- styles; high-mount style comes with or without catalytic converter
- Includes mounting hardware; uses stock headpipes

PART #	DESCRIPTION	PART #	DESCRIPTION
FOR 19-20 FTR1200		FOR 19-20 FTR1200 (CONT)	
1811-3800	Low-mount w/o catalytic converter	1811-3801	High-mount w/o catalytic converter

DISCLAIMER: | SEE PAGE 4 FOR IMPORTANT INFORMATION REGARDING CERTAIN WARRANTY AND EMISSION CONTROL REGULATORY COMPLIANCE INFORMATION.

All part numbers in **BLUE** are new for 2020.

& FAIRINGS

WINDSHIELDS

AUDIO, COMMUNICATION & MOUNTS

**SADDLEBAGS** & LUGGAGE

**SEATS &** SISSY BARS

**EXHAUST** 

FUEL/AIR SYSTEMS

**ENGINE** 

TRANSMISSION & DRIVELINE

**GASKETS** & SEALS

**ELECTRICAL** 

LIGHTING

HANDLEBARS, CONTROLS & MIRRORS

**CABLES** 

**BRAKES** 

TANKS & **OIL FILTERS** 

DASHES & GAUGES

FRAMES & SUSPENSION

**FENDERS** & LICENSE **PLATE FRAMES** 

FOOTRESTS & **FLOORBOARDS** 

WHEELS & AXLES

AUDIO, COMMUNICATION & MOUNTS

SADDLEBAGS & LUGGAGE

SEATS &

**EXHAUST** 

FUEL/AIR SYSTEMS

ENGINE

TRANSMISSION & DRIVELINE

> GASKETS & SEALS

ELECTRICAL

LIGHTING

HANDLEBARS, CONTROLS & MIRRORS

CABLES

BRAKES

TANKS & OIL FILTERS

DASHES & GAUGES 1811-3397

1811-3398

FRAMES & SUSPENSION

FENDERS & LICENSE PLATE FRAMES

FOOTRESTS & FLOORBOARDS

WHEELS & AXLES

HARDWARE, COVERS & GENERAL







76,2 mm (3") black with slash-cut end cap (removable baffles)

76,2 mm (3") chrome with slash-cut end cap

FOR 15-20 SCOUT/SCOUT SIXTY, 18-20 SCOUT BOBBER

## 57,2 MM (2<sup>1</sup>/<sub>4</sub>") CHROME MUFFLERS WITH FISHTAIL END CAPS

57,2 mm (21/4") chrome fishtail (non-removable baffles)

 16-gauge steel construction with chrome finish and fishtail tips

FOR 15-20 SCOUT/SCOUT SIXTY, 18-20 SCOUT BOBBER (CONT)

- Includes mounting hardware
- Baffles are not removable
- Sold in pairs

PART #	DESCRIPTION
1811-2907	For 15-20 Scout/Scout Sixty/Scout Bobber

DISCLAIMER: SEE PAGE 4 FOR IMPORTANT INFORMATION REGARDING CERTAIN WARRANTY AND EMISSION CONTROL REGULATORY COMPLIANCE INFORMATION.






#### **GRAND NATIONAL 2-INTO-2 HIGH-MOUNT EXHAUST SYSTEM**

- A true race-replica system featuring the same 89 mm (3,5") diameter muffler body and end cap design as the FTR750 flat track race bikes
- Stainless steel perforated core baffles wrapped in fiberglass for a stealthy exhaust note; baffles are non-removable
- High-flow catalytic converters (non EC)
- Multi-layer heat shields including a 6 mm ceramic thermal barrier to guard riders from exhaust heat

PART #	DESCRIPTION
1810-2681	For 19-20 FTR1200



**GRAND NATIONAL SLIP-ON MUFFLERS** 

- Race-inspired design with Grand National muffler end cap design
- Stainless steel muffler body with exposed TIG welds for that factory race look
- Stainless steel perforated core baffle wrapped in fiberglass for a stealthy, deep exhaust note
- Carbon fiber heat shield (covers outlet from the factory CAT box)

ECE APPROVED	
PART #	DESCRIPTION
1801-1433	For 19-20 FTR1200

• ECE-approved muffler is EU Compliant per 11033 G ECE-Type Approval for non-original motorcycle noise abatement device

RACE UNLY		
PART #	DESCRIPTION	
1811-3798	For 19-20 FTR1200	

DISCLAIMER: | SEE PAGE XXX FOR IMPORTANT INFORMATION REGARDING CERTAIN WARRANTY AND EMISSION CONTROL REGULATORY COMPLIANCE INFORMATION.

All part numbers in **BLUE** are new for 2020.

**BRAKES** 

NSMISSION

**ELECTRICAL** 

LIGHTING

HANDLEBARS,

CONTROLS

& MIRRORS

**CABLES** 

TANKS & **OIL FILTERS** 

**DASHES** & GAUGES

FRAMES &

SUSPENSION

**FENDERS** & LICENSE PLATE FRAMES

**FOOTRESTS & FLOORBOARDS** 

WHEELS & AXLES

AUDIO, COMMUNICATION & MOUNTS

**SADDLEBAGS** & LUGGAGE

**SEATS &** SISSY BARS

**EXHAUST** 

FUEL/AIR SYSTEMS

**ENGINE** 

TRANSMISSION & DRIVELINE

> **GASKETS** & SEALS

ELECTRICAL

LIGHTING

HANDLEBARS, CONTROLS & MIRRORS

**CABLES** 

**BRAKES** 

**TANKS & OIL FILTERS** 

**DASHES** & GAUGES

FRAMES & SUSPENSION

**FENDERS** & LICENSE **PLATE FRAMES** 

FOOTRESTS & **FLOORBOARDS** 

> WHEELS & AXLES

HARDWARE, **COVERS &** GENERAL





#### 2-INTO-1 HOT ROD EXHAUST SYSTEM

- Made from high-quality seamless, mandrel-bent stainless steel
- Dyno developed and tested

SLIP-ON MUFFLERS

 Dyno developed and tested Made from high-quality steel pipe

Tapered tip

Provide improved performance and sound

throughout the entire powerband

- Offers a sleek look, aggressive sound and all-around performance throughout the entire powerband
- Features full heat-shield coverage and built-in O<sub>2</sub> bungs

PART #	DESCRIPTION	
FOR 15-20	SCOUT/SCOUT SIXTY, 18-20 SCOUT BOBBER	
1810-2282	Black	



NOTE: Bikes equipped with passenger footpegs will require rear footpeg relocation kit, PART #1620-1644.

PART #	DESCRIPTION
FOR 15-20 SCOUT/SCOUT SIXTY,	18-20 SCOUT BOBBER (CONT)
1620-1644	Footpeg relocation kit for PART #1810-2282



PART # DESCRIPTION FOR 15-20 SCOUT/SCOUT SIXTY, 18-20 SCOUT BOBBER (CONT 1811-2902 Chrome

 Sold in pairs PART # DESCRIPTION FOR 15-20 SCOUT/SCOUT SIXTY, 18-20 SCOUT BOBBER 1811-2901 Black

• Available in high-quality chrome or black ceramic coated finish



#### KHROME WERKS 10 CM (4") HP-PLUS® PERFORMANCE MUFFLERS

- Cat-back mufflers provide a deep, mellow exhaust tone
- Horsepower and torque gains over stock mufflers are achieved in part by an internal expansion chamber in the baffle core
- The steel baffle core is machine wrapped, first with a stainless steel wool, then with a high-temperature fiberglass blanket for acoustic longevity assurance
- · Muffler shell is finished in highly polished, duplex nickel chrome
- Designed to enhance top-end power while retaining good low-end torque

PART #	DESCRIPTION
1811-3332	For 14-20 Chief Classic, Chief Vintage
1811-3333	For 14-20 Chieftain, Roadmaster

- The one-piece, 16-gauge steel tubing muffler shell is finished in highly polished, duplex nickel chrome
- Mufflers feature black billet tips; mufflers for hard bag Chieftain models feature saddlebag protectors (shown)
- Install using factory mounting hardware, clamps and heat shields
- Sold in pairs

PART #	DESCRIPTION
1811-3334	For 15-20 Scout/Scout Sixty/Scout Bobber

DISCLAIMER: | SEE PAGE 4 FOR IMPORTANT INFORMATION REGARDING CERTAIN WARRANTY AND EMISSION CONTROL REGULATORY COMPLIANCE INFORMATION.



#### **HI-OUTPUT GRENADES** 2-INTO-2 EXHAUST SYSTEM

- Features an innovative three-step muffler shape with CNC-machined billet end caps
- Discreet crossover section maintains the aggressive 2-into-2 look
- Aggressive, pulse-quickening exhaust note
- Available in matte black

PART #	DESCRIPTION
1800-1917	For 15-20 Scout/Scout Sixty, 18-20 Scout Bobber



#### TWIN SLASH 10 CM (4") ROUND SLIP-ON MUFFLERS

- Give your bike a clean, classic look and an aggressive exhaust note
- Feature 45° slash-cut ends
- Brilliant chrome finish
- Sold in pairs

PART #	DESCRIPTION	
1801-0857	For 15-16 Scout/Scout Sixty	



#### TWIN SLASH 76 MM (3") SLIP-ON MUFFLERS

- Designed with the signature Vance & Hines twin slash end treatment rotated out 45°
- Bring out the roar of the Scout's aggressive double overhead cam engine
- Include full coverage heat shields
- Quick and cost-effective upgrade for the Scout
- Available in chrome or black

PART #	DESCRIPTION
FOR 15-20 SCOUT/SCOUT SIXTY	7, 18-20 SCOUT BOBBER
1801-1230	Chrome
1801-1231	Black

• Optional baffles sold separately

1861-0570

- Include mounting hardware and installation instructions
- Sold in pairs

PART #	DESCRIPTION
OPTIONAL BAFFLES	
1861-0570	Competition baffle (ea.)
1861-0571	2 <sup>1</sup> / <sub>2</sub> " quiet baffle (ea.)

1861-0571

DISCLAIMER: | SEE PAGE XXX FOR IMPORTANT INFORMATION REGARDING CERTAIN WARRANTY AND EMISSION CONTROL REGULATORY COMPLIANCE INFORMATION.

All part numbers in **BLUE** are new for 2020.

WINDSHIELDS & FAIRINGS

AUDIO, COMMUNICATION & MOUNTS

**SADDLEBAGS** & LUGGAGE

**SEATS &** SISSY BARS

**EXHAUST** 

FUEL/AIR **SYSTEMS** 

**ENGINE** 

TRANSMISSION & DRIVELINE

**GASKETS** & SEALS

**ELECTRICAL** 

LIGHTING

HANDLEBARS, CONTROLS & MIRRORS

**CABLES** 

**BRAKES** 

TANKS & **OIL FILTERS** 

**DASHES** & GAUGES

FRAMES & SUSPENSION

**FENDERS** & LICENSE **PLATE FRAMES** 

FOOTRESTS & **FLOORBOARDS** 

WHEELS & AXLES

**SECTION 4** 

WINDSHIELDS & FAIRINGS

AUDIO, COMMUNICATION & MOUNTS

SADDLEBAGS & LUGGA

**SEATS &** SISSY BARS

**EXHAUST** 

FUEL/AIR **SYSTEMS** 

**ENGINE** 

TRANSMISSION & DRIVELINE

**GASKETS** 

**& SEALS** 

**ELECTRICAL** 

LIGHTING

HANDLEBARS, CONTROLS & MIRRORS

**CABLES** 

**BRAKES** 

TANKS & **OIL FILTERS** 

> **DASHES** & GAUGES

FRAMES & SUSPENSION

**FENDERS** & LICENSE **PLATE FRAMES** 

**FOOTRESTS & FLOORBOARDS** 

> WHEELS & AXLES

HARDWARE, COVERS & GENERAL



#### **TRACK SLIP-ON MUFFLERS**

- Deep sound with race inspired looks
- Matching billet aluminum end caps

10 CM (4") SLIP-ON MUFFLERS

• Proprietary Cobra pillow insulation

• 10 cm (4") billet aluminum scalloped tip

• 64 mm (2,5") perforated core, with 51 mm (2") steps

• 10 cm (4") muffler body

Sold in pairs

Easy installation

PARI#	DESCRIPTION
FOR 15-20 SCOUT/SCOUT SIXTY, 18-20 SCOUT BOBBER	
1811-3438	Chrome
1811-3439	Black

- Optional quiet baffle sold separately
- All required hardware included
- Sold in pairs

DECCRIPTION

PART # DESCRIPTION FOR 15-20 SCOUT/SCOUT SIXTY, 18-20 SCOUT BOBBER (CONT)

Opt. quiet baffle (ea.) 1861-1242

1861-1242



PART # DESCRIPTION 1811-2851 For 15-16 Chief/Chieftain/Roadmaster



#### SUPERTRAPP **SLIP-ON MUFFLERS**

- Serious bolt-on performance
- Aggressive sound
- Huge increase in flow over the stock units
- Tunable 76 mm (3") internal disc-based mufflers, with completely rebuildable cores
- Chrome-plated 89 mm (3,5") muffler bodies

- Supplied with chrome-plated removable tapered end caps, discs, closed end caps and all mounting hardware
- Sold in pairs

PART # DESCRIPTION 1801-0991 For 15-20 Scout/Scout Sixty/Scout Bobber

## 



**POWER COMMANDER V** 

- Fuel control for each individual cylinder in a smaller enclosure
- "Warm-up" fuel adjustment (unit reads engine temp and allows fuel/timing adjustments based on the reading)
- Includes ignition adjustment feature; allows full ignition timing control of each cylinder
- Easy to install
- USB powered from computer; 9 volt adapter is no longer needed
- Two-position map-switching function built in
- Can add any Single Pole Single Throw (SPST) switch and toggle between two different fuel maps
- Gear/speed input allows for map adjustment based on gear
- Analog input allows user to install any 0-5 volt sensor
- Build an adjustment table based on analog input such as boost or temperature

cylinder to be mapped individually and for each gear with the gear position input connected

• Enhanced "accel pump" utility

• Includes ignition adjustment

PART #	DESCRIPTION
1020-2960	For 15-19 Scout



**POWER VISION 3** 

- Flash performance tunes via OEM diagnostic connector, no need to remove and send out ECU
- Display vehicle data channels in real-time
- Weather-resistant for use in all conditions
- High-contrast display, viewable in direct sunlight
- Fueling revised for maximum power and torque
- Spark timing optimized for 91-93 octane fuel
- Rev limit raised
- Speed limit raised

PART #	DESCRIPTION
1020-3036	For 14-20 INDIAN 111" MODELS

PART # DESCRIPTION 1020-3185 For FTR1200 19

#### **POD-300 DIGITAL DISPLAY**

- Real-time fuel adjustment
- Display channels real-time: rpm, TP, map position (when using map switch), duty cycle, fuel exchange, ignition change and wideband air/fuel ratio (with WB2 or auto-tune connected)
- · Weather-resistant for use in all conditions
- Log channels saved to internal memory and can be viewed/ analyzed with Dynojet's powercore software
- · High-contrast display, viewable in sunlight
- Includes CAN cable for attachment to Power Commander V, Auto Tune and Wide Band Power Commander

NOTE: Not for use with Power Commander III USB.

PART #	DESCRIPTION
1020-2371	POD-300 digital display

DISCLAIMER: SEE PAGE XXX FOR IMPORTANT INFORMATION REGARDING CERTAIN WARRANTY

THROTTLE POSITIO LAMBDA

AND EMISSION CONTROL REGULATORY COMPLIANCE INFORMATION.

All part numbers in **BLUE** are new for 2020.

WINDSHIELDS & FAIRINGS

AUDIO, COMMUNICATION & MOUNTS

**SADDLEBAGS** & LUGGAGE

SEATS & SISSY BARS

**EXHAUST** 

FUEL/AIR SYSTEMS

**ENGINE** 

TRANSMISSION & DRIVELINE

**GASKETS** & SEALS

ELECTRICAL

LIGHTING

HANDLEBARS, CONTROLS & MIRRORS

**CABLES** 

**BRAKES** 

**TANKS & OIL FILTERS** 

**DASHES** & GAUGES

FRAMES & SUSPENSION

**FENDERS** & LICENSE **PLATE FRAMES** 

FOOTRESTS & **FLOORBOARDS** 

WHEELS & AXLES

& FAIRINGS

AUDIO, COMMUNICATION & MOUNTS

**SADDLEBAGS** & LUGGAGE

**SEATS &** SISSY BARS

**EXHAUST** 

FUEL/AIR **SYSTEMS** 

**ENGINE** 

TRANSMISSION & DRIVELINE

> **GASKETS** & SEALS

**ELECTRICAL** 

LIGHTING

HANDLEBARS, CONTROLS & MIRRORS

**CABLES** 

**BRAKES** 

**TANKS & OIL FILTERS** 

> **DASHES** & GAUGES

FRAMES & SUSPENSION

**FENDERS** & LICENSE **PLATE FRAMES** 

FOOTRESTS & **FLOORBOARDS** 

> WHEELS & AXLES

HARDWARE, COVERS & GENERAL

WINDSHIELDS



POWERED BY

#### Fi2000 POWRPRO BLACK

- Requires no dyno tuning plug it in and ride
- PowrPro Black analyzes, tunes and adjusts your air/ fuel ratio for peak performance instantaneously
- Tunes acceleration fuel delivery in every gear for peak performance
- Works with stock or modified engines, air cleaners and exhaust systems

PART # DESCRIPTION 1020-2653 For 14-16 Chief

- Can fine-tune the non-acceleration air/ fuel curves using the Bluetooth® app
- Can tune engine fuel delivery in specific ranges, check rpm, read fuel injector pulse width and duty cycle, and add or remove fuel in low- or mid-range rpm

PART # DESCRIPTION For 15-17 Scout/Sixty 1020-2654





- Throttle position sensor-based system simplifies the process of fuel-injection tuning
- Enables you to fine-tune the fuel mixture throughout the entire rpm range with the touch of a button
- Increases power and improves throttle response
- Very user friendly; plugs into the existing harness on the bike
- No computer or software is required; simply punch in the values provided on the V&H website
- Values provided are for use with Vance & Hines exhaust systems
- Fuelpak will also work with other exhaust systems (contact V&H tech support for tuning information)
- Includes all necessary mounting hardware NOTE: Requires the use of a high-performance air filter.

PART # DESCRIPTION 1020-2694 For 15-19 Scout

DISCLAIMER: | SEE PAGE 4 FOR IMPORTANT INFORMATION REGARDING CERTAIN WARRANTY AND EMISSION CONTROL REGULATORY COMPLIANCE INFORMATION.







**AIR CLEANER KITS** WITH COVERS

• Engineered to boost performance

• High-flow air filter provides twice the surface area of the stock filter for up to 37% more airflow and a five horsepower gain

- Design maintains leg clearance
- Billet aluminum construction with a high-quality, washable and re-usable cotton gauze air filter element

DESCRIPTION

FOR 14-20 CHIEF CLASSIC, CHIEF VINTAGE, CHIEFTAIN AND ROADMASTER MODELS

1010-2400 W/ Nostalgic Script cover Covers are made from billet aluminum and show-chrome plated

• Optional S&S® Pre-filter available separately

DESCRIPTION

FOR 14-20 CHIEF CLASSIC, CHIEF VINTAGE, CHIEFTAIN AND ROADMASTER MODELS (CONT)

1010-2402 W/ S&S Logo cover





1014-0219



**AIR CLEANER KIT AND OPTIONAL COVERS** 

• Engineered to boost performance

- High-flow air filter provides twice the surface area of the stock filter for up to 37% more airflow and a five horsepower gain
- Design maintains leg clearance
- Billet aluminum construction with a high-quality, washable and reusable cotton gauze air filter element

DESCRIPTION PART #

AIR CLEANER W/O COVER

For 14-20 Chief, Chief Classic, Chief Vintage, Roadmaster 1010-2409

- Covers not included, optional air cleaner covers sold separately; must order an air cleaner kit and cover for a complete assembly • Covers are made from billet aluminum and show-chrome plated
- Optional S&S pre-filter available separately

PART #	DESCRIPTION	
<b>OPTIONAL CHR</b>	OME COVERS	
1014-0219	S&S Nostalgic Script air cleaner cover	
1014-0220	S&S logo air cleaner cover	



#### STEALTH TWO AIR CLEANER KIT

- One-piece, black molded filter body with blue element
- Element constructed of pleated cotton

ranti #	DESCRIPTION	
1010-2401	For 15-20 Scout, Scout Sixty, Scout Bobbe	



#### **AIR FILTER PRE-FILTER**

- Water resistant and traps large dirt particles
- For use with S&S air cleaners

PART #	DESCRIPTION	
1011-3491	S&S pre-filter	

DISCLAIMER: | SEE PAGE 4 FOR IMPORTANT INFORMATION REGARDING CERTAIN WARRANTY AND EMISSION CONTROL REGULATORY COMPLIANCE INFORMATION.

All part numbers in BLUE are new for 2020.

WINDSHIELDS & FAIRINGS

AUDIO, COMMUNICATION & MOUNTS

**SADDLEBAGS** & LUGGAGE

**SEATS &** SISSY BARS

**EXHAUST** 

FUEL/AIR **SYSTEMS** 

**ENGINE** 

TRANSMISSION & DRIVELINE

**GASKETS** & SEALS

**ELECTRICAL** 

LIGHTING

HANDLEBARS, CONTROLS & MIRRORS

**CABLES** 

**BRAKES** 

TANKS & **OIL FILTERS** 

DASHES & GAUGES

FRAMES & SUSPENSION

**FENDERS** & LICENSE **PLATE FRAMES** 

FOOTRESTS & **FLOORBOARDS** 

WHEELS & AXLES

AUDIO, COMMUNICATION & MOUNTS

**SADDLEBAGS** & LUGGAGE

**SEATS &** SISSY BARS

**EXHAUST** 

**FUEL/AIR** 

**SYSTEMS** 

**ENGINE** 

TRANSMISSION & DRIVELINE

> **GASKETS** & SEALS

ELECTRICAL

LIGHTING

HANDLEBARS, CONTROLS

& MIRRORS

**CABLES** 

**BRAKES** 

**TANKS & OIL FILTERS** 

> **DASHES** & GAUGES

FRAMES & SUSPENSION

**FENDERS** 

& LICENSE

**PLATE FRAMES** 

FOOTRESTS &

**FLOORBOARDS** 

PART #



PART #



- CNC-machined aluminum backing plate
- Internal rubber breather tubes to eliminate oil leakage
- Internal power cone design for smooth, laminar airflow
- Innovative conical design for improved knee clearance

FOR 14-20 CHIEFTAIN 1010-1977 Contrast Cut™

1010-1977

DESCRIPTION

 Contrast Cut<sup>™</sup> finish starts with a polished air cleaner that has been black anodized, then recut to open the design

1010-1978

• All mounting hardware and gaskets included

PART # DESCRIPTION FOR 14-20 CHIEFTAIN (CONT) 1010-1978 Chrome







#### VINTAGE AIR CLEANERS

- Designed for a timeless look
- Promenently placed headbolt

**FOR 14-20 CHIEFTAIN** 

• Available in chrome, Contrast Cut and Black Ops finishes



PART #

DESCRIPTION



1010-2240



1010-2241





FOR 14-20 CHIEFTAIN (CONT)

### 

#### **VANTAGE AIR CLEANERS**

- Designed by John Shope of Dirty Bird Concepts
- Forward-facing and rear openings allow additional airflow, while stainless steel mesh inserts add aggressive styling and block debris
- Modular outer cover design allows custom finish applications with minimal prep work

DESCRIPTION FOR ALL 14-20 INDIAN MODELS (EXCEPT CHALLENGER, SCOUT AND FTR MODELS) 1010-2492 Chrome and black

- Available in chrome or gloss black finish, both with contrasting satin black inserts
- Includes high-performance K&N synthetic filter element that's washable and reusable

1010-2493

DESCRIPTION FOR ALL 14-20 INDIAN MODELS (EXCEPT CHALLENGER, SCOUT AND FTR MODELS) (CONT) 1010-2493 Gloss black

HARDWARE, COVERS & GENERAL

WHEELS

& AXLES

DISCLAIMER: | SEE PAGE 4 FOR IMPORTANT INFORMATION REGARDING CERTAIN WARRANTY AND EMISSION CONTROL REGULATORY COMPLIANCE INFORMATION.

AUDIO, COMMUNICATION & MOUNTS

**SADDLEBAGS** & LUGGAGE

**SEATS &** SISSY BARS

**EXHAUST** 



#### **POWERFLOW AIR CLEANER**

- Improves airflow and efficiency of engine
- Increases horsepower and torque with no additional remapping
- High-quality rubber construction, six layers of cotton gauze and epoxy-coated wire mesh
- Durable, washable and reusable



PART #	DESCRIPTION
1010-1967	For 15-20 Scout/Scout Sixty/Scout Bobber







**ENGINE** 

TRANSMISSION & DRIVELINE

**GASKETS** & SEALS

**ELECTRICAL** 

LIGHTING

HANDLEBARS, CONTROLS

& MIRRORS

**CABLES** 

**BRAKES** 

TANKS & **OIL FILTERS** 

DASHES & GAUGES

FRAMES & SUSPENSION

**FENDERS** & LICENSE **PLATE FRAMES** 

FOOTRESTS & **FLOORBOARDS** 

WHEELS & AXLES

HARDWARE, **COVERS &** GENERAL




1011-3818



required for increased performance

	DECODIDETOR
<ul> <li>Washable an</li> </ul>	d reusable, pre-oiled and ready to ride

PART #	DESCRIPTION
1011-4362	For 19-20 FTR 1200



- Designed to provide increased performance
- Pleated media provides a large filtration area offering long service intervals
- Multi-layers of woven cotton gauze media offers excellent filtration
- Fits directly into OEM airbox with application specific Sealing Bead to ensure a precise fit

PART #	DESCRIPTION
1011-3818	For 14-20 Chief/Chieftain/Roadmaster/Springfield
1011-3730	For 15-20 Scout/Scout Sixty/Scout Robber



1011-3523



#### **OEM-STYLE REPLACEMENT AIR FILTER ELEMENTS**

- High-quality paper filter medium
- Meets or exceeds OEM specifications
- For use with OEM stock air filter housings

APPLICATION CHART			
PART #	DESCRIPTION	PART #	DESCRIPTION
1011-3523	For 14-20 Chief Classic/Vintage/Chieftain	1011-3523	For 15-20 Chieftain/Roadmaster
1011-3523	For 15-20 Chief Classic/Vintage	1011-3522	For 15-20 Scout, 16-20 Scout Sixty/Scout Bobber

DISCLAIMER: | SEE PAGE 4 FOR IMPORTANT INFORMATION REGARDING CERTAIN WARRANTY AND EMISSION CONTROL REGULATORY COMPLIANCE INFORMATION.

#### ///////ANDREWS **HIGH-PERFORMANCE CAMS**

• Engine performance upgrade

PART #

 TS550 cam features higher valve lift and more duration for increased power in the 2000-6000 rpm range

• TS570 cam features slightly more valve lift and duration than the TS550 cam for increased power in the 2200-6500 rpm range

PART #

• All Andrews cams use Landis CNC cam grinders and computer-designed labels

DESCRIPTION





DESCRIPTION

**SADDLEBAGS** & LUGGAGE

AUDIO, COMMUNICATION

& MOUNTS

**SEATS &** SISSY BARS

**EXHAUST** 

FOR 13-20 INDIAN THUNDERSTROKE 111" MOTORS 0925-1272

FOR 13-20 INDIAN THUNDERSTROKE 111" MOTORS (CONT) TS550 grind 0925-1273 TS570 grind DURATION @ .050" **DURATION @ 0.020" VALVE LIFT** LIFT TDC 249° 14 mm (0,550") 3,5 mm (0,136")

GRIND OPEN CLOSE TS550 Intake 30° 218° 8° Exhaust 33° 222 253 14 mm (0,550") 3 mm (0,116") TS570 14,5 mm (0,570") 12° 36° 228 259 4 mm (0.159") Intake 489 232 14.5 mm (0.570") 3 mm (0 116") Exhaust Δ° 263

FUEL/AIR SYSTEMS

**ENGINE** 

TRANSMISSION & DRIVELINE

> **GASKETS** & SEALS

**ELECTRICAL** 

LIGHTING

HANDLEBARS, CONTROLS & MIRRORS

avoids swell and clutch drag Ideal for general purpose street/sport/touring bikes • Kit includes complete engine set of friction plates only Not for use with full synthetic oil DESCRIPT PART #

Highly compressed construction

impregnated with aluminum particles

to increase wear life and heat resistance

**CK STANDARD SERIES** 

Cork-based clutch material

**CLUTCH KIT** 

1131-3336

1131-3336

DESCRIPTION	PART #	DESCRIPTION
For 15-18 Scout	1131-3336	For 18 Scout Bobber
For 16-18 Scout Sixty		-




1902-1383

# OUTRIDER RAD GUARD

- Guards the radiator against road debris
- Easy-to-install laser cut, honeycomb aluminum mesh screen
- Includes installation instructions and mounting adhesive PART # DESCRIPTION 1904-0092 For 15-20 Scout models

1902-1383 **Before** 







**BRAKES** 

**CABLES** 

TANKS & **OIL FILTERS**   Minimizes engine heat by covering the water inlet · Easy to install using factory bolts

Cast from quality aluminum

PART # DESCRIPTION PART # DESCRIPTION FOR 15-20 SCOUT MODELS FOR 15-20 SCOUT MODELS (CONT) 1902-1384 Chrome 1902-1383 Satin black

& GAUGES

#### **DASHES** KURYAKYN®

#### **CHROME TAPPET BLOCK ACCENT**

Finish off the OEM chrome look with this tappet block accent

FOR 14-20 INDIAN MODELS (ALL EXCEPT SCOUT, CHALLENGER AND FTR)

FRAMES & • Creates a unique transition from the SUSPENSION cylinder head to the motor block

Simple installation

PART #

0940-1710

0940-1711

PART # DESCRIPTION For 14-20 Indian models (except Challenger, Scout and FTR) 0940-1359

0940-1710

**FENDERS** & LICENSE **PLATE FRAMES** 

**FOOTRESTS &** 

**FLOORBOARDS** 

#### AZTEC CAM COVER ACCENTS

 Direct replacement for the stock cam cover emblem with classy styling designed to complement the entire line of Aztec accessories for Indian

 Made from die-cast aluminum. with easy installation utilizing high-strength and high-temp VHB™ tape

Available in chrome or satin black





DESCRIPTION

Chrome

Satin black

WHEELS & AXLES

HARDWARE, **COVERS & GENERAL** 

DISCLAIMER: SEE PAGE 4 FOR IMPORTANT INFORMATION REGARDING CERTAIN WARRANTY

AND EMISSION CONTROL REGULATORY COMPLIANCE INFORMATION.

AUDIO, COMMUNICATION & MOUNTS

**SADDLEBAGS** & LUGGAGE

**SEATS &** 

**EXHAUST** 

FUEL/AIR SYSTEMS

**ENGINE** 

TRANSMISSION

DRIVELINE

**GASKETS** & SEALS

LIGHTING

HANDLEBARS, CONTROLS & MIRRORS

SISSY BARS

# KURYAKYN®

TRANSMISSION CENTER COVER

- Precisely sculpted and contoured to completely transform the dull, wrinkle black area of the transmission case behind the cylinders
- Made from premium chrome-plated, die-cast aluminum
- Installs in minutes using high-temp and high-strength VHB™ adhesive



#### **INNER PRIMARY COVER**

- Die-cast aluminum construction with a chrome finish
- Quick installation using high-strength 3M<sup>®</sup> VHB<sup>™</sup> adhesive

PART #	DESCRIPTION
1120-0363	For 14-20 Indian models (except Challenger,
	Scout/Scout Sixty/Scout Bobber and FTR)



DESCRIPTION

For 14-20 Indian models (except Challenger,

PART #	DESCRIPTION
1120-0402	VHB™ service kit for inner primary cover







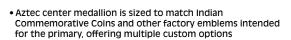


**AZTEC PRIMARY COVERS** 



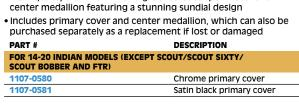
PART #

1105-0211



Available in chrome or satin black finish		
PART #	DESCRIPTION	
FOR 14-20 INDIAN MODELS (EXC SCOUT BOBBER AND FTR) (CONT		
1107-0582	Replacement chrome medallion	
1107-0583	Replacement satin black medallion	





• Two-piece direct replacement for the stock cover made from quality aluminum with a grooved outer perimeter and





1107-0582

1107-0591

Satin black

**TRI-FIN PRIMARY COVER CAPS** • Classic design flows with the front inlay for a fully finned appearance

- Direct replacement with easy installation
- A380 aluminum construction available

in chrome or satin black finish PART #

DESCRIPTION FOR 14-20 INDIAN MODELS (EXCEPT CHALLENGER, SCOUT, SCOUT SIXTY, SCOUT BOBBER AND FTR) 1107-0590 Chrome

DESCRIPTION FOR 14-20 INDIAN MODELS (EXCEPT CHALLENGER, SCOUT, SCOUT SIXTY, SCOUT BOBBER AND FTR) (CONT)

All part numbers in **BLUE** are new for 2020.

1107-0591

53

**BRAKES** 

**CABLES** 

TANKS & **OIL FILTERS** 

DASHES & GAUGES

FRAMES & SUSPENSION

**FENDERS** & LICENSE **PLATE FRAMES** 

FOOTRESTS & **FLOORBOARDS** 

WHEELS & AXLES

AUDIO, COMMUNICATION & MOUNTS

All Rekluse clutch products are precision-engineered and made of high-quality materials to provide the best in performance and durability. Their components are stronger, lighter, longer-lasting and built for maximum performance. Rekluse's industry-leading auto clutches are optimized for each bike model as it comes from the factory and they've designed each clutch to be fine-tuned for every rider. Rekluse's manual clutches deliver unprecedented performance, tuning and durability with a design that provides more disks in less space, allowing up to four additional friction disks over stock.

**REKLUSE** 

**SADDLEBAGS** & LUGGAGE

> **SEATS &** SISSY BARS

> > **EXHAUST**

FUEL/AIR **SYSTEMS** 

**ENGINE** 

TRANSMISSION & DRIVELINE

> **GASKETS** & SEALS

ELECTRICAL

LIGHTING

HANDLEBARS, CONTROLS

& MIRRORS

**CABLES** 

**BRAKES** 

TANKS & **OIL FILTERS** 

**DASHES** & GAUGES

FRAMES &

SUSPENSION **FENDERS** & LICENSE

FOOTRESTS & **FLOORBOARDS** 

**PLATE FRAMES** 

WHEELS & AXLES

HARDWARE, **COVERS & GENERAL** 

1107-0624 1107-0623 Billet aluminum construction provides increased durability Designed to match OEM specifications, they bolt PART # DESCRIPTION FOR 15-20 SCOUT/SCOUT SIXTY/SCOUT BOBBER

Gloss black

Wrinkle black

1107-0623

1107-0624

#### **RADIUSX CLUTCH KIT**

**DERBY COVERS** 

on with no modifications or drilling

• Fits over any Rekluse or OEM clutch

Available in gloss black or wrinkle black powdercoating

- RadiusX is a high-performance centrifugal auto clutch combining Rekluse's TorqDrive® and EXP technologies
- TorqDrive provides more clutch disks in less space, allowing for maximum performance within the bike's existing clutch footprint
- Full clutch control and use of the lever is retained for a no-compromise riding experience
- RadiusX offers dead-on clutch engagement every time and allows riders to take off and stop in gear without using the clutch lever
- Riders will experience maximum power delivery
- Rekluse TorqDrive friction disks deliver higher torque capacity and increased power transfer
- With RadiusX, you'll confidently navigate traffic and slow speed conditions

- Rekluse sleeves eliminate basket wear and notching
- Installing RadiusX does not require modification to stock components
- Shifting the transmission remains unchanged (clutch lever use is recommended for shifting)

PART #	DESCRIPTION
1130-0315	For 15-20 Scout/Scout Sixty/Scout Bobber



**DESCRIPTION** 

For 15-20 Scout/Scout Sixty/Scout Bobber

#### TORQDRIVE® CLUTCH KITS

- TorqDrive provides more disks in less space, allowing us to add up to six additional friction disks to the clutch pack over stock
- More frictions = more torque capacity, thus unlocking the full power of your engine without the need to add stiffer pressure plate springs or a lock-up device
- TorqDrive provides smoother shifting and improved lever feel
- Rekluse basket sleeves eliminate basket wear and notching

PART #	DESCRIPTION	
1130-0433	For 14-20 Chief/Roadmaster	

All part numbers in **BLUE** are new for 2020.

PART #

1130-0305



#### **EXTRA PLATE CLUTCH KITS**

- Kit includes eight aramid fiber plates, seven tempered steel plates and a set of five heavy-duty springs
- Increases clutch capacity and performance
- Measured to ensure proper fit and performance

PART #	DESCRIPTION	
1131-3378	For 14-20 Chief/Roadmaster	
1131-3379	For 14-20 Scout/Scout Sixty/Scout Bobber	



#### **CARBON FIBER CLUTCH KIT**

- Carbon fiber
- Includes seven frictions, six steels and a set of five heavy-duty springs

PART #	DESCRIPTION
1131-3025	For 14-20 Chief/Chieftain



#### **CLUTCH PLATE KITS**

- Available in Red Eagle®, aramid fiber or steel
- Include seven clutch plates

	PART #	DESCRIPTION
	FOR 14 CLASSIC, 14-15 CHIEFTAIN, 14-15 16 CHIEF DARK HORSE AND 15-19 SCOUT	
	1131-3326	Red Eagle® plate kit

DESCRIPTION PART # FOR 14 CLASSIC, 14-15 CHIEFTAIN, 14-15 CHIEF VINTAGE, 15 CHIEF CLASSIC, 16 CHIEF DARK HORSE AND 15-19 SCOUT (CONT)

1131-3328 Aramid fiber plate kit 1131-3327



#### **CLUTCH SHAFT ARM**

• Provides better clutch separation, smoother shifting and ease of finding neutral





#### **IGNITION OUICK SHIFTERS**

- Allows any vehicle with up to four coils to have quick shifter functionality
- Features the latest Intellishift<sup>™</sup> technology and provides the smoothest shifts of any stand-alone unit on the market
- Kill times per rpm band and shift sensor activation point are adjustable
- Includes Denso coil cap connectors for easy installation on many late-model motorcycles; connectors can be removed for applications without this style of coil
- 4-channel variation has control box only; requires Power Commander shifter sensor
- Kits include sensor and module

PART #	DESCRIPTION
1601-0521	Ignition quick shifter kit for 15-19 Scout/Scout Sixty (not Bobber)
1601-0522	Ignition quick shifter kit for 14-19 Indian models w/ Thunderstroke 111 engines

All part numbers in **BLUE** are new for 2020.



AUDIO, COMMUNICATION & MOUNTS

**SADDLEBAGS** & LUGGAGE

**SEATS &** SISSY BARS

**EXHAUST** 

FUEL/AIR SYSTEMS

**ENGINE** 

TRANSMISSION DRIVELINE

**GASKETS** & SEALS

**ELECTRICAL** 

LIGHTING

HANDLEBARS, CONTROLS & MIRRORS

**CABLES** 

**BRAKES** 

Steel plate kit

TANKS & **OIL FILTERS** 

DASHES & GAUGES

FRAMES & SUSPENSION

**FENDERS** & LICENSE **PLATE FRAMES** 

FOOTRESTS & **FLOORBOARDS** 

WHEELS & AXLES

AUDIO, COMMUNICATION & MOUNTS

SADDLEBAGS & LUGGAGE

SEATS & SISSY BARS

EXHAUST

FUEL/AIR SYSTEMS

ENGINE

& DRIVELINE

& SEALS

LIGHTING

HANDLEBARS, CONTROLS & MIRRORS

CABLES

BRAKES

TANKS & OIL FILTERS

DASHES & GAUGES

FRAMES & SUSPENSION

FENDERS & LICENSE PLATE FRAMES

FOOTRESTS & FLOORBOARDS

WHEELS & AXLES

HARDWARE, COVERS & GENERAL



## ELECTRIC EASY SHIFT SPEED SHIFTER KITS

- Easy shifting for rider comfort and convenience or for speed for the performance-oriented rider
- For performance, this is the best bang-for-your-buck product
- Gain a minimum of one bike length per shift
- Shift up at partial or full throttle and back down with the push of a button
- Eliminates the need to shift with your foot or clutch
- OEM shifting ability is retained after installation

 PART #
 DESCRIPTION

 1601-0469
 For 15-20 Scout and 16-20 Scout Sixty





- Clutch use is still required for starting and stopping when using these kits
- Uses state-of-the-art control module to send a signal from the button control to the shift solenoid
- Kits include a stylish dual-button shift control for upshifts/ downshifts, a chrome-plated electronic shift cylinder, ignition kill module, control modules and all necessary brackets

PART # DESCRIPTION

1601-0470 For 14-19 Chief



#### **ADJUSTABLE SHIFT RODS**

- Adjustable shift rod changes your shift peg height up to 19 mm (0,75")
- 33 cm (13") overall length
- CNC-machined billet aluminum construction
- Hard black or chromeplated finishes
- Can be used with race-inspired lightweight cut-outs or with the solid bar style showing
- Easy installation



#### **PULLEY COVERS**

- CNC-machined from 6061 billet aluminum
- Hard black or chrome-plated finishes
- Race-inspired cut-out design
- Mounting hardware included
- Replaces OEM #633277

PART #	DESCRIPTION
FOR 15-20 SCOUT/SCOUT SIXTY/SCOUT BOBBER	
1201-0851	Black
1201-0852	Chrome

# PART # DESCRIPTION FOR 15-20 SCOUT Black 1601-0497 Black 1601-0498 Chrome



#### **REAR DRIVE BELTS**

- BDL now offers Gates carbon X3N material for its rear belts
- The same brand used by Harley-Davidson since 1980 due to its reliability
- Teeth on the belts have a slick surface that is easy on pulleys
- Outer surface of the Gates belt is ribbed to help with flexibility

PART #	DESCRIPTION	
1204-0232	For 14-20 Chief Classic/Chief Dark Horse/Chief Vintage	
1204-0232	For 14-20 Chieftain/Chieftain Classic/Chieftain Dark Horse/Chieftain Elite/Chieftain Limited	



- Higher reliability due to increased length stability and better pitch
- Higher resistance to humidity
- Higher tensile strength and robust construction

NOTE: No warranty claims are made or implied.

PART #	DESCRIPTION
1204-0232	For 15-20 Roadmaster/Roadmaster Classic
1204-0232 For 16-20 Springfield/Springfield Dark Horse	







FORK SEAL PART #	DESCRIPTION
DUST SEALS	
0407-0603	For 14-20 Chief/Chieftain/Roadmaster/Springfield (46 mm Showa forks)

### FORK AND DUST SEALS

- High-quality performance fork seals
- Check for seal dimension before ordering
- Sold in pairs

FORK SEAL PART # DESCRIPTION

FORK SEALS

0407-0593 For 14-20 Chief/Chieftain/Roadmaster/Springfield
(46 mm Showa forks)

0407-0566 For 17-20 Scout Sixty, 15-20 Scout (41 mm Showa forks)





- · Constructed with silicone throughout the jacket, insulation and core to deliver high-temperature resistance
- Rated at SAE Class E J2031 with a continuous operating temperature of 232 °C (450 °F)

PART # DESCRIPTION For 09-13 Indian models (all) 2104-0296



PART # 2104-0299 For 09-13 Indian models (all)



#### **BLUE STREAK XXX PLUG WIRES**

- Triple silicone construction through jacket, insulation and core for higher heat-resistance
- Rated at SAE CLASS E J2031 with a continuous operating temperature of 234 °C (450 °F)



# *Autolite*

#### **IRIDIUM XS SPARK PLUG**

- Engineered to withstand extreme operating temperatures
- Iridium-enhanced 0,6 mm finewire design provides improved ignitability, faster fuel combustion and more focused ignition versus standard plugs
- Also provides up to 26% quicker engine starts than standard, non-finewire spark plug
- Meets or exceeds OE specifications
- Sold each

PART #	DESCRIPTION
2103-0415	For 09-13 Chief, 12-13 Chief Classic/Dark
	Horse/Vintage, 13 Chief Vintage FE/LE



#### **IGNITION COIL**

- Increased spark energy
- Cost-effective replacement

raki #	DESCRIPTION .
2102-0330	For all 14-20 Chief, Chieftain, Roadmaster, Springfield models; repl. OEM #4010425

DESCRIPTION





#### RECTIFIER/REGULATOR

• OEM-style rectifier/regulator

PART #	DESCRIPTION
2112-1151	For all 14-19 Chief, Chieftain, Roadmaster, Springfield models; repl. OEM #4014300

DISCLAIMER: | SEE PAGE 4 FOR IMPORTANT INFORMATION REGARDING CERTAIN WARRANTY AND EMISSION CONTROL REGULATORY COMPLIANCE INFORMATION.

All part numbers in **BLUE** are new for 2020.

WINDSHIELDS

& FAIRINGS

AUDIO, Communication & Mounts

**SADDLEBAGS** & LUGGAGE

**SEATS &** SISSY BARS

**EXHAUST** 

FUEL/AIR **SYSTEMS** 

**ENGINE** 

TRANSMISSION & DRIVELINE

**GASKETS** & SEALS

**ELECTRICAL** 

LIGHTING

HANDLEBARS, CONTROLS & MIRRORS

**CABLES** 

**BRAKES** 

TANKS & **OIL FILTERS** 

DASHES & GAUGES

FRAMES & SUSPENSION

**FENDERS** & LICENSE **PLATE FRAMES** 

FOOTRESTS & **FLOORBOARDS** 

WHEELS & AXLES

AUDIO, COMMUNICATION & MOUNTS

SADDLEBAGS & LUGGAGE

SEATS & SISSY BARS

**EXHAUST** 

FUEL/AIR SYSTEMS

ENGINE

TRANSMISSION & DRIVELINE

GASKETS & SEALS

**ELECTRICAL** 

LIGHTING

HANDLEBARS, CONTROLS & MIRRORS

CABLES

BRAKES

TANKS & OIL FILTERS

DASHES & GAUGES

FRAMES & SUSPENSION

FENDERS & LICENSE PLATE FRAMES

FOOTRESTS & FLOORBOARDS

WHEELS & AXLES

HARDWARE, COVERS & GENERAL



#### **DRAG SPECIALTIES HIGH PERFORMANCE BATTERIES**

- Specifically designed for high-performance engines that need extra cranking power
- Superior engineering features include an AGM (Absorbed Glass-Mat) radial grid design for maximum cranking amps
- High vibration resistance

FACTORY-ACTIVATED

PART #

2113-0448

2113-0449

- Spill-proof, pre-filled, pre-charged, maintenance-free sealed design
- Batteries include brass spacers, stainless steel nuts, bolts and star washers

NOTE: Factory-Activated batteries should be charged once a month when not in service.

PART #	DESCRIPTION
2113-0449	For 16-20 Chief Dark Horse, Springfield
2113-0449	For 14-20 Chief Classic/Chief Vintage/ Chieftain/Roadmaster
2113-0450	For 12-13 Chief Classic/Vintage/

YUASA

REFERENCE #

YTX20H-BS

YTX20HL-BS

PART #	DESCRIPTION
2113-0448	For 09-11 Chief (all models)
2113-0450	For 02-03 Chief
2113-0448	For 02-03 Scout/Spirit
2113-0448	For all 99-01 models

87 mm (3<sup>7</sup>/<sub>16</sub>")

	2113-0448 For 0	2-03 Scout/Spirit			
age/	2113-0448 For a	II 99-01 models			
COLD CRAI AMPS	NKING LENGTH	WIDTH	HEIGHT	TERMINAL CONFIGURATION	
310	17.5 cm (6 <sup>7</sup> / <sub>8</sub> ")	87 mm (3 <sup>7</sup> / <sub>16</sub> ")	15.5 cm (6 <sup>1</sup> / <sub>8</sub> ")	+	

15,5 cm (6<sup>1</sup>/<sub>8</sub>")

2113-0450 YTX24HL-BS 350 20,5 cm (8<sup>1</sup>/<sub>8</sub>") 87 mm (3<sup>7</sup>/<sub>16</sub>") 16 cm (6<sup>3</sup>/<sub>8</sub>")

DISCLAIMER: SEE PAGE 4 FOR IMPORTANT INFORMATION REGARDING CERTAIN WARRANTY

AND EMISSION CONTROL REGULATORY COMPLIANCE INFORMATION.

310

All part numbers in **BLUE** are new for 2020.

17,5 cm (6<sup>7</sup>/<sub>8</sub>")







**HIGH-PERFORMANCE AGM MAINTENANCE-FREE BATTERIES** 

• This new generation of maintenance-free batteries delivers higher cranking amps for vehicles that require extra starting power

· Additional cranking amps make these one of the most powerful batteries on the market

 Acid pack included, except where noted as Factory-Activated

NOTE: Factory-Activated batteries should be charged

once a month when not in service.

HIGH-PERFORMANCE FACTORY-ACTIVATED AGM MAINTENANCE-FREE	HIGH-PERFORMANCE AGM MAINTENANCE-FREE	DESCRIPTION
2113-0104	YTX20HL-BS	For 16-20 Chief Dark Horse, Springfield
2113-0104	YTX20HL-BS	For 14-20 Chief Classic/Chief Vintage/ Chieftain/Roadmaster
YTX24HL	YTX24HL-BS	For 12-13 Chief Classic/Vintage/Dark Horse
2113-0755	YTX20H-BS	For 09-11 Chief (all models)
YTX24HL	YTX24HL-BS	For 02-03 Chief
2113-0755	YTX20H-BS	For 02-03 Scout/Spirit
2113-0755	YTX20H-BS	For all 99-01 models

			REGULAR CHARGE	COLD				APPROX.		
PART #	YUASA REFERENCE #	CAPACITY AH (10H-R)	CURRENT (AMP)	CRANKING AMPS @ -18°C	LENGTH	WIDTH	HEIGHT	WEIGHT W/ ACID	TERMINAL CONFIGURATION	ı
YTX20H-BS	YTX20H-BS	18	1,8	310	175 mm	87 mm	155 mm	6,8 kg	+	-
2113-0755	YTX20H (Factory-Activated)	18	1,8	310	175 mm	87 mm	155 mm	6,8 kg	+	-
YTX20HL-BS	YTX20HL-BS	18	1,8	310	175 mm	87 mm	155 mm	6,8 kg	-	+
2113-0104	YTX20HL (Factory-Activated)	18	1,8	310	175 mm	87 mm	155 mm	6,8 kg	-	+
YTX24HL-BS	YTX24HL-BS	21	2,1	350	205 mm	87 mm	162 mm	8 kg	-	+
YTX24HL	YTX24HL (Factory-Activated)	21	2,1	350	205 mm	87 mm	162 mm	8 kg	-	+

#### **AGM MAINTENANCE-FREE BATTERIES**

- Special absorbed-glass mat battery eliminates water loss, permitting the battery to be permanently sealed once it is filled with acid
- Truly the world's finest "install it and forget it" motorcycle battery
- Acid pack included, except where noted as Factory-Activated

NOTE: Factory-Activated batteries should be charged once a month when not in service.

PART #	DESCRIPTION
YTX20L-BS	For 16-20 Chief Dark Horse, Springfield
YTX20L-BS	For 14-20 Chief Classic/Chief Vintage/Chieftain/Roadmaster
YTX-20BS	For 09-11 Chief (all models)
2113-0761	For 09-11 Chief (all models)

PART #	DESCRIPTION
YTX-20BS	For 02-03 Scout/Spirit
2113-0761	For 02-03 Scout/Spirit
YTX-20BS	For all 99-01 models
2113-0761	For all 99-01 models

YTX-20BS

			COLD				APPROX.		$\square$
PART #	YUASA REFERENCE #	CAPACITY AH (10H-R)	CRANKING AMPS @ -18°C	LENGTH	WIDTH	HEIGHT	WEIGHT W/ ACID (LB.)	TERMINAL CONFIGURATION	
YTX-20BS	YTX20-BS	18	270	175 mm	87 mm	155 mm	6,3 kg	+	-
2113-0761	YTX20 (Factory-Activated)	18	270	175 mm	87 mm	155 mm	6,3 kg	+	-
YTX20L-BS	YTX20L-BS	18	270	175 mm	87 mm	155 mm	6,3 kg	-	+

DISCLAIMER: | SEE PAGE 4 FOR IMPORTANT INFORMATION REGARDING CERTAIN WARRANTY AND EMISSION CONTROL REGULATORY COMPLIANCE INFORMATION.

All part numbers in **BLUE** are new for 2020.

WINDSHIELDS & FAIRINGS

AUDIO, COMMUNICATION & MOUNTS

**SADDLEBAGS** & LUGGAGE

**SEATS &** SISSY BARS

**EXHAUST** 

FUEL/AIR SYSTEMS

**ENGINE** 

TRANSMISSION & DRIVELINE

**GASKETS** & SEALS

**ELECTRICAL** 

LIGHTING

HANDLEBARS, CONTROLS & MIRRORS

**CABLES** 

**BRAKES** 

TANKS & **OIL FILTERS** 

DASHES & GAUGES

FRAMES & SUSPENSION

**FENDERS** & LICENSE **PLATE FRAMES** 

FOOTRESTS & **FLOORBOARDS** 

WHEELS & AXLES

AUDIO, COMMUNICATION & MOUNTS

SADDLEBAGS & LUGGAGE

SEATS & SISSY BARS

EXHAUST

FUEL/AIR SYSTEMS

**ENGINE** 

TRANSMISSION & DRIVELINE

> GASKETS & SEALS

ELECTRICAL

LIGHTING

HANDLEBARS, CONTROLS & MIRRORS

CABLES

BRAKES

TANKS & OIL FILTERS

DASHES & GAUGES

FRAMES & SUSPENSION

FENDERS & LICENSE PLATE FRAMES

FOOTRESTS & FLOORBOARDS

WHEELS & AXLES

HARDWARE, COVERS & GENERAL





**AIR HORNS** 

RIVCO

- Waterproof dual-trumpet air horns replace stock horn and give a loud warning blast of 128 dB
- Trumpets, mounts and brackets are triple-chrome-plated or black powdercoated
- Includes horn assembly, air compressor, relay, simple wiring, cone-shaped dust/bug covers and complete installation instructions

PART #	DESCRIPTION
2107-0270	For 14-16 Chief/Chieftain, 15-16 Roadmaster, 16 Springfield
2107-0271	For 17 Chief/Chieftain, 17 Roadmaster, 17 Springfield

- Air compressor creates instant air pressure to the horns and mounts either under the seat, behind right side cover or down tube of frame (mounting position varies per model)
- Use the stock horn button; bolt-on, plug-in installation

PART #	DESCRIPTION
2107-0272	For 18-19 Chief/Chieftain, 18-19 Roadmaster, 18-19 Springfield





#### **SPEAR HORN COVERS**

- Direct replacement with easy installation using factory hardware
- Durable aluminum construction offered in chrome or satin black finish

PART #	DESCRIPTION
FOR 14-20 INDIAN MODELS (EXCEPT SCOUT)	
2107-0266	Chrome



PART #	DESCRIPTION
FOR 14-20 INDIAN MODELS (EXCEPT SCOUT) (CONT)	
2107-0267	Satin black



#### **KURYAKYN**

#### **STARTER COVER**

- Chrome-plated die-cast aluminum construction
- Simple bolt-on installation
- All necessary hardware included

PART #	DESCRIPTION
2110-0582	For 14-20 Indian models (except Challenger, Scout and FTR)





#### MINIATURE THERMAL SWITCHES

- Switch on any 12V-powered accessory at the preset temperature
- Thermal switch is naturally open (off) to switch on
- 12V-powered accessory at preset temperature
- Available presets: 82/88/93 °C (180/190/200 °F)
- $\bullet$  NPT  $^{1}\!/_{8}"$  threaded probe end plumbs into hot oil source to access heat for activation
- Simple brass prongs offer easy wire connections
- Sold each

PART #	DESCRIPTION
0713-0220	82 °C (180 °F) preset switch
0713-0221	88 °C (190 °F) preset switch
0713-0222	93 °C (200 °F) preset switch

DISCLAIMER: SEE PAGE 4 FOR IMPORTANT INFORMATION REGARDING CERTAIN WARRANTY AND EMISSION CONTROL REGULATORY COMPLIANCE INFORMATION.

AUDIO, COMMUNICATION & MOUNTS

**SADDLEBAGS** & LUGGAGE

**SEATS &** 

**EXHAUST** 

FUEL/AIR SYSTEMS

**ENGINE** 

TRANSMISSION & DRIVELINE

**GASKETS** & SEALS

**ELECTRICAL** 

LIGHTING

HANDLEBARS, CONTROLS

& MIRRORS

SISSY BARS



#### **ISOLATOR MODULE**

- Total isolation of all lighting and electrical accessories from vehicle
- Short circuit protection of all outputs without any relays or fuses
- Plug-and-play
- 45 amp max total capacity
- Left turn, right turn, brake, battery, accessory power inputs
- Isolated outputs: left turn, right turn, brake, run/accessory
- Isolated integrated output: turn/brake output
- Isolated 4-pin trailer output



2120-0865

For 14-20 Chief/Chieftain/Springfield/Roadmaster



#### 610 MM (24") HANDLEBAR **EXTENSION HARNESSES**

 Complete plug-and-play kit includes Throttle-By-Wire and all the items needed to successfully extend the wiring to a set of OEM handlebar switches

PART #	DESCRIPTION
INDIAN	
2120-0867	For 14-20 Chief, Springfield
2120-0868	For 14-20 Chieftain, Roadmaster



~ <b>~</b>	/
PART #	DESCRIPTION
VICTORY	
2120-0865	All models 09-16 (except Touring models)
2120-0866	All Touring models 09-16 (w/ audio and cruise control)



#### **POSI-LOCK® WIRE CONNECTORS**

- Superior connection to crimping
- Wire ends are locked between opposing cone shapes when hand-tightened

•	_
PART #	DESCRIPTION
2120-0547	Lock it 18-24 gauge (9-pack)



2120-0547

PART # 2120-0548



2120-0548

DESCRIPTION Tap it 20-22 gauge (6-pack)

**CABLES** 

**BRAKES** 

TANKS & **OIL FILTERS** 

DASHES & GAUGES

FRAMES & SUSPENSION

**FENDERS** & LICENSE **PLATE FRAMES** 

FOOTRESTS & **FLOORBOARDS** 

WHEELS & AXLES

HARDWARE, **COVERS & GENERAL** 

2120-0954

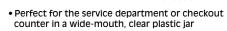


#### **SOLDERLESS WIRE CONNECTORS**

- No soldering gun required
- Low-heat solder melts with just a heat gun and shrinks the tubing for a watertight seal
- Waterproof solderless heat shrink wire connectors come in four different sizes: yellow (AWG 12-10), blue (AWG 16-14), red (AWG 22-18) and white (AWG 26-24)
- PART #2120-0954 is a reclosable plastic box including 40 pieces red AWG 22-18, 40 pieces blue AWG 16-14, 10 pieces white AWG 26-24 and 10 pieces yellow AWG 12-10
- PART #2120-0955 contains 100 individual retail packs of the connectors: 15 packs (6 pcs./pack) white AWG 26-24, 32 packs (6 pcs./pack) red AWG 22-18, 35 packs (5 pcs./pack) blue AWG 16-14 and 5 packs (5 pcs./pack) yellow AWG 12-10

PART #	DESCRIPTION
2120-0954	100 Individual pcs. assortment kit in reclosable plastic box
2120-0955	Connector assortment jar, 100 total packs of 4 sizes
2120-0969	White AWG 26-24 100 packs (6pcs./pack)





• Packs are individually labeled with bar codes to make them easy to deal with at the counter or for the service department; no individual pieces

PART #	DESCRIPTION
2120-0970	Red AWG 22-18 100 packs (6pcs./pack)
2120-0971	Blue AWG 16-14 100 packs (5pcs./pack)
2120-0972	Yellow AWG 12-10 100 packs (5pcs./pack)
•	

DISCLAIMER: | SEE PAGE 4 FOR IMPORTANT INFORMATION REGARDING CERTAIN WARRANTY AND EMISSION CONTROL REGULATORY COMPLIANCE INFORMATION.

AUDIO, COMMUNICATION & MOUNTS

**SADDLEBAGS** & LUGGAGE

**SEATS &** SISSY BARS

**EXHAUST** 

FUEL/AIR **SYSTEMS** 

**ENGINE** 

TRANSMISSION

& DRIVELINE

**GASKETS** & SEALS

**ELECTRICAL** 

LIGHTING

HANDLEBARS, CONTROLS & MIRRORS

**CABLES** 

**BRAKES** 

**TANKS &** 

**OIL FILTERS DASHES** 

& GAUGES

FRAMES &

SUSPENSION

**FENDERS** & LICENSE **PLATE FRAMES** 

FOOTRESTS & **FLOORBOARDS** 

> WHEELS & AXLES

HARDWARE, **COVERS &** GENERAL



2001-1825



2001-1826



- Low beam consists of three high-power advanced optical D lenses and a DRL
- High beam keeps low beam illuminated and adds two additional advanced optical D lenses with three projector lenses for an incredibly wide optical pattern producing an ideal beam pattern with illumination down the road as well as on either side
- Made from a heavy-duty, lightweight die-cast aluminum, the low-profile housing requires no trim ring and offers a plug-and-play installation
- Durable polycarbonate lens for long term durability
- Headlamps are available with a chrome or True Black finish

PART #	DESCRIPTION
FOR 15-20 CHIEF/SPRINGFIELD/CHIEFTAIN AND ROADMASTER	MODELS
2001-1825	Chrome
2001-1826	True Black



2001-1774



18 CM (7") LED ADAPTIVE 2 HEADLIGHTS

- The improved Adaptive 2 series headlights allow for the adaptive technology when using high beam, as well as low beam
- Senses leaning angles up to 30° and dynamically fills in dark areas while turning
- Direct replacement for most 18 cm (7") headlights, retrofits PAR56 headlights
- · Superior visibility, safety and durability
- Easy plug-n-play H4-style connector
- Die-cast aluminum housing
- 1600 lumen output (high beam), 1020 lumen output (low beam)
- Includes mount kit for easy installation
- ECE approved

#### PART # DESCRIPTION FOR 14-18 CHIEF CLASSIC, 14-20 CHIEF VINTAGE, 14-20 CHIEFTAIN, 16-20 SPRINGFIELD, 15-20 ROADMASTER, 16-20 CHIEF DARK HORSE, 16-20 CHIEFTAIN DARK HORSE, 17-20 ROADMASTER CLASSIC

2001-1775	Black
2001-1776	Chrome
2001-1773	Replacement black headlight
2001-1774	Replacement chrome headlight





2001-1574

#### 18 CM (7") TruBEAM® HEADLIGHTS

- Premium 18 cm (7") Round LED headlamp designed for custom installation on models with factory 18 cm (7") headlight
- Complex reflector design features three low beam LEDs and two high beam LEDs with a combination of projector and reflector type LEDs and built-in Halo ring
- LED combination provides superior low and high beam outputs
- Durable polycarbonate lens with H4 connector and mounting hardware included; no additional trim ring needed
- 4210 raw lumens/2947 effective lumens; 5800K color temp
- 1,1 amp low current draw, 1,5 amp high current draw, 0,2 amp halo ring current draw
- Available in chrome or black chrome (smoked) reflector

PART #	DESCRIPTION
FOR 15-20 CHIEF/SPRINGFIELD	
2001-1573	Chrome
2001-1572	Black chrome
FOR 15-20 CHIEFTAIN/ROADMASTER	
2001-1575	Chrome
2001-1574	Black chrome





2001-1420

## J.W. SPEAKER.





2001-1106

- 18 CM (7") LED HEADLIGHTS • Direct replacement for most 18 cm (7") headlights
- · Superior visibility, safety and durability
- Easy plug-n-play H4-style connector
- Die-cast aluminum housing
- 1150 lumen output (high beam), 750 lumen output (low beam)
- ECE approved

NOTE: Mount kit PART #2001-1106 must be ordered separately

TOTE. MOUNT RIL PART #2001-1100 must be ordered separately.	
PART #	DESCRIPTION

FOR 14-18 CHIEF CLASSIC, 14-20 CHIEF VINTAGE, 14-20 CHIEFTAIN, 16-20 SPRINGFIELD, 15-20 ROADMASTER, 16-20 CHIEF DARK HORSE, 16-20 CHIEFTAIN DARK HORSE, 17-20 ROADMASTER CLASSIC	
Chromo	

2001-1419	Chrome
2001-1420	Black
2001-1106	Mount kit

AUDIO, COMMUNICATION & MOUNTS

SADDLEBAGS & LUGGAGE



#### 18 CM (7") PEDESTAL MOUNT LED ADAPTIVE 2 HEADLIGHTS

- The improved Adaptive 2 series headlights allow for the adaptive technology when using high beam, as well as low beam
- Senses leaning angles up to 30° and dynamically fills in dark areas while turning
- Unique design does not require a headlight shell to mount
- Pedestal mount accepts most 19 mm (3/4") headlight mounting blocks
- Direct replacement for most 18 cm (7") headlights, retrofits PAR56 headlights

PART #	DESCRIPTION
2001-1777	Black







2001-1778

2001-1422

EXHAUST

SEATS & SISSY BARS

FUEL/AIR SYSTEMS

**ENGINE** 

TRANSMISSION & DRIVELINE

GASKETS & SEALS

ELECTRICAL

LIGHTING

HANDLEBARS, CONTROLS & MIRRORS

CABLES

BRAKES

TANKS & OIL FILTERS

DASHES & Gauges

DESCRIPTION

FRAMES & SUSPENSION

FENDERS & LICENSE PLATE FRAMES

FOOTRESTS & FLOORBOARDS

WHEELS & AXLES

HARDWARE, COVERS & GENERAL

## Superior visibility, safety and durability

- Easy plug-n-play H4-style connector
- Die-cast aluminum housing
- 1600 lumen output (high beam), 1020 lumen output (low beam)
- ECE approved

PART #	DESCRIPTION
2001-1778	Chrome



#### 18 CM (7") PEDESTAL MOUNT DUAL BURN LED HEADLIGHTS

- Replacement for most 18 cm (7") headlights
- Dual burn technology provides the rider with the spread of the low beam and the punch of the high beam simultaneously
- Unique design does not require a headlight shell to mount
- Pedestal mount accepts most 19 mm (3/4") headlight mounting blocks
- Superior visibility, safety and durability
- Easy plug-n-play H4-style connector

PART #	DESCRIPTION
2001-1421	Chrome



Die-cast aluminum housing
1150 lumen output (high beam), 750 lumen output (low beam)

Side view

ECE approved

2001-1421

PART #	DESCRIPTION
2001-1422	Black



#### 18 CM (7") EVO 2 DUAL BURN HEADLIGHTS

- Direct replacement for most 18 cm (7") PAR56 headlights
- Dual burn technology provides the rider with the spread of the low beam and the punch of the high beam simultaneously
- 1260 lumen output (high beam), 750 lumen output (low beam)
- Easy, plug-n-play H4-style connector
- Die-cast aluminum housing
- Includes mounting ring for easy installation

PART # DESCRIPTION
FOR 14-18 CHIEF CLASSIC, 14-20 CHIEF VINTAGE, 14-20 CHIEFTAIN,
16-20 SPRINGFIELD, 15-20 ROADMASTER, 16-20 CHIEF DARK HORSE,

16-20 CHIEFTAIN DARK HORSE, 17-20 ROADMASTER CLASSIC
2001-1768 Black



PART #

FOR 14-18 CHIEF CLASSIC, 14-20 CHIEF VINTAGE, 14-20 CHIEFTAIN, 16-20 SPRINGFIELD, 15-20 ROADMASTER, 16-20 CHIEF DARK HORSE, 16-20 CHIEFTAIN DARK HORSE, 17-20 ROADMASTER CLASSIC (CONT.)



## 18 CM (7") HEADLAMP WITH LED TURN SIGNALS AND CONTROL MODULE

- Snake-eye headlamp with built-in LED turn signals and running light
- Control module allows run/turn function
- Easy to install
- 17 LED bulbs per side
- Convex glass lens and mirrored plastic reflector



PART # DESCRIPTION
2001-2223 H4 30/30 W



J.W. SPEAKER.



AUDIO, COMMUNICATION & MOUNTS

**SADDLEBAGS** & LUGGAGE

**SEATS &** SISSY BARS

**EXHAUST** 

FUEL/AIR **SYSTEMS** 

**ENGINE** 

#### TRANSMISSION & DRIVELINE

**GASKETS** & SEALS

**ELECTRICAL** 

HANDLEBARS,

LIGHTING

CONTROLS & MIRRORS

**CABLES** 

**BRAKES** 

TANKS & **OIL FILTERS** 

> **DASHES** & GAUGES

SUSPENSION **FENDERS** 

FRAMES &

& LICENSE **PLATE FRAMES** FOOTRESTS &

**FLOORBOARDS** 

WHEELS & AXLES

HARDWARE, **COVERS & GENERAL** 

14,5 CM (5,75") LED ADAPTIVE 2 HEADLIGHTS

- The improved Adaptive 2 series headlights allow for the adaptive technology when using high beam, as well as low beam
- Senses leaning angles up to 30° and dynamically fills in dark areas while turning
- Direct replacement for most 14.5 cm (5.75") headlights, retrofits PAR46 headlights
- Superior visibility, safety and durability
- Easy plug-n-play H4-style connector
- Die-cast aluminum housing
- 1600 lumen output (high beam), 1020 lumen output (low beam)
- ECE approved

PART #	DESCRIPTION
FOR 15-20 SCOUT/SCOUT SIXTY	
2001-1779	Black



#### 14,5 CM (5,75") LED HEADLIGHTS

- Direct replacement for most 14,5 cm (5,75") headlights, retrofits PAR46 headlights
- Superior visibility, safety and durability
- Easy, plug-n-play H4-style connector
- Die-cast aluminum housing
- 1150 lumen output (high beam), 750 lumen output (low beam)
- ECE approved

PART #	DESCRIPTION
FOR 15-20 SCOUT/SCOUT SIXTY	
2001-1194	Black



FOR 15-20 SCOUT/SCOUT SIXTY (CONT)

PART #

2001-1780



DESCRIPTION

Chrome

2001-1194	2001-1195

PART #	DESCRIPTION
FOR 15-20 SCOUT/SCOUT SIXTY (CONT)	
2001-1195	Chrome
	0111 01110





## 14,5 CM (5,75") PEDESTAL MOUNT **LED ADAPTIVE 2 HEADLIGHTS**

- The improved Adaptive 2 series headlights allow for the adaptive technology when using high beam, as well as low beam
- Senses leaning angles up to 30° and dynamically fills in dark areas while turning
- Pedestal mount accepts most 19 mm (3/4") headlight mounting blocks
- Direct replacement for most 14,5 cm (5,75") headlights, retrofits PAR46 headlights
- Superior visibility, safety and durability
- Easy plug-n-play H4-style connector
- Die-cast aluminum housing
- 1600 lumen output (high beam), 1020 lumen output (low beam)
- ECE approved



#### 14,5 CM (5,75") PEDESTAL MOUNT LED HEADLIGHTS

- Unique design does not require a headlight shell to mount
- Pedestal mount accepts most 19 mm (3/4") headlight mounting blocks
- Replacement for most 14,5 cm (5,75") headlights, retrofits PAR46 headlights
- Superior visibility, safety and durability
- Easy plug-n-play H4-style connector
- Die-cast aluminum housing
- 1150 lumen output (high beam), 750 lumen output (low beam)
- ECE approved





Side view



2001-1782

DESCRIPTION

Black

Chrome

Side view

2001-1372

PART #	DESCRIPTION
2001-1372	Black

All part numbers in BLUE are new for 2020.

2001-1781

PART #

2001-1781

2001-1782

AUDIO, COMMUNICATION

**SADDLEBAGS** 

& LUGGAGE

& MOUNTS





#### 14,5 CM (5,75") PROBEAM® LED HEADLAMPS

- Low beam consists of three high-power advanced optical D lenses and a DRL
- High beam keeps low beam illuminated and adds two additional advanced optical D lenses with three projector lenses for an incredibly wide optical pattern, producing an ideal beam pattern with illumination down the road as well as on either side
- Made from a heavy-duty, lightweight die-cast aluminum, the low-profile housing requires no trim ring and offers a plug-and-play installation
- for long-term durability
- Adapter kit may be required: sold separately, see page 69



**SEATS &** SISSY BARS DESCRIPTION

True Black

**EXHAUST** 

FUEL/AIR SYSTEMS

ENGINE

TRANSMISSION & DRIVELINE

**GASKETS** & SEALS

**ELECTRICAL** 

LIGHTING

HANDLEBARS, CONTROLS & MIRRORS

**CABLES** 

**BRAKES** 

TANKS & **OIL FILTERS** 

DASHES & GAUGES

FRAMES & SUSPENSION

**FENDERS** & LICENSE **PLATE FRAMES** 

FOOTRESTS & **FLOORBOARDS** 

WHEELS & AXLES

HARDWARE, **COVERS & GENERAL** 

• Durable polycarbonate lens

• Available with a True Black finish

PART #

2001-1749



#### 11,5 CM (4,5") TruBEAM® PASSING LAMPS

- TruBEAM® LED Passing Lamps include built-in Halo
- Lamps integrate the latest in LED technology to provide a superior beam pattern in terms of both distance and coverage
- Each features a 10 Watt Cree XML LED with an optimized MSR style reflector; the combination provides a powerful beam pattern that is approximately five times brighter than the OEM bulb, while drawing one sixth of the current
- 5800K color temp

2001-1569

PART # DESCRIPTION FOR 14-20 CHIEFTAIN/ROADMASTER/SPRINGFIELD/ **CHIEF VINTAGE AND 14-15 CHIEF CLASSIC** 2001-1570 Chrome

Black chrome

• Lamps come with a 881 connector for installation

Sold in pairs

NOTE: Passing Lamp Adapter required for installation on 14-20 Roadmaster and Chieftain

models (sold separately). PART #

FOR 14-20 CHIEFTAIN/ROADMASTER/SPRINGFIELD CHIEF VINTAGE AND 14-15 CHIEF CLASSIC (CONT)

2001-1571 Passing lamps adapters

2001-1571

DESCRIPTION



#### PROBEAM® LED HALO FOG LIGHTS

- Utilize Cree LEDs to produce a superior beam pattern with a super-bright white LED halo
- Easily mount to engine guards with ProBEAM® Tube clamps (PART #s 2040-2345 and 2040-2346, sold separately)
- Plug-and-play wire harness
- 20 watts, 430 lumens
- Short circuit and thermal overload protection
- Measure 81 mm L x 60 mm D (3.2" x 2.36")
- Sold in pairs

PART # DESCRIPTION FOR 14-20 CHIEF/SPRINGFIELD/ROADMASTER/CHIEFTAIN CLASSICA CHIEFTAIN ELITE, AND 14-20 CHIEFTAIN/CHIEFTAIN DARK HORSE AND

**CHIEFTAIN LIMITED** 2001-2205



DESCRIPTION FOR 14-20 CHIEF/SPRINGFIELD/ROADMASTER/CHIEFTAIN CLASSICATION

CHIEFTAIN ELITE, AND 14-20 CHIEFTAIN/CHIEFTAIN DARK HORSE AND **CHIEFTAIN LIMITED (CONT)** 2001-2206 Chrome

All part numbers in BLUE are new for 2020.

65

AUDIO, COMMUNICATION & MOUNTS

**SADDLEBAGS** & LUGGAGE

> **SEATS &** SISSY BARS

> > **EXHAUST**

FUEL/AIR **SYSTEMS** 

ENGINE

TRANSMISSION & DRIVELINE

> **GASKETS** & SEALS

**ELECTRICAL** 

LIGHTING

HANDLEBARS, CONTROLS & MIRRORS

**CABLES** 

**BRAKES** 

TANKS & **OIL FILTERS** 

> **DASHES** & GAUGES

FRAMES & SUSPENSION

**FENDERS** & LICENSE **PLATE FRAMES** 

FOOTRESTS & **FLOORBOARDS** 

> WHEELS & AXLES

HARDWARE, COVERS & GENERAL



J.W. SPEAKER.



- Replacement for stock PAR36 fog lights
- Provide premium performance with a classic look
- Compatible with most fog light housings
- SAE compliant
- ECE approved
- Sold in pairs

PART # DESCRIPTION 2001-1858 Black



#### 11,5 CM (4,5") LED FOG LIGHTS

- Replacement for stock PAR36 fog lights
- Outperform bulb-based fog lights with superior visibility, extreme durability and unmatched longevity
- Compatible with most fog light housings
- Sold in pairs
- ECE approved

PART # DESCRIPTION PART # DESCRIPTION 2001-1157 2001-1158 Black Chrome



• Includes a pair of 51 mm (2") LED lights, fork leg mounting and wiring

DESCRIPTION

2001-1819

For all 111 C.I. Indian Chief models

## **KURYAKYN**

#### **CHROME DRIVING LIGHT BEZELS**

• Lights turn with steering for added visibility

- Lightweight ABS plastic construction with a show-chrome finish
- Simple to install
- Sold in pairs

PART # DESCRIPTION For 14-18 Chieftain, 19-20 Chieftain Classic and 15-20 Roadmaster models 2001-0945 (except Roadmaster Dark Horse)



AUDIO, COMMUNICATION & MOUNTS

**SADDLEBAGS** 

& LUGGAGE

**SEATS &** 

**EXHAUST** 

FUEL/AIR

SYSTEMS

**ENGINE** 

TRANSMISSION

& DRIVELINE

**GASKETS** 

& SEALS

**ELECTRICAL** 

LIGHTING

SISSY BARS



#### PROBEAM® DYNAMIC RINGZ™ FRONT TURN SIGNAL INSERTS WITH SMOKED LENSES

· Utilizing advanced LED technology, ProBEAM® LED turn signals maximize performance with a unique reflector technology and automotive-grade LEDs composed into a sealed unit for superior reliability

- Turn signals produce an even brighter light output with wider viewing angle
- The outer ring of 24 white ProBEAM® LEDs showcase a smooth white halo that functions as the running light while 12 center amber LEDs function as the turn signal
- When a turn signal is activated the white LEDs turn completely off for the entire turn signal cycle, providing greater visibility to the amber turn signal

PART #	DESCRIPTION
FOR 14-20 INTERNATIONAL CHIEF/SPRINGFIELD MODELS	
2020-1794	Black





• Turn signals include smoked lenses

2020-1741

ECE approved

Sold in pairs

2020-1795

PART # DESCRIPTION FOR 14-20 INTERNATIONAL CHIEF/SPRINGFIELD MODELS (CONT)

2020-1795 Chrome

2020-1742

#### **PROBEAM® FRONT LED TURN SIGNALS**

- Outer ring of 24 white ProBEAM® LEDs showcase a smooth white halo that functions as a running light
- 12 center amber LEDs function as the turn signal
- When a turn signal is activated, the white LEDs turn completely off for the entire turn signal cycle
- Aluminum bullet housing: 61 mm D x 76 mm L (2,4" x 3")
- 100% plug-and-play
- Sold in pairs

PARI#	DESCRIPTION
FOR 14-20 CHIEF AND SPRINGFIELD MODELS	
2020-1741	Gloss black





2020-1742

Chrome

DESCRIPTION

DESCRIPTION

Gloss black

Chrome



& MIRRORS

**CABLES** 

**BRAKES** 

TANKS & **OIL FILTERS** 

DASHES & GAUGES

FRAMES & SUSPENSION

**FENDERS** & LICENSE PLATE FRAMES

FOOTRESTS & **FLOORBOARDS** 

WHEELS & AXLES

HARDWARE, **COVERS & GENERAL** 



#### PROBEAM® FRONT/REAR LED TURN SIGNALS

- 24 amber single-intensity turn, automotive-grade LEDs per unit
- Aluminum bullet housing: 61 mm D x 76 mm (2,4" x 3")
- · Available in gloss black or chrome finishes
- Sold in pairs

PART #	DESCRIPTION
FOR 14-20 CHIEF AND SPRINGFIELD MODELS	
2020-1743	Gloss black
2020-1744	Chrome





2020-1283



• 100% plug-and-play front turn signals

ROADMASTER, AND 14-18 CHIEFTAIN MODELS

- T-6061 billet aluminum housings in chrome or gloss black finish
- 15 super-bright White Daytime Running Light (DRL) LEDs per side
- 15 super-bright Amber Turn Signal LEDs per side
- Available with smoke lens

**TURN SIGNALS WITH** 

**DAYTIME RUNNING LIGHTS** 

Available for: 39 mm, 41 mm, 43 mm, 49 mm and 56 mm forks

ullet 24 red single-intensity turn, automotive-grade LEDs per unit

• Aluminum bullet housing: 61 mm D x 76 mm L (2,4" x 3")

FOR 19-20 CHIEFTAIN CLASSIC, 14-20 CHIEF, SPRINGFIELD.

• Sold in pairs

Sold in pairs

2020-1745 2020-1746

PART #

NOTE: Canbus models require adapter PART #2050-0251

PART #	DESCRIPTION	PART #	DESCRIPTION	PART #	DESCRIPTION
GLOSS BLACK		GLOSS BLACK (CONT)		CHROME	
2020-1280	39 mm	2020-1286	49 mm	2020-1283	41 mm
2020-1282	41 mm	2020-1288	56 mm	2020-1285	43 mm
2020-1284	43 mm			2020-1289	56 mm

2020-1280

AUDIO, COMMUNICATION & MOUNTS

**SADDLEBAGS** & LUGGAGE

**SEATS &** SISSY BARS

**EXHAUST** 

FUEL/AIR **SYSTEMS** 

**ENGINE** 

TRANSMISSION & DRIVELINE

> **GASKETS** & SEALS

**ELECTRICAL** 

HANDLEBARS,

CONTROLS & MIRRORS

**CABLES** 

**BRAKES** 

**TANKS & OIL FILTERS** 

> **DASHES** & GAUGES

FRAMES & SUSPENSION

**FENDERS** & LICENSE **PLATE FRAMES** 

FOOTRESTS & **FLOORBOARDS** 

> WHEELS & AXLES

Available in chrome or satin black finish

HARDWARE, **COVERS & GENERAL** 



DESCRIPTION



2040-2008



#### **REAR TURN SIGNAL ADAPTERS**

- Use to mount any turn signals that mount with an 8 mm (5/16") thru hole bolt to the license plate bracket
- CNC-machined billet aluminum construction
- Hard black or chrome-plated finish
- 8 mm (5/16") diameter mounting bolt hole





For 14-19 Indian models (except Scout)







2040-2009

2040-2346

#### **MOUNTING BRACKETS**

**REAR RED LED TURN SIGNALS** 

PART #2050-0260; sold separately

Sold in pairs

2020-1279

For use with Badlands Illuminator module

- Provide hassle-free mounting of Custom Dynamics™ driving lights with 8 mm (5/16") mounting hole
- Designed with a setscrew for secure mounting

PART #

2040-2345

- Allen wrench included
- Fit any 32 mm (1,25") diameter engine guards
- Available in chrome or gloss black
- Sold in pairs

2040-2345

PART #	DESCRIPTION	
2040-2346	Chrome	

#### **TUBE CLAMP** FOR LED BILLET BULLETS

- Rubber inner sleeve protects tube finish
- Setscrew for secure mounting (Allen wrench included)
- 8 mm (5/16") mounting hole
- Sold in pairs

PART #	DESCRIPTION
2040-1908	25,4 mm (1") clamp



DESCRIPTION

Gloss black

#### 

#### **REAR FENDER STRIP LIGHTS**

- Chrome housing has a gentle curve and contains a series of bright red dual-function LEDs
- Strips measure approximately 30,5 cm (12") long
- Plug-and-play wiring installation

**TAILLIGHT TOP TRIM** 

• Durable ABS construction • Simple, peel-and-stick installation via high-strength adhesive

- Install quickly using high-strength 3M<sup>™</sup> VHB<sup>™</sup> adhesive
- Sold in pairs

PART #	DESCRIPTION
2040-1823	For all 14-20 Indian models (except Challenger, Scout, Scout Sixty, Scout Bobber and FTR)



#### 

#### TRUNK LIGHT ACCENT

- Injection-molded ABS accent matches the stock chrome housing
- Brilliant chrome finish
- Installs quickly with high-strength 3M<sup>™</sup> VHB<sup>™</sup> adhesive

PART #	DESCRIPTION
2040-1863	For 15-20 Roadmaster (except Roadmaster
	Classic), 14-20 Chieftain w/ Tour Trunk





DESCRIPTION

FOR 14-20 INDIAN MODELS (EXCEPT SCOUT, FTR, 19-20 CHIEFTAIN, CHIEFTAIN DARK HORSE, CHIEFTAIN LIMITED/ELITE, SPRINGFIELD DARK HORSE AND ROADMASTER DARK HORSE)

2010-1232 2010-1343

Chrome Satin black



- Converts rear turn signals to run-brake-turn
- Works with LEDs or incandescent bulbs
- Ten user-selectable, built-in brake light strobe/flash patterns (user can also select no strobe/flash on brake)
- Ten user-selectable running light intensities allow user to match the running light brightness of turns to center taillight
- Ability to apply brake strobe/flash patterns on center taillight only, rear turns only, or rear turns and center taillight
- Built-in short circuit protection
- Sealed, weather-tight case
- Slim line design: 10,6 cm L x 35,56 mm W x 15 mm H (4,2" x 1,4" x 0,6")

PART NO.	DESCRIPTION
2050-0319	For 19-20 Chieftain Classic, 14-20 Chief, Springfield, and Roadmaster (except 20 Roadmaster), and 14-18 Chieftain, Chieftain models



- 10 user-selectable flash/strobe patterns
- Over-current protection
- Thermal protection
- Built-in short circuit protection

**BRAKE LIGHT FLASHER** 

- Reverse wiring protection
- 84 watts max power rating, 12VDC
- Works with stock Indian LED taillight
- Sealed, weathertight case
- Compact size: 57 mm x 32 mm x 13 mm (2,25" x 1,25" x 0,5")

PART #	DESCRIPTION	
2050-0282	For 19-20 Chieftain Classic, 14-20 Chief, Springfield, and Roadmaster (except 20 Roadmaster), and 14-18 Chieftain, Chieftain models	



#### KURYAKYN®

#### **PASSING LAMP ADAPTER HARNESS**

- Offer easy plug-and-play installation of Kuryakyn Orbit and Phase 7 LED passing lamps
- Eliminate the hassle of cutting and splicing the stock wiring harness
- Sold in pairs

PART #	DESCRIPTION
2120-0935	For 14-20 Chieftain and Roadmaster models with OEM passing lamps



#### MAGIC STROBES™

- Applies brake/strobe pattern to brake light
- Riders can easily select from 10 flash/strobe patterns
- Sleek compact design
- Measures 10,6 cm L x 35,5 mm W x 15 mm H (4,2" x 1,4" x 0,6")

PART # DESCRIPTION	
2050-0322	For 15-20 Scout/Scout-Sixty
2050-0324	For 15-20 Roadmaster



#### PROBEAM® PASSING LAMP ADAPTERS

- Plug-and-play passing lamp adapters are required when installing Custom Dynamics® ProBEAM® 11,5 cm (4,5") LED passing lamps; sold separately, see pages 64-66
- Sold in pairs

PART #	DESCRIPTION
2001-1856	For 19-20 Dark Horse, 18-20 Chieftain Classic, 15-20 Chief
	Vintage, Roadmaster and Springfield, and 15-18 Chieftain,
	Chieftain Dark Horse and Chieftain Limited models





#### **CANBUS MODULE**

- Requires no cutting, splicing or soldering
- Prevents damage to your factory wiring
- Plug-n-play installation
- Allows CANbus signal to work with trailer lights
- Works with Rivco trailer wiring components

PART #	DESCRIPTION
3902-0194	For all 14-19 Indian models (except Scout, FTR)

All part numbers in BLUE are new for 2020.

WINDSHIELDS & FAIRINGS

AUDIO, COMMUNICATION & MOUNTS

**SADDLEBAGS** & LUGGAGE

**SEATS &** SISSY BARS

**EXHAUST** 

FUEL/AIR SYSTEMS

**ENGINE** 

TRANSMISSION & DRIVELINE

**GASKETS** & SEALS

**ELECTRICAL** 

HANDLEBARS, CONTROLS & MIRRORS

**CABLES** 

**BRAKES** 

TANKS & **OIL FILTERS** 

DASHES & GAUGES

FRAMES &

SUSPENSION

**FENDERS** & LICENSE **PLATE FRAMES** 

FOOTRESTS & **FLOORBOARDS** 

WHEELS & AXLES

AUDIO, COMMUNICATION & MOUNTS

**SADDLEBAGS** & LUGGAGE

**SEATS &** SISSY BARS

**EXHAUST** 

FUEL/AIR

SYSTEMS

**ENGINE** 

TRANSMISSION & DRIVELINE

> **GASKETS** & SEALS

**ELECTRICAL** 

HANDLEBARS,

CONTROLS

& MIRRORS

**CABLES** 

**BRAKES** 

#### HIGH-INTENSITY LED BULBS


- Direct replacement for incandescent bulbs
- Produce a brighter, more intense light output with the benefit of low current draw, longer lifespan and resistance to vibration

2060-0618

Sold each

NOTE: Load equalizer may be required on pre-CAN-bus models.

PART #	DESCRIPTION
1157/BAY15D STYLE	
2060-0618 <sup>1</sup>	White/amber
2060-0619	Red/red
2060-0620	Amber/amber







DESCRIPTION

Red/red 2060-0622 <sup>1</sup> For use in CAN-bus H-D models only.

3157/W2,5x16DQ STYLE



2060-0654

#### **LED BULBS**

- Clear bulbs with 6 ultra-bright LED chips for maximum illumination
- Low heat, won't melt lens
- Low voltage draw
- High shock and vibration resistance
- Sold each

PART # DESCRIPTION	
2060-0654	W/ 1157/BAY15D base
2060-0655	W/ 3157/W2,5x16DQ base



#### **881 LED FOG LIGHT BULB**

- 6000°K color temp creates a brighter and whiter light than halogen bulbs
- 1.500 lumens
- 30W, 2,5 Amps
- Sold each

PART #	DESCRIPTION	
2060-0712	881 LED fog light bulb	

## **TANKS & OIL FILTERS**

**DASHES** & GAUGES

FRAMES & SUSPENSION

**FENDERS** & LICENSE **PLATE FRAMES** 

FOOTRESTS & **FLOORBOARDS** 

> WHEELS & AXLES

HARDWARE, COVERS & GENERAL





- High-powered Z ES LEDs
- Dual alloy heat sink and thermal-resistant LEDs allow for consistent operating temperatures and longer life
- Plug-and-play
- Adjustable base
- Sold each

PART #	STYLE	POWER CONSUMPTION	COLOR TEMPERATURE
2060-0613	H11	25W	6,000K
2060-0614	H7	25W	6,000K
2060-0615	H4	25W	6,000K
-			



#### **LED REPLACEMENT FOR H8 BULBS**

- Replaces Indian H8 bulbs
- 1700 lumens of total output (850 per bulb)
- Intense white light rated at 6000 Kelvin
- Plug-n-play installation using factory bulb housing
- Sold as pair

PART #	DESCRIPTION
2060-0627	H8 replacement bulbs

All part numbers in BLUE are new for 2020.

2060-0615



#### **KLIP HANGER HANDLEBAR KITS**

- The ultimate in rider personal adjustment and fit
- Innovative "Klamps" allow the control/grip portions of the handlebar to be adjusted in several directions to allow the rider to find that perfect fit
- Included handlebars manufactured from DOM tubing, clamps machined from 6061 billet aluminum, chrome hardware, polished aluminum domed bar end plugs
- 25,4" diameter (1")
- Bars are drilled and slotted for internal wiring and work with heated grips
- Bar ends are slotted for throttle-by-wire option

PART # DESCRIPTION		
FOR 15-20 SCOUT/SCOUT SIXTY		
0601-3426	12,5 cm (5") Chrome/chrome	
0601-3427	12,5 cm (5") Black/chrome	
0601-3425	12,5 cm (5") Black/black	
0601-3423	25,5 cm (10") Chrome/chrome	
0601-3424	25,5 cm (10") Black/chrome	
0601-3422	25,5 cm (10") Black/black	



Black/Chrome

• Fully knurled center section (riser clamp area) for use with stock riser clamp set-up

PART #	DESCRIPTION
FOR 14-16 CHIEFTAIN/ROADMASTER	
0601-3254	30,5 cm (12") Chrome/chrome
0601-3255	30,5 cm (12") Black/chrome
0601-3253	30,5 cm (12") Black/black
FOR 15-18 DARK HORSE	
0601-3869	35,5 cm (14") Chrome/chrome
0601-3868	35,5 cm (14") Black/black





#### **PRAIRIE HANDLEBAR FIT KITS**

- Combine traditional beach bar styling with a more comfortable, relaxed cruising position
- Wider and lower than the stock bars on your Indian Chief Classic or Vintage, with 76,2 mm (3") more pullback for reduced reach to the handgrips and controls
- Easy to replace your stock bars by including necessary cables in the convenient Prairie Bar Fit Kit
- Available in chrome or black; cables are black in both kits

PART #	DESCRIPTION	END RISE	WIDTH	CENTER WIDTH	PULLBACK	DIAMETER	
FOR 15-18 CHIEF CLASSIC AND CHIEF VINTAGE							
0601-3130	Chrome	20,5 cm (8")	94 cm (37")	20,5 cm (8")	35,5 cm (14")	32 mm (1,25")	
0601-3131	Black	20,5 cm (8")	94 cm (37")	20,5 cm (8")	35,5 cm (14")	32 mm (1,25")	

All part numbers in **BLUE** are new for 2020.

WINDSHIELDS & FAIRINGS

AUDIO, COMMUNICATION & MOUNTS

SADDLEBAGS & LUGGAGE

SEATS & SISSY BARS

**EXHAUST** 

FUEL/AIR SYSTEMS

ENGINE

TRANSMISSION & DRIVELINE

GASKETS & SEALS

**ELECTRICAL** 

LIGHTING

HANDLEBARS, Controls & Mirrors

**CABLES** 

BRAKES

TANKS & OIL FILTERS

DASHES & GAUGES

FRAMES & SUSPENSION

FENDERS & LICENSE PLATE FRAMES

FOOTRESTS & FLOORBOARDS

WHEELS & AXLES

0601-3131

AUDIO, COMMUNICATION & MOUNTS

**SADDLEBAGS** & LUGGAGE

**SEATS &** SISSY BARS

**EXHAUST** 

FUEL/AIR SYSTEMS

**ENGINE** 

TRANSMISSION & DRIVELINE

> **GASKETS & SEALS**

**ELECTRICAL** 

LIGHTING

HANDLEBARS, CONTROLS & MIRRORS

**CABLES** 

**BRAKES** 

**TANKS & OIL FILTERS** 

**DASHES** & GAUGES

FRAMES & SUSPENSION

**FENDERS** & LICENSE **PLATE FRAMES** 

FOOTRESTS & **FLOORBOARDS** 


> WHEELS & AXLES

HARDWARE, COVERS & GENERAL



- rider's wrists/arms outward when compared to stock

PART #	DESCRIPTION	END RISE	WIDTH	CENTER WIDTH	PULLBACK	DIAMETER	
FOR 15-20 SCOUT/SCOUT SIXTY							
0601-3593	Chrome	76 mm (3")	89 cm (35")	20,5 cm (8")	20,5 cm (8")	20,5 cm (1")	
0601-3592	Black	76 mm (3")	89 cm (35")	20,5 cm (8")	20,5 cm (8")	20,5 cm (1")	



DESCRIPTION PART # RISE FOR 18-20 CHIEFTAIN/ROADMASTER MODELS 0601-4843 Powdercoated black +20,5 cm (8") 0601-4842 +20,5 cm (8") Chrome 0601-4156 Powdercoated black +10 cm (4") 0601-4155 Chrome +10 cm (4")

PAKI#	AKI# DESCRIPTION		
FOR 14-17 CHIEFTA	NIN/ROADMASTER MODELS		
0601-3730	Powdercoated black	+10 cm (4")	
0601-3731	Chrome	+10 cm (4")	

#### 32 MM (11/4") V-LINE HANDLEBARS

- Seamless DOM mild steel construction with black powdercoated finish
- 22 mm (7/8") grip and clamping area, drilled for internal wiring and notched for TBW

PART # DESCRIPTION 0601-3056 For 15-20 Scout/Scout Sixty, 18-20 Scout Bobber

0601-3056

0601-4467



#### 32 MM (1,25") TWIN PEAKS HANDLEBARS

- Designed for use with stock cables, grips and handlebar clamp
- Drilled for internal wiring
- Available in chrome or gloss black powdercoat

CHROME	BLACK	RISE	END RISE	WIDTH	CENTER WIDTH	PULLBACK
FOR 15-20 SCOU	T MODELS					
0601-4466	0601-4467	14,5 cm (5,75")	16,5 cm (6,5")	86 cm (34")	20 cm (7,5")	13 cm (5")

0601-4466



#### **50,8 MM (2") PIVOTING BAR RISERS**

- 50,8 mm (2") of rise
- 32 mm (11/4") stem
- Accept 32 mm (11/4") handlebar
- Bring the stock handlebar location back toward the rider by approximately 50,8 mm (2")
- These risers are a great option for riders who want to get more upright in the seat and/or get weight off of their arms, neck, and shoulders
- Work with stock cables on the Indian Chieftain/Roadmaster



- Riser positioning will be limited by the large OEM fairing assembly
- Black anodized finish

NOTE: Will not work on 17-20 models with Ride Command. US Patent #6,920,806.

PART #	DESCRIPTION
0602-0908	For 12-20 Chieftain/Roadmaster









EXHAUST

**SECTION 12** 

WINDSHIELDS

AUDIO, COMMUNICATION & MOUNTS

**SADDLEBAGS** 

& LUGGAGE

**SEATS &** 

SISSY BARS

& FAIRINGS

FUEL/AIR SYSTEMS

ENGINE

TRANSMISSION & DRIVELINE

GASKETS & SEALS

ELECTRICAL

LIGHTING

HANDLEBARS, CONTROLS & MIRRORS

CABLES

BRAKES

TANKS & OIL FILTERS

DASHES & GAUGES

FRAMES & SUSPENSION

FENDERS & LICENSE PLATE FRAMES

FOOTRESTS & FLOORBOARDS

WHEELS & AXLES

1731-0615

HARDWARE, COVERS & GENERAL

#### FRONT BRAKE MASTER CYLINDER COVERS

- CNC-machined from 6061 billet aluminum
- Mounting hardware included

FOR 15-20 SCOUT					
PART #	DESCRIPTION	PART #	DESCRIPTION	PART #	DESCRIPTION
FINNED		SMOOTH		WARRIOR	
0610-1965	Black anodized	0610-1968	Black anodized	0610-1970	Black anodized
0610-1966	Black anodized/silver	0610-1969	Chrome	0610-1971	Chrome
0610-1967	Chrome			_	









#### **REAR MASTER CYLINDER COVERS**

- CNC-machined from 6061 billet aluminum
- Mounting hardware included
- Easy installation

FOR 15-20 SCOUT			
PART #	DESCRIPTION	PART #	DESCRIPTION
FINNED		SMOOTH (CONT)	
1731-0576	Black anodized	1731-0580	Chrome
1731-0577	Black anodized/silver	WARRIOR	
1731-0578	Chrome	1731-0581	Black anodized
SMOOTH		1731-0582	Chrome
1731-0579	Black anodized		

1731-0614

#### KURYAKYNW

#### **REAR MASTER CYLINDER COVERS**

- Direct replacement for the OEM reservoir cap, with the additional benefit of covering the rear master cylinder and sleeve for an ultra-clean look
- Easy, two-bolt installation
- Durable, die-cast aluminum construction
- $\bullet$  Available in chrome or satin black finish

PART #	DESCRIPTION	PART #	DESCRIPTION
FOR 14-17 INDIAN MODELS (EXCEPT SCOUT, FTR)		FOR 14-17 INDIAN MODELS (EXCEPT SCOUT, FTR) (CONT)	
1731-0614	Chrome	1731-0615	Satin black

**SECTION 12** 

WINDSHIELDS & FAIRINGS

AUDIO, COMMUNICATION & MOUNTS

SADDLEBAGS & LUGGAGE

SEATS & SISSY BARS

EXHAUST

FUEL/AIR Systems

ENGINE

TRANSMISSION & DRIVELINE

> GASKETS & SEALS

**ELECTRICAL** 

LIGHTING

HANDLEBARS, CONTROLS & MIRRORS

CABLES

BRAKES

TANKS & OIL FILTERS

DASHES & GAUGES

FRAMES & SUSPENSION

FENDERS & LICENSE PLATE FRAMES

FOOTRESTS & FLOORBOARDS

WHEELS & AXLES

HARDWARE, COVERS & GENERAL



#### **CLUTCH AND BRAKE LEVERS**

- CNC-machined from 6061 billet aluminum with a chrome-plated or black anodized finish
- Finger indents for a comfortable grip
- Uses stock mounting hardware
- Sold each

PART #	DESCRIPTION
CLUTCH LEVERS FOR 15-20 SCOUT/SCOUT SIXTY/S (REPL. OEM #5139545/1021514-658)	SCOUT BOBBER
0613-1356	Black
0613-1357	Chrome

PART #	DESCRIPTION
BRAKE LEVERS FOR 15-16 SCOUT/SCOUT SIXTY (REPL. OEM #2205842/2205843)	
0614-1112	Black
0614-1113	Chrome
	"



#### PSR

#### **ADJUSTABLE LEVERS AND SETS**

- Easily adjust lever to bar reach for individual riders (limited inward adjustment)
- CNC-machined from high quality aluminum
- Available in black, chrome or contrast black
- Lever sets sold in pairs; replacement levers sold each

DESCRIPTION	LEVER SET	REPL. CLUTCH LEVER	REPL. BRAKE LEVER
FOR 18-20 CHIEF/C	HIEFTAIN, SP	RINGFIELD, ROADMAST	ER
Anthem, chrome	0610-2140	0613-1859	0614-1571
Anthem, black	0610-2141	0613-1860	0614-1572
Anthem, contrast	0610-2142	0613-1861	0614-1573
Journey, chrome	0610-2135	0613-1854	0614-1566
lourney black	0610-2136	0613-1855	0614-1567



DESCRIPTION	LEVER SET	REPL. CLUTCH LEVER	REPL. BRAKE LEVER
FOR 17-20 SCOUT/9	SCOUT SIXTY,	18-20 SCOUT BOBBER	
Anthem, chrome	0610-2137	0613-1856	0614-1568
Anthem, black	0610-2138	0613-1857	0614-1569
Anthem, contrast	0610-2139	0613-1858	0614-1570
Journey, chrome	0610-2133	0613-1852	0614-1564
Journey, black	0610-2134	0613-1853	0614-1565





0310-2103

#### 

#### **PHANTOM LEVERS**

- Feature a sculpted concave design that offers maximum leverage when engaging the clutch or front brake
- Constructed from A380 aluminum
- Direct replacement for stock with easy installation
- Dished design provides leverage for any sized hands to effortlessly actuate the clutch or front brake
- Available in chrome or gloss black finish

PARI#	DESCRIPTION
FOR 18-20 INDIAN MODELS (EXCEPT SCOUT, FTR)	
0610-2105	Chrome
0610-2106	Gloss black



PART #	DESCRIPTION
FOR 14-17 INDIAN MODELS (EXCEPT SCOUT)	
0610-2103	Chrome
0610-2104	Gloss black



#### **FRINGED LEATHER GRIP COVERS**

- Black leather grip covers with 30,5 cm (12") L fringe for grips on 25,4 mm (1") bars
- Available for foam- or rubber-covered grips
- Matching lever covers also available (PART #DS-243062; sold separately)

FRINGED LEATHER LEVER COVERS

Covers are a good match with our grip covers

PART #S DS-243060 and DS-243061

Sold in pairs

PART #

DS-243062

• Black leather lever covers feature 30,5 cm (12") L fringe

• Fit any of the larger, cruiser-style replacement levers

• Sold in pairs; grips not included

PARI#	DESCRIPTION
DS-243060	Grip covers for rubber grips



PART #	DESCRIPTION
DS-243061	Grip covers for foam grips



#### 

#### ISO®-GRIPS

- Combine style and comfort in a soft, non-slip surface that dampens handlebar vibrations
- Recessed area between ISO®-Pads allows cooling airflow in warm weather
- Knurled accent ring adds a touch of class
- Sold in pairs

 $\label{eq:NOTE:Not compatible with bar-end weights.}$ 

NOTE: Not compatible with OEM heated grips where heat element is in the grips.

PART #	DESCRIPTION
0630-1464	For 14-17 Chief Classic, Chieftain, Dark



DESCRIPTION

Fringed leather covers

#### KURYAKYN®

#### **SPEAR GRIPS**

- Grip housings are cast aluminum with a chrome-plated finish
- Embedded, soft EPDM rubber inserts provide sure grip in all conditions, reduce vibration and allow airflow
- Sold in pairs

PART #

0630-1823

NOTE: Not compatible with OEM heated grips where heat element is in the grips.

0630-1867

CHROME/BLACK PART #	BLACK PART #	FITS MODEL
0630-1839	0630-1867	For 14-17 Chief Classic/Chieftain/Dark Horse/Springfield/Vintage
0630-1840	0630-1868	For 15-20 Scout

#### **KURYAKYN**

#### **GLOSS BLACK KINETIC GRIPS**

 Designed to keep moving forward with the latest in styling and vibration-isolating technology

- Aluminum body and EPDM rubber to help ride with less fatigue and more control in a modern design
- Sold in pairs

**DESCRIPTION**For 15-20 Scout models

All part numbers in BLUE are new for 2020.



**SECTION 12** 

WINDSHIELDS & FAIRINGS

AUDIO, COMMUNICATION & MOUNTS

SADDLEBAGS & LUGGAGE

SEATS & SISSY BARS

EXHAUST

FUEL/AIR SYSTEMS

ENGINE

TRANSMISSION & DRIVELINE

GASKETS & SEALS

ELECTRICAL

LIGHTING

HANDLEBARS, CONTROLS & MIRRORS

CABLES

BRAKES

TANKS & OIL FILTERS

DASHES & GAUGES

FRAMES & SUSPENSION

FENDERS & LICENSE PLATE FRAMES

FOOTRESTS & FLOORBOARDS

WHEELS & AXLES

AUDIO, COMMUNICATION & MOUNTS

**SADDLEBAGS** 

& LUGGAGE

**SEATS &** 

**EXHAUST** 

FUEL/AIR SYSTEMS

**ENGINE** 

SISSY BARS

### 

#### **THRESHER GRIPS**

- Combine a soft, shark tooth-inspired, knurled rubber texture with an ergonomic profile that contours to the shape of your hands for unbeatable comfort and control
- Features a wider diameter for thumb, index and middle fingers and a tapered outer profile for ring and pinky
- Premium, durable EPDM rubber compound will not harden, crack or wear over time and provides an ultra-soft, "cushiony" feel for all-day vibration-dampening comfort

 Assembled with OEM-specific throttle tube and feature a "glueless" clutch grip offering easy installation or removal for handlebar swaps

- Available in chrome or satin black with aluminum trim
- Sold in pairs

0630-2371

PART #	DESCRIPTION
FOR 18-20 CHIEF CLASSIC, CHIEFTAIN, DARK HORSE, SPRINGFIELD AND VINTAGE MODELS	
0630-2543	Chrome
0630-2544	Satin black
FOR 14-17 CHIEF CLASSIC, CHIEFTAIN, DARK HORSE, SPRINGFIELD AND VINTAGE MODELS	
0630-2315	Chrome
0630-2371	Satin black

PART #	DESCRIPTION	
FOR 15-20 SCOUT/SCOUT SIXTY/BOBBER MODELS		
0630-2541	Chrome	
0630-2542	Satin black	
FOR UNIVERSAL APPLICATIONS W/ 25,4 MM (1") HANDLEBARS		
0630-2316	Chrome	
0630-2407	Satin black	
FOR UNIVERSAL APPLICATIONS W/ 22 MM (7/8") HANDLEBARS		
0630-2317	Chrome	
0630-2374	Satin black	

#### TRANSMISSION & DRIVELINE

**GASKETS** & SEALS

ELECTRICAL

LIGHTING

**HANDLEBARS** CONTROLS & MIRRORS

**CABLES** 

**BRAKES** 

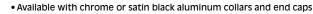
**TANKS & OIL FILTERS** 

KU	RY	AK	YN	K
----	----	----	----	---

#### **UNIVERSAL HEX GRIPS**

- Contoured to fit perfectly in your hands for unbeatable comfort
- Ergonomic design features a widened diameter for thumb, index, and middle fingers, and a tapered outer profile for ring and pinky fingers to match the natural shape of your hands
- Premium, durable EPDM rubber compound will not harden, crack or wear over time and provides an ultra soft, cushiony feel for all-day vibration dampening comfort
- Combination of smooth and "hex" shaped embossed rubber provides amazing grip and distinct styling

PART #	DESCRIPTION
FOR 25,4 MM (1") HANDLEBARS	
0630-2364	Chrome
0630-2365	Satin black



- Feature bar-mounted end caps that can be easily replaced with bar end mirrors or weights
- Sold in pairs

0630-2364

NOTE: Throttle sleeve not included.

0630-2093

PART #	DESCRIPTION
FOR 22 MM (7/8") HANDLEBARS	
0630-2366	Chrome
0630-2367	Satin black

# **KURYAKYN**

**DASHES** & GAUGES

FRAMES &

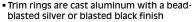
**FENDERS** 

& LICENSE **PLATE FRAMES** 

SUSPENSION

- Grips have MX styling for a thin profile and aggressive look
- Grip housings are cast aluminum
- Soft, durable premium EPDM rubber grip compound inserts

PART #	DESCRIPTION
FOR 15-20 SCOUT, SCOUT SIXTY MODELS	
0630-2093	Black



Sold in pairs

PART # DESCRIPTION FOR 15-20 SCOUT, SCOUT SIXTY MODELS (CONT) Silver 0630-2094

FOOTRESTS & **FLOORBOARDS** 

WHEELS & AXLES

HARDWARE, **COVERS & GENERAL** 

# **V-LINE GRIPS**

PART #

0630-1875

**RIOT GRIPS** 

- Contoured and feature rubber inserts for maximum comfort and superior grip
- Available in chrome or gloss black powdercoated finish with remachined accents

FOR 15-20 SCOUT, SCOUT SIXTY



Gloss black w/ remachined accents







0630-2094

DESCRIPTION FOR 15-20 SCOUT, SCOUT SIXTY (CONT) 0630-1876 Chrome





• Feature ergonomic seamless rubber grip technology

 A special core bar creates air pockets inside the grip body which dampens vibrations

 Billet aluminum end caps and collars

PART # DESCRIPTION

FOR 18-20 INDIAN CHIEF VINTAGE, SPRINGFIELD,
CHIEFTAIN, AND ROADMASTER

0630-2565 3-ring, chrome

0630-2568 3-ring, black anodized

0630-2567 Spike, chrome

• Fit 25.4 mm (1") handlebars

Available with chrome or black anodized finishes

Sold in pairs

Matching pegs sold separately

PART #	DESCRIPTION	
FOR 18-20 INDIAN CHIEF VINTAGE, SPRINGFIELD, CHIEFTAIN, AND ROADMASTER (CONT)		
0630-2570	Spike, black anodized	
0630-2566	3-ring, chrome w/ throttle boss	
0630-2569	3-ring, black anodized w/ throttle boss	

0630-2574

CUSTOM CONTOUR GRIPS

• Manufactured with Kraton® rubber

 Features a very soft serrated texture to help hang on to your bike

• Finished with 6061 billet aluminum end caps and collars

Sold in pairs

PART # DESCRIPTION

FOR 18-20 INDIAN CHIEF VINTAGE, SPRINGFIELD,
CHIEFTAIN, AND ROADMASTER

0630-2571 Custom contour, chrome
0630-2573 Custom contour, anodized

PART # DESCRIPTION
FOR 18-20 INDIAN CHIEF VINTAGE, SPRINGFIELD,
CHIEFTAIN, AND ROADMASTER (CONT)

0630-2572 Custom contour spike, chrome
0630-2574 Custom contour spike, anodized

0630-2577

#### **MEMORY FOAM GRIPS**

- The softest, most durable, chemical resistant grips on the market today
- A true vibration dampening grip
- Available in small, medium and large diameters; all have 11,7 cm (4,600") inside length
- Chrome and black anodized aluminum ends
- Sold in pairs

PART # DESCRIPTION FOR 18-20 INDIAN CHIEF VINTAGE, SPRINGFIELD, CHIEFTAIN, AND ROADMASTER, SMALL 32 MM ( $1^{1}/_{2}$ ") DIAMETER

0630-2577 Round, chrome

PART # DESCRIPTION

FOR 18-20 INDIAN CHIEF VINTAGE, SPRINGFIELD, CHIEFTAIN,
AND ROADMASTER, SMALL 32 MM (1<sup>1</sup>/<sub>2</sub>") DIAMETER (CONT)

0630-2578 Round, black anodized

All part numbers in **BLUE** are new for 2020.

WINDSHIELDS & FAIRINGS

AUDIO, COMMUNICATION & MOUNTS

SADDLEBAGS & LUGGAGE

SEATS & SISSY BARS

EXHAUST

FUEL/AIR SYSTEMS

ENGINE

TRANSMISSION & DRIVELINE

GASKETS & SEALS

ELECTRICAL

LIGHTING

HANDLEBARS, CONTROLS & MIRRORS

**CABLES** 

BRAKES

TANKS & OIL FILTERS

DASHES & GAUGES

FRAMES & SUSPENSION

FENDERS & LICENSE PLATE FRAMES

FOOTRESTS & FLOORBOARDS

WHEELS & AXLES

AUDIO, COMMUNICATION & MOUNTS

**SADDLEBAGS** & LUGGAGE

**SEATS &** SISSY BARS

**EXHAUST** 

FUEL/AIR

**SYSTEMS** 

- Ergonomic grip
  - Soft, gel rubber

**GEL GRIPS** 

- Tacky, rubber feel
- Vibration dampening
- Billet aluminum ends

PART # DESCRIPTION FOR 18-20 INDIAN CHIEF VINTAGE, SPRINGFIELD, CHIEFTAIN, AND ROADMASTER 0630-2576 3-ring, chrome 0630-2575 3-ring, black anodized

0630-2576 0630-1511 PART # DESCRIPTION

FOR ALL 14-17 INDIAN MODELS (EXCEPT SCOUT) 0630-1510 Chrome 0630-1511 Black anodized

**ENGINE** 

TRANSMISSION & DRIVELINE

> **GASKETS** & SEALS

**ELECTRICAL** 

LIGHTING

**HANDLEBARS** CONTROLS

& MIRRORS **CABLES** 

**BRAKES** 

**TANKS & OIL FILTERS** 

**DASHES** & GAUGES

FRAMES & SUSPENSION

**FENDERS** & LICENSE **PLATE FRAMES** 

FOOTRESTS & **FLOORBOARDS** 

WHEELS

HARDWARE, **COVERS &** GENERAL

& AXLES



DESCRIPTION



AIR CUSHIONED HEATED AND NON-HEATED GRIPS

\*\*\*AVON#

• Available in chrome or black anodized design with or without throttle boss

FOR ALL 14-17 CHIEFTAIN MODELS (CONT)		
PART #	DESCRIPTION	
HEATED (CONT)		
0631-0223	3-ring, chrome w/ throttle boss	
0631-0226	3-ring, black-anodized w/ throttle boss	
FOR 15-20 SCOUT MODELS		
HEATED		
0631-0212	3-ring, chrome	
0631-0215	3-ring, black-anodized	
0631-0217	Spike, black-anodized	
0631-0214	Spike, chrome	
0631-0213	3-ring, chrome w/ throttle boss	
0631-0216	3-ring, black-anodized w/ throttle boss	

#### **NON-HEATED** 3-ring, chrome 0630-1496 0630-1502 3-ring, black-anodized 0630-1504 Spike, black-anodized 0630-1497 3-ring, chrome w/ throttle boss 3-ring, black-anodized w/ throttle boss 0630-1503 0630-1505 Excalibur, black-anodized **HEATED** 0631-0222 3-ring, chrome 0631-0225 3-ring, black-anodized 0631-0224 Spike, chrome 0631-0227 Spike, black-anodized

• Feature billet end caps and rings with ergonomic

Designed with a very soft, tacky and durable material

Avon seamless rubber grip technology

FOR ALL 14-17 CHIEFTAIN MODELS

PART #



#### **CUSTOM CONTOUR HEATED GRIPS**

- Feature 6061 billet end caps and collars
- Designed with a very soft, tacky and durable Kraton rubber construction

PART #	DESCRIPTION
FOR ALL 14-17 CHIEFTAIN MODELS	
0631-0228	Chrome
0631-0229	Black anodized
0631-0230	Spike, chrome
0631-0231	Spike, black anodized

- Fit 25,4 mm (1") handlebars
- Available in chrome or black anodized design
- Sold in pairs

PART #	DESCRIPTION
FOR 15-20 SCOUT MODELS	
0631-0218	Chrome
0631-0219	Black anodized
0631-0220	Spike, chrome
0631-0221	Spike, black anodized



DESCRIPTION

FTR)

For 14-20 Indian models (except Scout,

#### **KURYAKYN**

#### **MECHANICAL CRUISE ASSIST**

- Looks like a bar end weight
- Spring-loaded tensioner inside holds the throttle in position once you set it with your little finger
- Easy throttle shut-down just roll the throttle forward to disengage
- Optional matching clutch bar end weight available separately
- For use with OEM or Kuryakyn ISO®, Flame or Transformer grips NOTE: Proper installation may require cutting a 15,9 mm (5/8") hole in the end of your OEM grip. Handlebars must have open ends.

PART #	DESCRIPTION
FOR USE W/ 22 MM (7/8") or 25,4 MM (1") DIA. HANDLEBARS W/ OPEN ENDS	
0634-0197	Cruise assist
0634-0198	Clutch bar end weight



#### **HAND GUARDS**

 Plug-n-play PART #

2120-0892

• Stylish wind protection for your hands

• 61 cm (24") wire harness extension

- Mounts are E-coated aluminum, guards are rubber-isolated
- Made of aircraft-grade Lucite® in black opaque
- Comes with black mounting

DESCRIPTION
For 15-20 Scout
For 16-20 Scout Sixty



PART #	DESCRIPTION
0635-1577	For 19-20 Scout Bobber





#### KURYAKYN®

#### **HEAVY INDUSTRY CUSTOM MIRRORS**

- Mirror heads measure approximately 15 cm W x 7,5 cm L (6" x 3")
- Mirror stems measure 15 cm L (6"); position the mirror approximately 9 cm (4") above and 13 cm  $(5^{1}/_{2}")$  outward from the mirror mount

PART #	DESCRIPTION
0640-1089	Chrome w/ chrome accents
0640-1090	Satin black w/ satin black accents

- Mounting hardware included
- Sold in pairs

NOTE: Not compatible with Kuryakyn handlebar dress up kits.

PART #	DESCRIPTION
0640-1091	Chrome w/ satin black accents
0640-1092	Satin black w/ chrome accents

#### KURYAKYN®

#### TRIDENT BAR-END MIRROR

- Transform the look of your handlebars and move the mirrors to a wider, more useful position
- For use with 22 mm (7/8") or 25,4 mm (1") diameter hollow handlebars
- Sold each

NOTE: Proper installation requires cutting or drilling a 15,9 mm (5/8") hole in the end of the OEM grips. Proper installation requires 22 mm (7/8") or 25,4 mm (1") diameter handlebars with open ends. Not compatible with Kuryakyn chrome-style Throttle Bosses that screw to the end of the Kuryakyn grips or other grip end accessories or bar end weights. Not suggested for Buckhorn-style handlebars.



PART #	DESCRIPTION
0640-0663	Trident bar-end mirror
	'

All part numbers in BLUE are new for 2020.

WINDSHIELDS & FAIRINGS

AUDIO, COMMUNICATION & MOUNTS

0634-0198

**SADDLEBAGS** & LUGGAGE

**SEATS &** SISSY BARS

**EXHAUST** 

FUEL/AIR SYSTEMS

**ENGINE** 

TRANSMISSION & DRIVELINE

**GASKETS** & SEALS

**ELECTRICAL** 

LIGHTING

HANDLEBARS, CONTROLS & MIRRORS

**CABLES** 

**BRAKES** 

TANKS & **OIL FILTERS** 

DASHES & GAUGES

FRAMES &

SUSPENSION **FENDERS** 

& LICENSE **PLATE FRAMES** 

FOOTRESTS & **FLOORBOARDS** 

WHEELS & AXLES

AUDIO, COMMUNICATION & MOUNTS

SADDLEBAGS & LUGGAGE

SEATS & SISSY BARS

EXHAUST

FUEL/AIR SYSTEMS

ENGINE

TRANSMISSION & DRIVELINE

> GASKETS & SEALS

ELECTRICAL

LIGHTING

HANDLEBARS, CONTROLS & MIRRORS

CABLES

BRAKES

TANKS & OIL FILTERS

DASHES & GAUGES

FRAMES &

SUSPENSION

FENDERS & LICENSE PLATE FRAMES

FOOTRESTS & FLOORBOARDS

WHEELS & AXLES

HARDWARE, COVERS & GENERAL

#### 



#### **HEX MIRRORS**

- Striking display of fit, finish and functionality
- Wide, angular mirror heads offer excellent field of vision and are accented by smooth, beveled edges for a clean, custom look
- Machined stainless steel ball and nylon socket provide smooth pivoting for easy adjustability and secure positioning
- Mirror head measures: 14 cm x 8,9 cm (51/2" x 31/2")

PART #	DESCRIPTION
0640-1369	Chrome

- Mirror stems position heads 11,5 cm (4<sup>1</sup>/<sub>2</sub>") out and 7,6 cm (3") above mounting location
- Die-cast aluminum construction offered in chrome or satin black
- Sold in pairs

PART #	DESCRIPTION
0640-1370	Satin black



#### **PHANTOM MIRRORS**

- Aggressive angular design for a true custom appearance without sacrificing rear-view vision
- Mirror heads and stems are made from premium forged aluminum, with a machined stainless steel ball and nylon socket that provide smooth pivoting for easy adjustability and secure positioning
- Convex mirror glass provides larger field of vision
- Mirror heads measure 70 mm  $(2^3/4^n)$  tall x 12 cm  $(4^3/4^n)$  wide
- Direct replacement for H-D applications

PART #	DESCRIPTION
0640-1313	Chrome

- Requires 70 mm  $(2^3/4^n)$  depth x 16 mm  $(5/8^n)$  of open bar end
- Compatible with OEM or Kurvakyn grips
- Available in chrome or black anodized gloss black finish
- Sold in pairs

PART #	DESCRIPTION
0640-1314	Gloss black



#### PHANTOM BAR-END MIRRORS

- Aggressive design widens rear-view visibility and incorporates convex glass for a greater field of vision
- Made from premium forged aluminum, with a machined stainless steel ball and nylon socket that provide smooth pivoting for easy adjustability and secure positioning
- Convex mirror glass provides larger field of vision
- Mirror heads measure 70 mm tall x 12 cm wide  $(2^3/4^{\prime\prime} \times 4^3/4^{\prime\prime})$
- $\bullet$  Fit 25,4 mm or 22 mm (1" or  $^{7}/_{8}$ ") handlebars with hollow bar ends

PART #	DESCRIPTION
0640-1311	Chrome

- Requires 70 mm ( $2^3/4^n$ ) depth x 16 mm ( $5/8^n$ ) of open bar end)
- $\bullet$  Compatible with OEM or Kuryakyn grips
- Available in chrome or black anodized gloss black finish
- Sold in pairs

PART #	DESCRIPTION
0640-1312	Gloss black

#### RAISED MIRROR ADAPTERS

- Provide a raised mirror mount location when mounting Kuryakyn mirrors
- Raise mirror mounting position approximately 38 mm (1<sup>1</sup>/<sub>2</sub>")
- Allow clearance from brake master cylinder and greatly improve visibility
- PART # DESCRIPTION
  0641-0178 Stainless steel
- Quality stainless steel construction
- Fit all Indian models
- Sold in pairs





·0178 0641-0213

PART # DESCRIPTION
0641-0213 Satin black

AUDIO, COMMUNICATION & MOUNTS

**SADDLEBAGS** & LUGGAGE

**SEATS &** SISSY BARS

**EXHAUST** 

FUEL/AIR SYSTEMS

**ENGINE** 

TRANSMISSION & DRIVELINE

**GASKETS** & SEALS

**ELECTRICAL** 

LIGHTING

HANDLEBARS, CONTROLS & MIRRORS

**CABLES** 

**BRAKES** 

TANKS & **OIL FILTERS** 

DASHES & GAUGES

FRAMES & SUSPENSION

**FENDERS** & LICENSE **PLATE FRAMES** 

FOOTRESTS & **FLOORBOARDS** 

WHEELS & AXLES

HARDWARE, COVERS & GENERAL



#### **BRAIDED HIGH-EFFICIENCY CLUTCH CABLES**

- The Industry's highest-quality braid available in two color choices to complement your bike; Sterling Chromite II® or Black Pearl braided with black wire
- Braid color and weave match on all Magnum control cables and brake lines
- Coated with a non-yellowing, crystal-clear outer jacket for exceptional protection against scuffing paint or chrome
- All fittings are polished, then chrome or black chrome plated

0652-2039

- Low-effort, high-efficiency cable design
- All cables are factory lubricated for smooth, consistent, long-lasting operation

STERLING CHROMITE II							
FITS MODEL	OEM #	-51 MM (-2")	STOCK	+51 MM (+2")	+102 MM (+4")	+152 MM (+6")	+203 MM (+8")
For 14-20 Chief, Chieftain, Springfield	7082130	-	0652-2036	-	-	0652-2047	0652-2048
For 15-20 Scout, Scout Sixty	7082099	0652-2068	0652-2037	0652-2049	0652-2050	0652-2051	-
BLACK PEARL							
FITS MODEL	OEM #	-51 MM (-2")	STOCK	+51 MM (+2")	+102 MM (+4")	+152 MM (+6")	+203 MM (+8")
For 14-20 Chief, Chieftain, Springfield	7082130	-	0652-2039	0652-2056	0652-2057	0652-2058	0652-2059
For 15-20 Scout Scout Sixty	7082099	0652-2074	0652-2040	0652-2060	0652-2061	0652-2062	_



- nylon-lined, PVC-coated casings

FITS MODEL	DESCRIPTION	STEEL PART #	BLACK VINYL PART #
For 14-20 Chief/Chieftain	+15 cm (6")	-	0652-1970
For 15-20 Scout	Std.	0652-1975	0652-1973
	+15 cm (6")	•	0652-1974

AUDIO, COMMUNICATION & MOUNTS

SADDLEBAGS & LUGGAGE

SEATS & SISSY BARS

**EXHAUST** 

FUEL/AIR SYSTEMS

**ENGINE** 

TRANSMISSION & DRIVELINE

GASKETS & SEALS

**ELECTRICAL** 

LIGHTING

HANDLEBARS, CONTROLS & MIRRORS

CABLES

BRAKES

TANKS & OIL FILTERS

DASHES & GAUGES

FRAMES & SUSPENSION

FENDERS & LICENSE PLATE FRAMES

FOOTRESTS & FLOORBOARDS

WHEELS & AXLES

HARDWARE, COVERS & GENERAL



#### HANDLEBAR CABLE KITS, CLUTCH CABLES AND BRAKE LINES

- Take "cable calculation" headaches out of swapping handlebars
- Kits include the correct length brake/clutch lines to complete a handlebar swap; electrical wire extensions not included
- Stainless braided kits include clutch line, brake lines, chrome "T" brake line junction, banjo bolts, fittings and copper crush washers
- Black vinyl/stainless kits include black vinyl clutch line and black stainless brake lines with chrome fittings, banjo bolts and crush washers
- The midnight kits include stainless steel brake lines and clutch lines covered in a black smoke tinted coating with pure black fittings throughout; lines appear graphite or carbon fiber in appearance providing that ultra custom look and the black fittings seamlessly blend with blacked out controls and covers on the bike
- Individual components for all kits are available as listed

BLACK VINYL/STAINLESS BRAIDED KITS AND COMPONENTS			
DESCRIPTION	CABLE KITS	REPLACEMENT CLUTCH CABLES	REPLACEMENT BRAKE LINES
FOR 15-20 SCOUT/SCOUT SIXTY/SCOUT BOBBER W/O ABS			
Stock	0662-0455	0652-2301	1741-5257
For use w/ 30,5 cm - 35,5 cm (12"-14") Ape Hangers	0662-0458	0652-2304	1741-5260
For use w/ 38 cm - 43 cm (15"-17") Ape Hangers	0662-0461	0652-2307	1741-5263
For use w/ 45,5 cm - 51 cm (18"-20") Ape Hangers	0662-0464	0652-2310	1741-5266

STAINLESS BRAIDED KITS AND COMPONENTS			
DESCRIPTION	CABLE KITS	REPLACEMENT CLUTCH CABLES	REPLACEMENT BRAKE LINES
FOR 15-20 SCOUT/SCOUT SIXTY/SCOUT BOBBER W/O AB	S		
Stock	0662-0454	0652-2300	1741-5256
For use w/ 30,5 cm - 35,5 cm (12"-14") Ape Hangers	0662-0457	0652-2303	1741-5259
For use w/ 38 cm - 43 cm (15"-17") Ape Hangers	0662-0460	0652-2306	1741-5262
For use w/ 45 5 cm - 51 cm (18"-20") Ane Hangers	0662-0463	0652-2309	1741-5265

MIDNIGHT BRAIDED KITS AND COMPONENTS			
DESCRIPTION	CABLE KITS	REPLACEMENT CLUTCH CABLES	REPLACEMENT BRAKE LINES
FOR 15-20 SCOUT/SCOUT SIXTY/SCOUT BOBBER W/O ABS	5		
Stock	0662-0456	0652-2302	1741-5258
For use w/ 30,5 cm - 35,5 cm (12"-14") Ape Hangers	0662-0459	0652-2305	1741-5261
For use w/ 38 cm - 43 cm (15"-17") Ape Hangers	0662-0462	0652-2308	1741-5264
For use w/ 45,5 cm - 51 cm (18"-20") Ape Hangers	0662-0465	0652-2311	1741-5267



1710-3306 1710-3307

#### **PRO-LITE BRAKE ROTORS**

- Complete bolt-on and go rotor assemblies
- Solid high-friction billet steel rotors
- Excellent choice when upgrading or replacing OEM brake rotors
- Sold each

#### **BRAKE ROTOR APPLICATION CHART**

DESCRIPTION	PART #
FRONT	
09-13 Chief/Bomber/Dark Horse (all)	1710-3307
15-16 Scout (w/ Toso calipers and cast wheels)	1710-3306
17 Scout	1710-3306
16 Scout Sixty (w/ Toso calipers and cast wheels)	1710-3306
17 Scout 60	1710-3306

DESCRIPTION	PART #
REAR	
09-13 Chief/Bomber/Dark Horse (all)	1710-3307
15-16 Scout (w/ Toso calipers and cast wheels)	1710-3306
17 Scout	1710-3306
16 Scout Sixty (w/ Toso calipers and cast wheels)	1710-3306
17 Scout 60	1710-3306





1721-1360

1720-0209

ORGANIC

providing excellent reduction in noise and dust • Organic pads are OEM-type replacement brake

• Sintered metal brake pads are the OEM-type replacement pads for most bikes from the late 1970s to the present • Sintered metal brake pads are second-to-none in their

stopping abilities and wear characteristics, while still

pads for 1970s and earlier models • Organic pads with aramid high-performance fibers are the perfect

choice for polished or chromed rotors and billet steel rotors Both compounds of Drag Specialties brake pads

are asbestos-, nickel- and lead-free

NOTE: If you are using aftermarket billet steel rotors. it is recommended you use our Organic pads with aramid high-performance fiber brake pads to avoid damage to them. Sintered pads are not recommended for billet steel rotors as the pad material is too aggressive for those rotors.

#### FRONT BRAKE PADS

**BRAKE PADS** 

DESCRIPTION	SINTERED METAL	ORGANIC ARAMID FIBER
11 Chief Blackhawk (Brembo calipers)	1721-1947	1720-0277
11 Chief Blackhawk Dark (Brembo calipers)	1721-1947	1720-0277
11-13 Chief Classic (Brembo calipers)	1721-1947	1720-0277
09-11 Chief Standard (Brembo calipers)	1721-1947	1720-0277
09 Chief Deluxe (Brembo calipers)	1721-1947	1720-0277
09-11 Chief Roadmaster (Brembo calipers)	1721-1947	1720-0277
09-13 Chief Vintage (Brembo calipers)	1721-1947	1720-0277
13 Chief Vintage FE/LE	1721-1947	1720-0277
10-11 Bomber (Brembo Calipers)	1721-1947	1720-0277
10-13 Dark Horse (Brembo calipers)	1721-1947	1720-0277
14-20 Chief Classic (Spoke Wheel/Nissin calipers)	1721-1952	-

DESCRIPTION	SINTERED METAL	ARAMID FIBER
14-20 Chief Vintage (Spoke Wheel/Nissin calipers)	1721-1952	-
16-20 Chief Dark Horse (Nissin calipers)	1721-1952	-
14-20 Chieftain (Cast Wheel/Nissin calipers)	1721-1952	-
15-20 Roadmaster (Cast Wheel/Nissin calipers)	1721-1952	-
16-20 Springfield	1721-1952	-
15-16 Scout, Scout Sixty (Cast Wheel/Toso calipers)	1721-1948	-
17-20 Scout, Scout Sixty, Scout Bobber	1721-1949	-
02-08 (all models)	1721-1360	-

#### REAR BRAKE PADS

DESCRIPTION	SINTERED METAL	ORGANIC ARAMID FIBER
15-20 Roadmaster (Cast Wheel/Nissin calipers)	1721-1948	1720-0278
11 Chief Blackhawk (Brembo calipers)	1721-1946	-
11 Chief Blackhawk Dark (Brembo calipers)	1721-1946	-
11-13 Chief Classic (Brembo calipers)	1721-1946	-
14-20 Chief Classic (Spoke Wheel/Nissin calipers)	1721-1948	1720-0278
16-20 Chief Dark Horse (Nissin calipers)	1721-1948	1720-0278
09-11 Chief Standard (Brembo calipers)	1721-1946	-
09 Chief Deluxe (Brembo calipers)	1721-1946	-
09-11 Chief Roadmaster (Brembo calipers)	1721-1946	-
09-13 Chief Vintage (Brembo calipers)	1721-1946	-
13 Chief Vintage FE/LE	1721-1946	-

DESCRIPTION	SINTERED METAL	ORGANIC ARAMID FIBER
14-20 Chief Vintage (Spoke Wheel/Nissin calipers)	1721-1948	1720-0278
14-20 Chieftain (Cast Wheel/Nissin calipers)	1721-1948	1720-0278
10-11 Bomber (Brembo Calipers)	1721-1946	-
10-13 Dark Horse (Brembo calipers)	1721-1946	1720-0276
15-16 Scout, Scout Sixty (Cast Wheel/Toso calipers)	1721-1948	1720-0278
02-08 (all models)	-	1720-0209
09 (all models)	1721-1946	1720-0276
09 (all models)	1721-1946	1720-02

All part numbers in **BLUE** are new for 2020.

WINDSHIELDS & FAIRINGS

AUDIO, COMMUNICATION & MOUNTS

**SADDLEBAGS** & LUGGAGE

**SEATS &** SISSY BARS

**EXHAUST** 

FUEL/AIR SYSTEMS

**ENGINE** 

TRANSMISSION & DRIVELINE

**GASKETS** & SEALS

**ELECTRICAL** 

LIGHTING

HANDLEBARS, CONTROLS & MIRRORS

**CABLES** 

**BRAKES** 

TANKS & **OIL FILTERS** 

DASHES & GAUGES

FRAMES & SUSPENSION

**FENDERS** & LICENSE **PLATE FRAMES** 

FOOTRESTS & **FLOORBOARDS** 

WHEELS & AXLES

AUDIO, COMMUNICATION & MOUNTS

SADDLEBAGS & LUGGAGE

SEATS & SISSY BARS

EXHAUST

FUEL/AIR SYSTEMS

**ENGINE** 

TRANSMISSION & DRIVELINE

GASKETS & SEALS

ELECTRICAL

LIGHTING

FITS MODEL

CONTROLS & MIRRORS

HANDLEBARS,

CABLES

**BRAKES** 

TANKS & OIL FILTERS

DASHES

& GAUGES

FRAMES & SUSPENSION

FENDERS & LICENSE PLATE FRAMES

FOOTRESTS & FLOORBOARDS

WHEELS & AXLES

HARDWARE, COVERS & GENERAL



**Organic** pads



Double-H sintered pads



Semi-sintered "V" pads

# BRAKES See chart for details

# BRAKE PADS AND SHOES ORGANIC BRAKE PADS

- The world's #1 selling organic disc brake pads
- EBC Organic brake pads contain Aramid fibers; these are manmade high-performance fibers used widely for their light weight, high strength, abrasion resistance and thermal stability
- Aramid fibers have high strength-to-weight, thermal stability and abrasion resistance to provide advantages over cheaper steel fiber-based products
- Provide excellent stopping power without noise and rotor galling, even on polished rotors
- Fingertip control and strong, predictable brake response

#### **DOUBLE-H SINTERED METAL PADS**

- Feature the HH friction rating the highest in the industry
- Provide maximum brake effect and last twice as long as organic pads **SEMI-SINTERED "V" PADS**
- All-new semi-sintered construction containing 30% copper by weight within an organic matrix
- This design has the long life of a sintered pad with the great feel and are more rotor friendly than the more aggressive sintered pads
- Can be used to replace organic or sintered metal compound pads

HH SINTERED PART #

V SEMI SINTERED PART #

FA347HH <sup>1</sup>
FA347HH <sup>1</sup>
FA347HH <sup>1</sup>
FA347HH <sup>1</sup>
FA95HH <sup>1</sup>
FA95HH <sup>1</sup>
FA95HH <sup>1</sup>
FA95HH <sup>1</sup>
FA95HH <sup>1</sup>
FA95HH <sup>1</sup>
FA95HH <sup>1</sup>
FA95HH <sup>1</sup>
FA95HH <sup>1</sup>
FA95HH <sup>1</sup>
FA196HH <sup>1</sup>
FA2092HH <sup>1</sup>
FA2092HH <sup>1</sup>
FA2092HH <sup>1</sup>
1721-0139 <sup>1</sup>
FA95HH <sup>1</sup>
FA196HH <sup>1</sup>
FA196HH <sup>1</sup>
FA196HH <sup>1</sup>
FA196HH <sup>1</sup>
1721-2545
1721-2545
1721-2545
1721-2545
1721-2545
1721-2545
1721-2545
1721-2545
FA196HH <sup>1</sup>
1721-0139 <sup>1</sup>
172 172 172 FA1

ORGANIC PAD PART #

<sup>&</sup>lt;sup>1</sup> ABE/TÜV approved.



#### **DP BRAKES**

#### THE ORIGINAL SINTERED BRAKES

- DP Brakes brake pads are designed with sintered metal compounds to give your bike high-tech performance in all conditions
- Pads have a quick break-in period so you get maximum performance fast
- DP Brakes design and materials ensure consistent hard stops and fade-free performance
- Sintered metal compounds outlast more conventional organic or aramid fiber pads

## STANDARD SINTERED METAL BRAKE PADS

- GG friction-rated and made with DP Brakes' proven sintered metal material
- Gray-colored aluminum oxide-based ceramic material on rear of backing plate keeps heat away from caliper piston and fluid in extreme conditions for fade-free performance
- Pad compound gives equal performance in wet or dry conditions
- Ideal replacement for street and touring machines where durability is the prime requirement
- No brake fade





**DP Sintered** 

SDP Sport HH+

#### **SPORT HH+ SUPERSPORT PADS**

- Powerful, industry-high HH+ friction rating with no mileage penalty
- High-tech ceramic heat shield eliminates brake fade
- Dust-free compound design
- Quick break-in so you get maximum braking ability fast
- For front wheel use only

TRANSMISSION
& DRIVELINE

**SECTION 14** 

WINDSHIELDS & FAIRINGS

AUDIO, COMMUNICATION & MOUNTS

**SADDLEBAGS** 

& LUGGAGE

**SEATS &** 

**EXHAUST** 

FUEL/AIR

SYSTEMS

**ENGINE** 

SISSY BARS

GASKETS & SEALS

ELECTRICAL

LIGHTING

HANDLEBARS, CONTROLS & MIRRORS

CABLES

BRAKES

TANKS & OIL FILTERS

DASHES & Gauges

FRAMES & SUSPENSION

FENDERS & LICENSE PLATE FRAMES

FOOTRESTS & FLOORBOARDS

WHEELS & AXLES

HARDWARE, COVERS & GENERAL

FITS MODEL	STANDARD PAD PART #	SPORT HH+ PAD PART#
FRONT BRAKE PADS		
15-20 Roadmaster (Cast Wheel/Nissin calipers)	-	SDP-922HH
14-20 Chieftain (Cast Wheel/Nissin calipers)	-	SDP-922HH
14-20 Chief Classic/Vintage (Spoke Wheel/Nissin calipers)	-	SDP-922HH
14-20 Chief Dark Horse (Nissin calipers)	-	SDP-922HH
10-11 Bomber (Brembo Calipers)	1721-1927	SDP-911HH
02-08 All models	1721-1927	SDP-911HH
REAR BRAKE PADS		
15-20 Roadmaster (Cast Wheel/Nissin calipers)	DP-118	-
09-11 Chief Roadmaster (Brembo calipers)	DP-701	•
14-20 Chieftain (Cast Wheel/Nissin calipers)	DP-118	-
14-20 Chief Classic/Vintage (Spoke Wheel/Nissin calipers)	DP-118	-
16-20 Chief Dark Horse (Nissin calipers)	DP-118	-
09-13 Chief Classic/Standard/Deluxe/Vintage/FE/LE (Brembo calipers)	DP-701	•
10-13 Dark Horse (Brembo calipers)	DP-701	-
11 Chief Blackhawk/Blackhawk Dark (Brembo calipers)	DP-701	-
10-11 Bomber (Brembo Calipers)	DP-701	-
18-20 Scout Bobber	1721-2729	
17-20 Scout, Scout Sixty, Scout Bobber (Nissin calipers)	1721-2729	•
09 All models	DP-701	•





02-08 All models

#### **EZ-ALIGN BRAIDED FRONT BRAKE LINES**

- E-Z Align rotating caliper banjo feature for perfect no-kink fitments
- All fittings are polished and chrome or black chrome plated
- The industry's highest quality braid available in two color choices to complement your bike; Sterling Chromite®II and Black Pearl braided with black wire
- Braid color and weave match on all Magnum control cables and brake lines
- Crystal-clear outer jacket offers exceptional protection against scuffing paint or chrome and will never discolor
- Inner PTFE tubing braided with aramid fiber greatly reduces line expansion and provides the ultimate in high performance
- Brake lines are constructed with PTFE inner tubing, DuPont™ Kevlar® aramid fiber, premium Signature Magnum braids and an outer PVC jacket

DuPont™ and Kevlar® are trademarks or registered trademarks of E.I. du Pont de Nemours and Company.

FITS MODEL	DESCRIPTION	COLOR	OEM #	<b>STOCK</b>	+51 MM (+2")	+102 MM (+4")	+152 MM (+6")	+203 MM (+8")
14-20 Chief/ Chieftain/ Chief Vintage, 15-20		Sterling						
Roadmaster, 16-20 Chief Dark Horse/	Upper ABS Brake Line	Chromite II	-	1741-5053	1741-5054	1741-5055	1741-5056	1741-5057
Chieftain Dark Horse/Springfield	Upper ABS Brake Line	Black Pearl	-	1741-5058	1741-5059	1741-5060	1741-5061	1741-5062
15-17 Scout/Scout Sixty	Non-ABS Brake Line	Black Pearl	1912416	-	-	-	1741-4678	1741-4679

AUDIO, COMMUNICATION & MOUNTS

**SADDLEBAGS** & LUGGAGE

**SEATS &** SISSY BARS

**EXHAUST** 

FUEL/AIR **SYSTEMS** 

**ENGINE** 

TRANSMISSION & DRIVELINE

> **GASKETS** & SEALS

**ELECTRICAL** 

LIGHTING

HANDLEBARS, CONTROLS & MIRRORS

**CABLES** 

**BRAKES** 

TANKS &

**OIL FILTERS DASHES** 

& GAUGES

FRAMES & SUSPENSION

**FENDERS** & LICENSE **PLATE FRAMES** 

FOOTRESTS & **FLOORBOARDS** 

> WHEELS & AXLES

HARDWARE, **COVERS &** GENERAL





#### **AZTEC FUEL CAPS**

- · Classic styling reminiscent of a traditional sundial design
- Direct replacement made from durable die-cast aluminum
- Includes vented fuel cap and dummy cap
- Available in chrome or satin black finish

PART #	DESCRIPTION
FOR 14-20 INDIAN MODELS (EXCEPT SCOUT/SCOUT SIXTY/SCOUT BOBBER, FTR)	
0703-0800	Chrome
0703-0801	Satin black



#### **AZTEC DIPSTICKS**

- Eliminate the hassle of removing the OEM dipstick while maintaining a clean custom appearance with this direct replacement designed with factory styling cues in mind
- Does not require tools to remove and check oil level
- Made from quality aluminum and durable, injection-molded high-temp ABS
- Available in chrome or satin black finish

PART #	DESCRIPTION
FOR 14-18 INDIAN MODELS (EXCEPT SCOUT/SCOUT SIXTY/SCOUT BOBBER, FTR)	
0710-0242	Chrome
0710-0243	Satin black





#### **OIL FILTERS**

- High-quality spin-on filter
- A dependable replacement for OEM
- Available in chrome or black

BLACK	CHROME
FOR 14-20 CHIEF CLASSIC/DARK HORSE/VINTAGE/VIN	TAGE LE /SPRINGFIELD
0712-0479	0712-0480
FOR 14-20 CHIEFTAIN	
0712-0479	0712-0480
FOR 15-20 ROADMASTER	
0712-0479	0712-0480
FOR 15-20 SCOUT, SCOUT SIXTY, SCOUT BOBBER	
0712-0479	0712-0480



#### ACCESSORIES FOR OIL FILTER **ADAPTERS WITH THERMOSTAT**

- Anti-rotation device for PART #0713-0031 bolts to face of offset oil filter adapter to lock in place during future oil filter removals; available separately
- Service kit for PART #0713-0031 includes new thermostat element assembly, AFM gasket and large O-ring

PART #	DESCRIPTION
FOR 14-20 INDIAN MODELS	
0712-0557	Anti-rotation device for PART #0713-0031
0713-0216	Thermostat service kit for PART #0713-0031



#### **FLO STAINLESS STEEL REUSABLE "SPIN-ON" OIL FILTER**

- Made from laser-cut, medical-grade, 304 stainless steel micronic filter cloth, this filter provides 200% more filter area in many cases
- Stainless filter catches items down to 35 microns, which is about three times better than most good paper or brass filters
- Unlike glued paper filters, the FLO Oil Filter pleat seam is welded and able to withstand up to 600° F
- Filter maintains consistent flow under all conditions including extreme heat, the presence of water, and cold start-ups where paper filters can flow so poorly that they often cause the bypass valve to open and allow unfiltered oil to enter your engine
- Should be the last filter an owner ever needs; this high-tech filter technology is widely used in all types of auto racing including NASCAR, Indy-type cars, Formula 1 and in the aerospace industry where filtration is of the utmost importance
- FLO reference # PCS1

PART #	FITS MODEL
0712-0149	15-20 Roadmaster, 14-20 Chieftain, 17-20 Springfield, 14-20 Chief Classic/Vintage, 16-20 Dark Horse, 15-20 Scout





#### SERVICE KIT FOR HYPERFLOW LIFETIME OIL FILTER

• Service kit for PART #0712-0555

PART #	DESCRIPTION
0712-0556	Service kit





0713-0205



#### **UNIVERSAL OIL COOLERS**

- Fully brazed construction, powdercoated gloss black
- Perfect for the fabricator, customizer and racer
- Same oil coolers that are used in all highquality Jagg oil cooler systems

- Sold individually without mounting hardware
- Dimensions: A = Length, B = Width, C = Depth

PART #	DESCRIPTION	DIMENSIONS (MM)
0713-0205	6-row w/ 2 mounting tabs	A: 210 (8.25"), B: 63,5 (2.50"), C: 38,1 (1.50")
0713-0206	14-row w/ 4 mounting tabs	A: 210 (8.25"), B: 133 (5.25"), C: 38,1 (1.50")
0713-0207	6-row w/ 2 mounting bosses	A: 210 (8.25"), B: 63,5 (2.50"), C: 38,1 (1.50")
0713-0208	6-row w/ 2 mounting bosses	A: 210 (8.25"), B: 63,5 (2.50"), C: 38,1 (1.50")
0713-0209	6-row w/ 2 mounting bosses	A: 210 (8.25"), B: 63,5 (2.50"), C: 38,1 (1.50")
0713-0210	10-row w/ 2 mounting bosses	A: 210 (8.25"), B: 102 (4.00"), C: 38,1 (1.50")
0713-0211	10-row w/ 2 mounting bosses	A: 210 (8.25"), B: 102 (4.00"), C: 38,1 (1.50")
0713-0212	10-row w/ 2 mounting bosses	A: 210 (8.25"), B: 102 (4.00"), C: 38,1 (1.50")
0713-0213	10-row w/ 2 mounting tabs	A: 210 (8.25"), B: 102 (4.00"), C: 38,1 (1.50")
0713-0214	10-row w/ 2 mounting tabs and 2 mounting bosses	A: 210 (8.25"), B: 102 (4.00"), C: 38,1 (1.50")

0711-0236



#### **OIL HOSE UPGRADE KITS**

- Sets your bike apart and gives your Jagg oil cooler a racy look with performance braided oil hoses straight from the track-ready line of Susa's motorsport division
- Choice of bright stainless-steel braided hose or black lightweight fiber braided hose in 183 cm (6') lengths
- Kit includes two aluminum hose separators in matching color and four aluminum hose finishers with integrated worm-drive clamps in matching color
- Installs easily; simply trim hose to required length, slip hose finishers over ends of hose, press hose onto nipple and tighten hose clamp to achieve an easy and beautiful upgrade

PART #	DESCRIPTION	
0711-0237	Stainless steel braided	
0711-0236	Black lightweight fiber braided	



0713-0234

0713-0235

#### **HOSE SEPARATORS**

- Hose separators provide tidy structure and clean style to oil lines
- Machined from billet aluminum
- Suitable for 9,5 mm (<sup>3</sup>/<sub>8</sub>") (-06) plain rubber or braided/ jacketed oil hose
- Installs in a snap

0713-0232

- Anodized in choice of black or silver
- Sold each

PART #	DESCRIPTION
0713-0234	Black
0713-0235	Silver



0713-0241



0713-0242

#### **BRAIDED OIL HOSE**

- $\bullet$  Braided outer jacket for structure, toughness and a racy look
- Available in bright stainless steel braided hose or black lightweight-fiber braided hose
- Internal steel wire reinforcement
- 305 cm (10-ft.) length

PART #	DESCRIPTION
0713-0241	Black
0713-0242	Stainless steel

#### **HOSE FINISHERS**

- Hose finishers with integrated worm-drive hose clamps
- Size 22 mm  $(^7/_8")$  integrated hose clamps, suitable for 9,5 mm  $(^3/_8")$  (-06) plain rubber or braided/jacketed oil hose
- Integrated worm-drive hose clamp
- Aluminum construction
- Anodized in choice of black or silver
- Available in 4-pack

NOTE: Hose finishers are designed to fit over push-on style singlebarbed hose ends and will not fit over AN-style adapter fittings or Jagg/Susa AN-PushLock hose ends.

PART #	DESCRIPTION
0713-0232	Black
0713-0233	Silver

All part numbers in **BLUE** are new for 2020.

WINDSHIELDS & FAIRINGS

AUDIO, COMMUNICATION & MOUNTS

SADDLEBAGS & LUGGAGE

SEATS & SISSY BARS

EXHAUST

FUEL/AIR SYSTEMS

ENGINE

TRANSMISSION & Driveline

GASKETS & SEALS

**ELECTRICAL** 

LIGHTING

HANDLEBARS, CONTROLS & MIRRORS

CABLES

BRAKES

TANKS & OIL FILTERS

DASHES & GAUGES

FRAMES &

SUSPENSION

FENDERS & LICENSE PLATE FRAMES

FOOTRESTS & FLOORBOARDS

WHEELS & AXLES

AUDIO, COMMUNICATION & MOUNTS

**SADDLEBAGS** & LUGGAGE

**SEATS &** SISSY BARS

**EXHAUST** 

FUEL/AIR **SYSTEMS** 

**ENGINE** TRANSMISSION

& DRIVELINE

**GASKETS** & SEALS

**ELECTRICAL** 

LIGHTING

HANDLEBARS, CONTROLS & MIRRORS

**CABLES** 

**BRAKES** 

**TANKS & OIL FILTERS** 

**DASHES** & GAUGES

FRAMES & SUSPENSION

**FENDERS** & LICENSE **PLATE FRAMES** 

FOOTRESTS & **FLOORBOARDS** 

> WHEELS & AXLES

HARDWARE, **COVERS &** GENERAL



#### MANUAL OIL BYPASS VALVE

- Acts as a manual thermostat, allowing you to bypass the oil cooling system for cold-weather riding or for faster warm-ups on cool days
- Durable, anodized billet aluminum construction
- Knurled grip knob
- Works with all oil coolers
- Compact in-line installation
- Service kit contains replacement O-rings, snap-ring retaining clip for manual bypass knob and spare decal

NOTE: If oil hoses between the oil cooler and the oil source are too short, the oil cooler bypass valve may not fit in the oil lines. Jagg bypass valves require at least 76 mm (3") of straight hose.



PART # DESCRIPTION DESCRIPTION PART # 0713-0215 Manual oil bypass valve 0713-0218 Service kit



#### **AUTOMATIC OIL COOLER BYPASS VALVE SERVICE KIT**

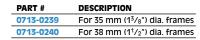
PART #	DESCRIPTION
0713-0219	Service kit for automatic bypass valve PART #0713-0069



#### FRAME CLAMPS

- For mounting Jagg's universal oil coolers, custom oil coolers, and many other applications
- Great for mounting anything on tubular frames
- Sold each

PART #	DESCRIPTION
0713-0236	For 25 mm (1") dia. frames
0713-0237	For 29 mm (1 <sup>1</sup> / <sub>8</sub> ") dia. frames
0713-0238	For 32 mm (1 <sup>1</sup> / <sub>4</sub> ") dia. frames







#### **KURYAKYN**

#### CHROME OIL COOLER COVER

- Mounts directly over the oil cooler
- Does not restrict airflow

• Simple to install

PART # 0713-0130

For 14-20 Indian models (except Challenger, Scout/Scout Sixty/Scout Bobber, FTR)

DS-391662



Pass More Gas

#### **IN-LINE FUEL FILTERS**

- Pingel® high-flow custom fuel filters are available in aluminum machined satin or chrome finish
- Filters have a high-quality O-ring for a leak-proof seal
- Cleanable, reusable 40 micron filter element
- 30,1 mm (13/16") body length; 28,6 mm (11/8") OD
- Work great with Pingel's high-volume fuel valves

PART #	DESCRIPTION
0707-0005	9,5 mm ( <sup>3</sup> / <sub>8</sub> ") aluminum machined satin finish fuel filter (ea.)
0707-0006	9,5 mm ( <sup>3</sup> / <sub>8</sub> ") aluminum chrome finish fuel filter (ea.)
DS-391662	7,9 mm ( <sup>5</sup> / <sub>16</sub> ") aluminum machined chrome finish fuel filter (ea.)

PART #	DESCRIPTION
DS-391663	7,9 mm (5/16") aluminum machined satin fuel filter (ea.)
DS-391666	Repl. 40 micron bronze filter element w/ O-ring (ea.)

DS-391666

All part numbers in **BLUE** are new for 2020.

0707-0005

#### **KURYAKYN**



 PART #
 DESCRIPTION

 4405-0502
 For 17-18 Chieftain/Roadmaster

PART # DESCRIPTION

2002-0222 For 14-16 Chieftain and Roadmaster models

#### AZTEC STEREO ACCENTS

- Bring life to the panel surrounding the Indian Ride Command touchscreen and controls for a completely new look
- Hassle-free installation using high-strength 3M<sup>®</sup> VHB<sup>™</sup>adhesive
- Durable, injection-molded ABS available in chrome

#### **TOP DASH ACCENT**

- Injection-molded, chrome-plated ABS accent complements OEM gauge bezels
- Design incorporates the same raised center and grooved scallop feature found above the OEM headlight housing
- Simple, peel-and-stick application



- Enhance the top dash panel behind the windshield and above the touchscreen for a unique, custom appearance
- Made from durable injection-molded ABS
- Easy to install using high-strength VHB™ adhesive
- Available in chrome or satin black

PART #	DESCRIPTION
FOR 17-20 CHIEFTAIN/ROADMASTER MODELS	
2202-0287	Chrome



PART # DESCRIPTION
FOR 17-20 CHIEFTAIN/ROADMASTER MODELS (CONT)
2202-0290 Satin black

#### **AZTEC GAUGE CLUSTER ACCENTS**

- Feature a grooved and beveled design that delivers a clean, custom style to the recessed area surrounding the gauges
- $\bullet$  Hassle-free installation using high-strength  $3M^{\tiny\textcircled{\tiny 0}}$  VHB  $^{\tiny\textcircled{\tiny M}}$  adhesive
- Durable, injection-molded ABS available in chrome

PART # DESCRIPTION

2202-0288 For 17-18 Chieftain/Roadmaster models

All part numbers in **BLUE** are new for 2020.

WINDSHIELDS & FAIRINGS

AUDIO, COMMUNICATION & MOUNTS

SADDLEBAGS & LUGGAGE

SEATS & SISSY BARS

**EXHAUST** 

FUEL/AIR SYSTEMS

ENGINE

TRANSMISSION & DRIVELINE

GASKETS & SEALS

**ELECTRICAL** 

LIGHTING

HANDLEBARS, CONTROLS & MIRRORS

CABLES

BRAKES

TANKS & OIL FILTERS

DASHES & GAUGES

FRAMES & SUSPENSION

FENDERS & LICENSE PLATE FRAMES

FOOTRESTS & FLOORBOARDS

WHEELS & AXLES

AUDIO, COMMUNICATION & MOUNTS

**SADDLEBAGS** & LUGGAGE

**SEATS &** SISSY BARS

**EXHAUST** 

FUEL/AIR **SYSTEMS** 

**ENGINE** 

TRANSMISSION & DRIVELINE

> **GASKETS** & SEALS

**ELECTRICAL** 

LIGHTING

HANDLEBARS, CONTROLS & MIRRORS

**CABLES** 

**BRAKES** 

**TANKS & OIL FILTERS** 

**DASHES** & GAUGES

FRAMES & SUSPENSION

**FENDERS** & LICENSE **PLATE FRAMES** 

FOOTRESTS & **FLOORBOARDS** 

> WHEELS & AXLES

HARDWARE, **COVERS & GENERAL** 



# **TIE-DOWN BRACKETS**

- Provide a secure, easily accessible location to attach tie-down straps for transport
- Laser-cut from high-quality, durable steel
- Satin black or chrome finish
- Quick, easy installation

Sold in pairs

DESCRIPTION FOR 14-20 CHIEFTAIN, 19-20 CHIEFTAIN CLASSIC, 15-20 ROADMASTER MODELS 3920-0429 Satin black

FOR 14-20 CHIEF, CLASSIC, DARK HORSE AND VINTAGE MODELS 3920-0436 Chrome

3920-0436



- Hitch is hidden when tonque is removed
- Bolt-on installation
- Made from high-tensile steel
- Chrome-plated tongue
- Includes mounting instructions and hardware

PART #	DESCRIPTION
3902-0190	For all 14-16 Indian models (except Scout)
3902-0204	For all 17-20 Indian models (except Scout)



#### TRAILER WIRING SUB-HARNESS

- Six-pin Molex plug-n-play motorcycle trailer wiring sub-harness
- No splicing or soldering
- No damage to your factory wiring
- Plugs directly into your factory taillight harness

PART #	DESCRIPTION		
3902-0193	For 14-20 Chief/Chieftain		



#### TRAILER ISOLATOR HARNESS

- Five-wire features left, right, brake, turn and ground wire outputs
- Four-wire features a moleded flat. connector with left/brake, right/brake. run and ground wire outputs



#### DESCRIPTION

FOR 14-20 INDIAN MODELS EXCEPT SCOUT 2010-1355 5-wire harness 4-wire harness



#### TRAILER ISOLATOR **FOR VICTORY MODELS 14-17 EXCEPT OCTANE**

• 5-wire harness with left, right, brake, turn and ground wire outputs

PART # DESCRIPTION 2010-1357 Trailer isolator



PART #

#### TRAILER ISOLATOR MODULE WITH 5 TO 4 WIRE CONVERTER FOR VICTORY JUDGE, BOARDWALK. **CROSS COUNTRY, MAGNUM 11-15**

- Prevents overloading of factory lighting circuit
- For use with 4-wire trailers



PART # DESCRIPTION 2050-0261 Trailer isolator module

AUDIO, COMMUNICATION & MOUNTS



#### **STEERING STEM NUTS**

- CNC-machined from 6061 billet aluminum
- Available in hard black or clear anodized and chrome-plated finishes

DESCRIPTION PART # PART # FOR ALL 14-20 MODELS (EXCEPT FTR) Black anodized 0410-0297





0410-0298

**SADDLEBAGS** & LUGGAGE

**SEATS &** SISSY BARS

**EXHAUST** 

FUEL/AIR SYSTEMS

**ENGINE** 

TRANSMISSION & DRIVELINE

**GASKETS** & SEALS

**ELECTRICAL** LIGHTING

HANDLEBARS, CONTROLS

& MIRRORS **CABLES** 

**BRAKES** 

TANKS & **OIL FILTERS** 

DASHES & GAUGES

FRAMES & **SUSPENSION** 

**FENDERS** & LICENSE **PLATE FRAMES** 

FOOTRESTS & **FLOORBOARDS** 

WHEELS & AXLES

HARDWARE, **COVERS &** GENERAL

· Machined hex for easy installation

0410-0296

DESCRIPTION FOR ALL 14-20 MODELS (EXCEPT FTR) (CONT) Chrome

0410-0296

PART # DESCRIPTION FOR ALL 14-20 MODELS (EXCEPT FTR) (CONT) 0410-0298 Clear anodized



#### STEERING STEM BEARING KIT

- Designed as a drop-in replacement to upgrade OEM ball-type bearings to taper bearings (where ball-type bearings are used by the OEM)
- Designed as a replacement taper bearing seat (where taper bearings are original equipment)
- Kit comeS complete with both upper and lower taper bearing cups and cones and seals (both top and bottom seals are included in most kits)
- Tapered roller bearings decrease maintenance along with less wear and longer life



0410-0297

0410-0192

For 14-17 Chief Classic/Vintage, Chieftain 15-17 Roadmaster, Scout, Scout Sixty, 16-17 Springfield





#### **AXEO FRONT END SUSPENSION SYSTEM**

- Includes two mono-tube, dual-chambered damper cartridges
- Nitrogen chambers with internal floating pistons
- Performance spring rate
- Machined 303 Stainless threaded preload adjuster
- Increased preload range allows fine-tuning for various riding styles and weights
- Ride quality is smooth and controlled
- Improves stability, cornering and traction
- Eliminates front-end dive during aggressive braking and maneuvering

- Firm feel for high-speed sweeping turns
- Eliminates bottoming out on large bumps or potholes
- Reduces dragging floorboards and pegs
- Designed for optimum performance with Legend rear suspensions
- Includes Maxima Racing Oil in cartridge and quart bottle

PART #	DESCRIPTION		
0414-0550	For 18-20 Scout and Scout Bobber		



#### **AXEO FRONT END SUSPENSION**

- Includes two mono-tube, dual-chambered fork damper cartridges
- Cartridges have nitrogen chambers with internal floating pistons
- Performance spring rate
- Machined 303 Stainless threaded preload adjuster
- Increased preload range allows fine tuning for various riding styles and weights
- · Ride quality is smooth and controlled
- Improves stability, cornering and traction
- Eliminates front-end dive during aggressive braking and maneuvering



- Firm feel for high-speed sweeping turns
- Eliminates bottoming out on large bumps or potholes
- Reduces dragging floorboards and pegs
- Designed for optimum performance with Legend rear suspensions
- Includes Maxima Racing Oil in cartridge and quart bottle

PART #	DESCRIPTION
0414-0545	For 15-17 Scout, 17-20 Scout Sixty

AUDIO, COMMUNICATION & MOUNTS

**SADDLEBAGS** & LUGGAGE

**SEATS &** SISSY BARS

**EXHAUST** 

FUEL/AIR SYSTEMS

**ENGINE** 

TRANSMISSION & DRIVELINE

**GASKETS** & SEALS

ELECTRICAL

HANDLEBARS, CONTROLS & MIRRORS

LIGHTING

**CABLES** 

**BRAKES** 

TANKS & **OIL FILTERS** 

**DASHES** & GAUGES

FRAMES & SUSPENSION

**FENDERS** & LICENSE **PLATE FRAMES** 

FOOTRESTS & **FLOORBOARDS** 

> WHEELS & AXLES

HARDWARE, **COVERS & GENERAL**  PROGRESSIVE



DESCRIPTION

For 15-16 Scout models

#### **FORK LOWERING KITS**

- Give Cruiser bike front ends that custom lowered look by lowering the forks
- Your choice of 25 mm (1") or 51 mm (2") lowering height is available at time of installation
- To maintain proper balanced geometry, it is recommended lowering the rear of the bike the same amount as the front (Progressive Suspension Series shocks available for lowering the rear); see pages 92-93
- Installing a lowering kit will decrease initial ground clearance; motorcycle will be lower to the ground. and care should be taken to avoid bottoming, especially over bumps or in turns



PART # DESCRIPTION 0416-0095 For 15-16 Scout models



PART # DESCRIPTION 1310-1320 For 15-16 Scout models

#### **970 SERIES PIGGYBACK SHOCKS** Progressive Suspension does it once again!

- Designed for performance-oriented twin shock bikes
- Feature piggyback reservoirs, high-pressure gas charge and deflective disc-valving, all packaged in a mono-tube style body
- Include progressive rate springs

FRONT FORK SPRINGS

offer a soft initial spring

design provides increased

resistance to bottoming

as spring compresses

Sold in pairs

PART #

0405-0528

• Improve handling while

retaining OEM geometry

Progressive springs

rate for a plush ride

Progressively wound

- The threaded preload adjustment and external compression adjustment knob allow for fine-tuning to provide optimum performance for rider weight or riding style
- 305 mm L (12")



- Features the all new Frequency Sensing Technology (FST) which allows the shocks to sense the frequency of a bump and automatically adjust damping for superior ride quality
- Deflective disc valving
- Adjust spring pre-load by hand, no special tool needed
- Includes a progressive rate spring and is high-pressure gas charged for consistent performance
- Standard or heavy duty spring rate with a black or chrome finish
- Sold in pairs
- NOTE: A shock which is slightly longer than stock may alter the head angle slightly and provide somewhat quicker steering.
- NOTE: A shock which is slightly shorter than stock may slightly alter the head angle and provide somewhat slower steering.
- NOTE: Heavy Duty Applications are recommended for bikes that are operated at or near the manufacturer's maximum load rating over 50% of the time.



NOTE: Before purchasing or attempting to install shocks that are different than the OEM length, confirm that your wheel travel can be altered without causing clearance issues such as swingarm/axle to exhaust contact as well as chain/belt guard or tire contact.

FOR 15-19 SCOUT, SCOUT SIXTY, SCOUT BOBBER								
DESCRIPTION	279 MM (11")	292 MM (11,5")	305 MM (12")	DESCRIPTION	279 MM (11")	292 MM (11,5")	305 MM (12")	
STANDARD				HEAVY-DUTY				
Chrome	1310-1582	1310-1584	-	Chrome	1310-1583	1310-1585	1310-1587	
Black	1310-1576	1310-1578	1310-1580	Black	1310-1577		1310-1581	



#### 413 SERIES 279 MM (11") AND 292 MM (11,5") SHOCKS

- Progressive puts its expertise to work for high-performance applications
- Longer than stock for increased travel and ground clearance
- Freon-cell gas system for fade resistance and superior damping characteristics
- Proper rates provide stability
- Sold in pairs

NOTE: Before purchasing or attempting to install shocks that are different than the OEM length, confirm that your wheel travel can be altered without causing clearance issues, such as swingarm/axle to exhaust contact as well as chain/belt guard or tire contact.



#### FOR 15-19 SCOUT, SCOUT SIXTY, SCOUT BOBBER

DESCRIPTION	279 MM (11")	292 MM (11,5")
STANDARD		
Black	1310-1594	1310-1598
Chrome	1310-1595	1310-1599

DESCRIPTION	279 MM (11")	292 MM (11,5")
HEAVY DUTY		
Black	1310-1596	1310-1600
Chrome	1310-1597	1310-1601







#### **LEGEND REVO-A COIL SUSPENSION**

- · Provides improved plush ride quality, control and resistance to bottoming out
- Extended coil length has larger "sweet spot" without increasing overall shock length
- Unique spring rate offers the ability to soften preload, reducing ride height and maintaining a smooth ride
- Allows minimal preload adjustments when changing between riders' weights or loads
- · Adjusts by hand, no tools needed
- Easy installation
- Suspension alignment is provided by spherical bearings on both top and bottom



#### **REAR SUSPENSION LOWERING KITS**

- Replace the stock suspension arms
- Give your bike the low look without losing suspension travel
- Kits include everything needed for a complete installation

DESCRIPTION	LOWERED DISTANCE	PART #
FOR 14-19 CHIEFTAIN		
Chrome	38 mm (1,5")	1304-0898

- External knob has six adjustments to allow fine-tuning of rebound
- Provides optimum rebound performance for any given rider weight, personal ride quality preference or personal riding style
- Light to heavy riders can fine-tune ride preference
- Black finish

PART #

NOTE: For solo rider only, with total weight of 113 kg (250 lb) or less.

DESCRIPTION

	• •	2200
1310	)-1739	For 15-20 Scout/Scout Sixty, 18-20 Scout Bobber
	1304	-0898

DESCRIPTION LOWERED DISTANCE PART # FOR 14-19 CHIEFTAIN (CONT 38 mm (1,5") 1304-0899 Black

All part numbers in **BLUE** are new for 2020.

**SECTION 17** 

WINDSHIELDS & FAIRINGS

AUDIO, COMMUNICATION & MOUNTS

**SADDLEBAGS** & LUGGAGE

**SEATS &** SISSY BARS

**EXHAUST** 

FUEL/AIR SYSTEMS

**ENGINE** 

TRANSMISSION & DRIVELINE

**GASKETS** & SEALS

**ELECTRICAL** 

LIGHTING

HANDLEBARS, CONTROLS & MIRRORS

**CABLES** 

**BRAKES** 

TANKS & **OIL FILTERS** 

DASHES & GAUGES

FRAMES & SUSPENSION

**FENDERS** & LICENSE

**PLATE FRAMES** 

FOOTRESTS & **FLOORBOARDS** 

WHEELS & AXLES

AUDIO, COMMUNICATION & MOUNTS

**SADDLEBAGS** & LUGGAGE

**SEATS &** SISSY BARS

**EXHAUST** 

FUEL/AIR SYSTEMS

**ENGINE** 

TRANSMISSION & DRIVELINE

> **GASKETS** & SEALS

**ELECTRICAL** 

LIGHTING

HANDLEBARS, CONTROLS & MIRRORS

**CABLES** 

**BRAKES** 

**TANKS & OIL FILTERS** 

**DASHES** & GAUGES

FRAMES & SUSPENSION

FENDERS & License PLATE FRAMES

**FOOTRESTS & FLOORBOARDS** 

> WHEELS & AXLES

HARDWARE, COVERS & GENERAL 1402-0389 1402-0391

#### **TIRE HUGGER SERIES FRONT FENDERS**

- Hug your 16-19" or 21" wheels
- Pre-drilled and E-coated for factory precision
- Add style and show off those rims

- Stamped from 14-gauge steel for torsional rigidity and strength
- Fender comes with mounting hardware and chrome spacers

CHIEFTAIN, 15-20 ROADMASTER

FOR 14-20 CLASSIC VINTAGE, 15-20 DARK HORSE, 16-20 SPRING		10-20 SPRINGFIELD, 14-20
	PART #	DESCRIPTION
	16"/17"/18"/19" FRONT WHEEL	
	1402-0389	Wrapper
	1402-0391	Slicer

PART # DESCRIPTION 21" FRONT WHEEL 1402-0388 Wrapper 1402-0390 Slicer





#### **FRONT FENDERS**

- Fender comes pre-drilled and E-coated and is stamped, not spun, for the ultimate smooth, long-lasting fender
- Steel fender is thick enough to add rigidity to the front end by acting as a fork brace
- Can still be cut or shaped enough for an even more Kustom appearance; you decide
- DESCRIPTION PART # FOR 14-20 CLASSIC VINTAGE, 15-20 DARK HORSE, 16-20 SPRINGFIELD, 14-20 CHIEFTAIN, 15-20 ROADMASTER 16"/17"/18"/19"
- Direct bolt-on replacement front fender that uses stock mounting hardware
- Give the Klassic full-fender look that still shows off the wheel

DESCRIPTION FOR 14-20 CLASSIC VINTAGE, 15-20 DARK HORSE, 16-20 SPRINGFIELD, 14-20 CHIEFTAIN, 15-20 ROADMASTER (CONT) 1402-0383 21"



- All fenders come predrilled and E-coated and are stamped, not spun, for the ultimate smooth, long-lasting fender
- Steel fenders are thick enough to add rigidity to the front end by acting like a fork brace, but can still be cut or shaped enough for an even more Kustom appearance
- 16", 17", 18" and 19" fenders for Indian Scout models
- Benchmark is a more slammed, lower profile look
- Outrider is a tire-hugging style
- All are direct bolt-on replacement front fenders that use stock mounting hardware

FOR 15-20 SCOUT MODELS			
PART #	DESCRIPTION	PART #	DESCRIPTION
16"/17"/18"/19" FRONT WHEEL		16"/17"/18"/19" FRONT WHEEL (CONT)	
1402-0364	Benchmark	1402-0363	Outrider



**OUTRIDER REAR FENDER** 

- Direct bolt-on replacement fender offers an instant bobber style, using stock mounting locations and hardware
- Complete with bolt-in taillight/license plate mount (included)
- Stamped from 14-gauge steel using precision, deepdraw stamping technology that ensures a consistently smooth and flawless finish that minimizes bodywork
- 13 step E-coated process prevents rust and corrosion, from manufacture to paint booth and beyond, as it continues to resist rust after paint
- Precision, laser-cut technology ensures accurate fitment
- Works with stock 150/80-16 rear and up to a 180 rear tire

 PART #
 DESCRIPTION

 1402-0365
 For 15-20 Scout models



#### **NUMBER PLATE KIT**

- Personalize, identify, and get that hot competition look for an Indian Scout with aluminum number plates
- Easy to install because they are pre-drilled to use the stock rear fender mounting locations



- Precision-cut from heavy-gauge aluminum
- The hardware is included
- Sold in pairs

PART #	DESCRIPTION	
1405-0218	For 15-20 Scout/Scout Sixt	
1405-0218	For 15-20 Scout/Scout	

All part numbers in **BLUE** are new for 2020.

WINDSHIELDS & FAIRINGS

AUDIO, COMMUNICATION & MOUNTS

SADDLEBAGS LUGGAGE

> ITS & Sy bars

**EXHAUST** 

FUEL/AIR SYSTEMS

ENGINE

TRANSMISSION & DRIVELINE

GASKETS & SEALS

ELECTRICAL

LIGHTING

HANDLEBARS, ONTROLS & MIRRORS

CABLES

BRAKES

TANKS & OIL FILTERS

DASHES & GAUGES

FRAMES & SUSPENSION

FENDERS & LICENSE PLATE FRAMES

OOTRESTS & FLOORBOARDS

WHEELS & AXLES

AUDIO, COMMUNICATION & MOUNTS



SEATS & SISSY BARS

EXHAUST

FUEL/AIR SYSTEMS

ENGINE

TRANSMISSION & DRIVELINE

GASKETS & SEALS

ELECTRICAL

LIGHTING

HANDLEBARS, CONTROLS & MIRRORS

CABLES

BRAKES

TANKS & OIL FILTERS

DASHES & GAUGES

FRAMES & SUSPENSION

FENDERS & LICENSE PLATE FRAMES

FOOTRESTS & FLOORBOARDS

WHEELS & AXLES

HARDWARE, COVERS & GENERAL



#### **DUAL-LED LICENSE PLATE FRAMES**

- Provide: six bright-white license plate LEDs and 40 superbright flush-mount dual-intensity red running brake LEDs
- Plate dimensions: 18,5 cm L x 11 cm W (7<sup>1</sup>/<sub>4</sub>" x 4<sup>1</sup>/<sub>4</sub>")

PART # DESCRIPTION
FOR 14-19 CHIEF/SPRINGFIELD/ROADMASTER,
14-18 CHIEFTAIN AND 19 CHIEFTAIN CLASSIC MODELS

**2030-1433** Black

2030-1433

2030-1434

Chrome

2030-1196

• Available in a curved style with a black or chrome finish

• Mounting hardware included

PART # DESCRIPTION
FOR 14-19 CHIEF/SPRINGFIELD/ROADMASTER,
14-18 CHIEFTAIN AND 19 CHIEFTAIN CLASSIC MODELS (CONT)

2030-1434

Küryakyn S

# KURYAKYN®

# LED CURVED LICENSE PLATE FRAME WITH MOUNT

- Die-cast aluminum frame is a direct replacement that hugs the rear fender and complements surrounding OEM chrome accents
- Built-in LEDs illuminate the license plate

PART # DESCRIPTION
2030-0974 For 14-19 Indi

For 14-19 Indian models (except Scout, 19 Chieftain, Chieftain Dark Horse and Chieftain Limited)





HUTTON):

precision crafted billet products





**KURYAKYN** 

# SIDE-MOUNT LICENSE PLATE HOLDERS AND MOUNT BRACKETS

- Place the license plate in a sleek, side-mount position
- Plate stays visible, holders have built-in LED license plate light
- Vertical holders with brake light have the option of mounting the brake light on the top or bottom of the plate
- Require the use of a Kuryakyn mount bracket for installation (sold separately, see chart)
- Must order one license plate holder and one mount bracket for a complete assembly

#### LICENSE PLATE HOLDERS

DESCRIPTION	PART #
CHROME	
Vertical mount side-mount license plate holder w/ taillight	2010-0895
Vertical mount side-mount license plate holder w/o taillight	2030-0621

PART #	DESCRIPTION
FOR 15-20 SCOUT MODELS (EXCEPT BOBBERS)	
2030-1195	Chrome
2030-1196	Gloss black

DESCRIPTION	PART #
GLOSS BLACK	
Horizontal mount license plate holder w/o taillight	2030-0780

PART #	DESCRIPTION
UNIVERSAL FOR 32 MM (11/4") DIA. TUBING	
2030-0221	Chrome

#### SIDE-MOUNT LICENSE PLATES

- Billet 6061-T6 construction
- Includes a bright LED license plate light
- Mounts horizontally or vertically
- Mounts on the left side of the swingarm in place of the oval axle adjuster plate
- Window size: 15 cm x 83 mm (6" x 31/4")
- Outside dimensions: 19 cm x 11,5 cm (71/2" x 41/2")
- Mounting holes: 14,5 cm x 70 mm  $(5^3/_4" \times 2^3/_4")$
- Available in chrome and black finishes

PART #	DESCRIPTION
FOR 15-20 SCOUT MODELS	
2030-0905	Black



PART #	DESCRIPTION
FOR 15-20 SCOUT MODELS (CONT)	
2030-0906	Chrome



1621-0877

AUDIO, COMMUNICATION & MOUNTS

**SADDLEBAGS** & LUGGAGE

**SEATS &** SISSY BARS

**EXHAUST** 

FUEL/AIR SYSTEMS

**ENGINE** 

TRANSMISSION & DRIVELINE

**GASKETS & SEALS** 

**ELECTRICAL** 

LIGHTING

HANDLEBARS, CONTROLS & MIRRORS

**CABLES** 

**BRAKES** 

1621-0633

Black-anodized/aluminum

DESCRIPTION

TANKS & **OIL FILTERS** 

DASHES & GAUGES

FRAMES & SUSPENSION

**FENDERS** & LICENSE **PLATE FRAMES** 

FOOTRESTS & FLOORBOARDS

WHEELS & AXLES

HARDWARE, **COVERS &** GENERAL

#### **DRIVER FLOORBOARDS**

accutronix

precision crafted billet products

- Machined from 6061-T6 billet aluminum
- Fit the front of 2014-up Chief
- Extended Drilled Instigator front floorboards are extended 64 mm (21/2") in the front and rear and are 19 mm (3/4") wider than stock floorboards
- Extended Drilled Teardrop front floorboards are extended 54 mm (21/8") in front
- Extended Drilled Vintage front floorboards are extended 64 mm  $(2^{1}/2^{"})$  in front and 19 mm  $(3/4^{"})$ wider and 25 mm (1") longer in the rear
- Drilled Original and Drilled Vintage front floorboards are 44 mm ( $1^3/4^n$ ) shorter in front and 13 mm ( $1/2^n$ ) wider

1621-0882

- Feature multi-directional slip-resistant black pyramid-top rubber inserts
- Available in black or Night Series (black anodized and then machined again, yielding a contrast of black anodized and raw aluminum finish)
- Sold in pairs

FOR 14-20 CHIEFTAIN, ROADMASTER, CHIEF CLASSIC, CHIEF VINTAGE	
PART # DESCRIPTION	
EXTENDED DRILLED INSTIGATOR	
1621-0880	Knurled Heel, Black
1621-0881	Knurled Heel, Night Series
1621-0886	Rubber Heel, Black
1621-0887	Rubber Heel, Night Series
DRILLED ORIGINAL	
1621-0876	Knurled Heel, Black
1621-0877	Knurled Heel, Night Series
1621-0884	Rubber Heel, Black
1621-0885	Rubber Heel, Night Series

PART #	DESCRIPTION
EXTENDED DRILLED TEARDROP	
1621-0878	Knurled Heel, Black
1621-0879	Knurled Heel, Night Series
1621-0882	Rubber Heel, Black
1621-0883	Rubber Heel, Night Series
EXTENDED DRILLED VINTAGE	
1621-0888	Rubber Heel, Black
1621-0889	Rubber Heel, Night Series
DRILLED VINTAGE	
1621-0874	Knurled Heel, Black
1621-0875	Knurled Heel, Night Series



#### "INSTIGATOR" EXTENDED DRIVER FLOORBOARDS

- Give a custom look
- Floorboards machined from 6061-T6 billet aluminum
- Boards extended 25 mm (1") further forward and rear than stock boards; are 35 mm (13/8") wider than stock
- Feature multi-directional, non-slip, black Pyramid Top rubber inserts
- Chrome or black anodized/aluminum finish available
- Install using stock mounts and hardware

PART #	T # DESCRIPTION	
FOR 14-18 CHIEFTAIN, ROADMASTER	, CHIEF CLASSIC, CHIEF VINTAGE	
1621-0632	Chrome	



# 1621-0905

FOR 14-18 CHIEFTAIN, ROADMASTER, CHIEF CLASSIC, CHIEF VINTAGE (CONT)

#### KURYAKYN®

#### **PHANTOM DRIVER FLOORBOARDS**

- Constructed from A380 aluminum
- Durable EPDM rubber will not harden, crack or wear over time
- Sharp lines and a sculpted angular design keeps function intact by providing plenty of foot room

PART #	DESCRIPTION
FOR 14-20 INDIAN MODELS (EXCEPT SCOUT)	
1621-0904	Chrome

- Direct replacements for all Indian Chief, Chieftain, Roadmaster and Springfield driver floorboards
- Available in chrome or gloss black

1621-0632

PART #

1621-0633

Sold in pairs

PART #	DESCRIPTION
FOR 14-20 INDIAN MODELS (EXCEPT SCOUT) (CONT)	
1621-0905	Gloss black

AUDIO, COMMUNICATION & MOUNTS

**SADDLEBAGS** & LUGGAGE

**SEATS &** 

SISSY BARS

FUEL/AIR

**EXHAUST** 

SYSTEMS

**ENGINE** 

TRANSMISSION & DRIVELINE

> **GASKETS** & SEALS

ELECTRICAL

HANDLEBARS, CONTROLS

LIGHTING

& MIRRORS **CABLES** 

**BRAKES** 

TANKS & **OIL FILTERS** 

DASHES & GAUGES

FRAMES & SUSPENSION

**FENDERS** & LICENSE **PLATE FRAMES** 

**FOOTRESTS 8 FLOORBOARDS** 

> WHEELS & AXLES

HARDWARE, **COVERS & GENERAL** 



#### MINI SERRATED DRIVER FLOORBOARDS

- CNC-machined from 6061 billet aluminum
- Strong yet lightweight two-piece construction
- Serrated for exceptional grip

from durable cast aluminum

Tapered bottom design provides

excellent cornering clearance

Sold in pairs

1621-0803

PART #

RIOT MINI FLOORBOARDS Rugged, MX-style mini floorboards made

- 360° footpeg adjustment
- Pitch adjustment screw for a level riding position
- Dimensions: 12,7 cm L x 76 mm W x 1,7 mm T (5" x 3" x 0,0675")

· Serrated, toothed top surface for no-slip secure footing

Measure 14 cm L x 95 mm W x 38 mm H (5<sup>1</sup>/<sub>2</sub>" x 3<sup>3</sup>/<sub>4</sub>" x 1<sup>1</sup>/<sub>2</sub>")

Easy installation



1621-0806



NOTE: Require Kuryakyn bike-specific splined adapters for installation (sold separately; see page 106).

PART # DESCRIPTION 1621-0804 Bead-blasted silver

1621-0897

DESCRIPTION

Blasted satin black

1621-0805

1621-0898

NOTE: Require Kuryakyn bike-specific splined adapters for installation (sold separately, see page 106).

DESCRIPTION PART # 1621-0898 Gloss black

# **KURYAKYN**

#### **PHANTOM MINI BOARDS**

- Feature a pass-through design with sharp, sculpted lines, along with a much larger area to rest your foot compared to standard footpegs
- Constructed from quality A380 aluminum
- Durable EPDM rubber inserts offer traction and long-haul vibration dampening comfort
- · Available in chrome or gloss black finish
- Sold in pairs

PART #	DESCRIPTION
1621-0897	Chrome



#### **KURYAKYN**

#### GLOSS BLACK ISO®-WINGS MINI FLOORBOARDS

- An attractive alternative to footpegs
- Size provides more support than OEM footpegs, yet the stylish design remains unobtrusive
- Sold in pairs

NOTE: Require Kuryakyn bike-specific splined adapters for installation (sold separately; see page 106).

PART #	DESCRIPTION	
1620-1085	Iso®-Wings mini floorboards	





#### 

#### **SPEAR MINI BOARDS**

- Combine the comfort and convenience of a floorboard in a small, convenient package
- Sturdy die-cast aluminum construction
- Proprietary EPDM premium rubber compound inserts reduce vibration
- Satin black finish
- Sold in pairs

NOTE: Require Kuryakyn bike-specific splined adapters for installation (sold separately; see page 106).

PART #	DESCRIPTION
1621-0764	Spear mini floorboards

AUDIO, Communication & Mounts

**SADDLEBAGS** 

& LUGGAGE

**SEATS &** 

**EXHAUST** 

FUEL/AIR SYSTEMS

SISSY BARS





KURYAKYN®

**ISO® DRIVER AND PASSENGER FLOORBOARDS WITH SPLINED ADAPTER MOUNTS** 

- Kits include our chromed ISO®-Boards with full-length rubber inserts and a cast bracket to connect with Kuryakyn's splined adapter mounts (sold separately)
- Floorboards measure approximately 23 cm long (91/8")
- Passenger peg-only bracket positions the floorboards 25 mm (1") higher than the stock footpeg height
- Sold in pairs

PART #	DESCRIPTION
1621-0088	Driver floorboards

NOTE: Require Kuryakyn bike-specific splined adapters for installation (sold separately; see page 106).

PART #	DESCRIPTION
1621-0144	Passenger floorboards

**ENGINE** TRANSMISSION & DRIVELINE GASKETS SEALS ELECTRICAL 1621-0767 LIGHTING 1621-0742

HANDLEBARS, CONTROLS & MIRRORS

**CABLES** 

**BRAKES** 

TANKS & **OIL FILTERS** 

DASHES & GAUGES

FRAMES &

SUSPENSION

**FENDERS** & LICENSE **PLATE FRAMES** 

FOOTRESTS & FLOORBOARDS

WHEELS & AXLES

HARDWARE, **COVERS &** GENERAL

#### 

#### **SPEAR DRIVER AND PASSENGER FLOORBOARD INSERTS**

- Have a slightly larger profile than the stock inserts
- Use 6 mm (1/4") spacers for improved foot positioning and better comfort
- Proprietary EPDM premium rubber compound for less vibration through the boards and better long-ride comfort

DESCRIPTION DRIVER FLOORBOARD INSERTS FOR ALL 14-20 INDIAN MODELS (EXCEPT SCOUT MODELS)

1621-0742	Chrome
1621-0763	Satin black

• Driver floorboards measure 40 cm L x 14,5 cm W (15,5" x 5,75") (at widest point)

Sold in pairs

PART #	DESCRIPTION
PASSENGER FLOORBOARD INSERTS FOR 15-20 ROADMASTER SPRINGFIELD (EXCEPT ROADMASTER ELITE)	₹,
1621-0765	Chrome
1621-0767	Satin black



#### FLOORBOARD MOUNTING KIT

- Replaces the stock forward control pegs with a more comfortable option
- Allows the rider to adjust their feet for comfort and preferred riding position
- Uses the stock mounting locations and is easy to install
- Utilizes OEM Indian floorboards



#### **DRIVER FLOORBOARD SPREADERS**

- Manufactured from billet aluminum with black finish
- Floorboard spreaders 31,8 mm (11/4") black
- Easy installation
- Kit includes necessary hardware for easy installation
- Sold in pairs



PART #	DESCRIPTION
1621-0734	For 15-20 Indian Scout/Scout Sixty



PART #	DESCRIPTION
1621-0906	For 14-20 Chief/Chieftain/Roadmaster/Springfield models

AUDIO, COMMUNICATION & MOUNTS

**SADDLEBAGS** & LUGGAGE

**SEATS &** SISSY BARS

**EXHAUST** 

FUEL/AIR SYSTEMS

**ENGINE** 

TRANSMISSION

& DRIVELINE

**GASKETS** 

& SEALS

**ELECTRICAL** 

LIGHTING

HANDLEBARS, CONTROLS & MIRRORS

**CABLES** 

**BRAKES** 

TANKS & **OIL FILTERS** 

> **DASHES** & GAUGES

FRAMES & SUSPENSION

**FENDERS** & LICENSE **PLATE FRAMES** 

**FOOTRESTS & FLOORBOARDS** 

> WHEELS & AXLES

HARDWARE, **COVERS & GENERAL** 

#### 





DESCRIPTION

Chrome

#### **HEEL SHIFT LEVERS**

PART #

1602-1129

- Feature an ergonomic design that extends past the rear of the floorboard for effortless shifting
- Accepts Kuryakyn Spear, Kinetic and ISO shift pegs, or any Indian OEM shift peg (all sold separately)
- Easy bolt-on install to the factory toe shift location with included hardware and spacer

FOR 14-20 INDIAN MODELS (EXCEPT SCOUT AND FTR)

- Does not include shift peg
- Durable aluminum construction available in chrome or gloss black finish

PART # DESCRIPTION FOR 14-20 INDIAN MODELS (EXCEPT SCOUT AND FTR) (CONT 1602-1130 Gloss black



1611-0088

PHANTOM BRAKE PEDAL PADS 1611-0090

• Constructed from quality A380 aluminum

 Durable EPDM rubber pad offers traction and will not harden, crack or wear over time

• Modern, aggressive design features sharp angular lines

DESCRIPTION FOR 14-20 INDIAN MODELS (EXCEPT 18 CHIEF, 18-19 CHIEFTAIN, 19 CHIEFTAIN DARK HORSE AND 15-19 SCOUT MODELS)

1611-0090 Chrome • Direct replacement for stock brake pedal pads on Indian Chief, Chieftain, Roadmaster and Springfield models

· Available in chrome or gloss black

PART #

DESCRIPTION FOR 14-20 INDIAN MODELS (EXCEPT 18 CHIEF, 18-19 CHIEFTAIN, 19 CHIEFTAIN DARK HORSE AND 15-19 SCOUT MODELS) (CONT)

Gloss black



#### SATIN BLACK SPEAR BRAKE PEDAL

- Quality die-cast aluminum construction with a formfitted proprietary EPDM premium rubber compound
- Quick installation using the stock hardware
- Measures 11.5 cm W x 76 mm T (4.5" x 3")

PART #

1610-0503

DESCRIPTION

For 14-20 Indian models (except 18-20 Chief/Chieftain and 15-20 Scout models)



1603-0329



1603-0330

#### **HEAVY INDUSTRY** SHIFT AND BRAKE PEG

 Direct replacement for stock with rugged style and durable construction

Cast from quality aluminum with premium EPDM rubber

**DESCRIPTION** FOR 14-20 CHIEF CLASSIC/VINTAGE, CHIEFTAIN, ROADMASTER, DARK HORSE (SHIFT PEG ONLY) AND 15-20 SCOUT (SHIFT AND BRAKE PEG)

1603-0329 Chrome  Coordinated style with the complete line of Kuryakyn Heavy Industry accessories

Available in chrome or satin black

**DESCRIPTION** FOR 14-20 CHIEF CLASSIC/VINTAGE, CHIEFTAIN, ROADMASTER, DARK HORSE (SHIFT PEG ONLY) AND 15-20 SCOUT (SHIFT AND BRAKE PEG) (CONT)

1603-0330 Satin black

#### 







PART # DESCRIPTION 1620-0159 Dually ISO®-Pegs w/o adapters

#### ISO®-PEGS

- Give you a custom look and dampen vibration
- Hollow-core neoprene inserts are long-lasting
- $\bullet$  Small peg measures 32 mm in diameter x 11,5 cm long (1 $^{1}/_{4}$ " x  $^{45}/_{8}$ ")
- Large peg measures 38 mm in diameter x 12,5 cm long  $(1^{1}/_{2}^{"} \times 4^{7}/_{8}^{"})$
- $\bullet$  Dually peg measures 64 mm wide x 12,5 cm long (2 $^{1}/_{2}$ " x 5")
- Sold in pairs

NOTE: Require the use of Kuryakyn tapered footpeg adapters; see page 106.

PART #	DESCRIPTION
1620-0158	Large ISO®-Pegs w/o adapters
1620-0157	Small ISO®-Pegs w/o adapters



1620-0924

### **TRIDENT ISO®-PEGS**


- An updated design of the original ISO®-Pegs
- Look great with stock or custom footrests
- All styles sold in pairs

NOTE: Require the use of Kuryakyn tapered footpeg adapters; see page 106.

PART #	DESCRIPTION
CHROME	
1620-0923	Small Trident pegs (11,5 cm x 32 mm $(4^5/8" \times 1^1/4"))$ w/o adapters
1620-0924	Large Trident pegs (12,5 cm x 38 mm $(4^7/8" \times 1^1/2"))$ w/o adapters
1620-0925	Dually Trident pegs (11,5 cm x 32 mm $(4^1/2^n \times 1^1/4^n))$ w/o adapters

PART #	DESCRIPTION
GLOSS BLACK	
1620-1082	Small Trident pegs w/o adapters
1620-1083	Large Trident pegs w/o adapters
1620-1084	Dually Trident pegs w/o adapters

1620-1084





#### **DILLINGER FOOTPEGS**

- Multi-piece construction with contrasting finishes and a unique pass-through design for an aggressive look and feel
- Cast from high-quality aluminum with steel splined adapters
- Multi-piece housing blends textured and smooth surface finishes for a killer look
- Raised features on the top surface provide traction
- Splined adapters allow precise peg angle adjustability to dial in preferred placement

PART #	DESCRIPTION
SILVER	
1620-1875	Footpegs w/ male-mount ends
1620-1873	Footpegs w/o male-mount ends

- Available in silver or satin black finish
- Sold in pairs

NOTE: Pegs without splined adapters require model-specific adapters (sold separately, see page 106).

PART #	DESCRIPTION
SATIN BLACK	
1620-1876	Footpegs w/ male-mount ends
1620-1874	Footpegs w/o male-mount ends

All part numbers in **BLUE** are new for 2020.

1620-1082

WINDSHIELDS & FAIRINGS

AUDIO, COMMUNICATION & MOUNTS

**SADDLEBAGS** & LUGGAGE

**SEATS &** SISSY BARS

**EXHAUST** 

FUEL/AIR SYSTEMS

**ENGINE** 

TRANSMISSION & DRIVELINE

**GASKETS** & SEALS

**ELECTRICAL** 

LIGHTING

HANDLEBARS, CONTROLS & MIRRORS

**CABLES** 

**BRAKES** 

TANKS & **OIL FILTERS** 

DASHES & GAUGES

FRAMES & SUSPENSION

**FENDERS** & LICENSE **PLATE FRAMES** 

FOOTRESTS & FLOORBOARDS

WHEELS & AXLES

AUDIO, COMMUNICATION & MOUNTS

**SADDLEBAGS** & LUGGAGE

> **SEATS &** SISSY BARS

> > **EXHAUST**

FUEL/AIR SYSTEMS

**ENGINE** 

TRANSMISSION & DRIVELINE

> **GASKETS** & SEALS

ELECTRICAL

LIGHTING

HANDLEBARS, CONTROLS & MIRRORS

**CABLES** 

**BRAKES** 

**TANKS & OIL FILTERS** 

**DASHES** & GAUGES

FRAMES & SUSPENSION

**FENDERS** & LICENSE **PLATE FRAMES** 

**FOOTRESTS & FLOORBOARDS** 

> WHEELS & AXLES

HARDWARE, **COVERS & GENERAL** 

#### KURYAKYN®



#### **SWINGWING PEGS**

- A convenient alternative to forward controls
- Our clever cruise pegs feature a fold-forward design
- Secondary fold-out peg extends 76 mm (3") forward and locks into place for added legroom and comfort

Ominous black widow design nestled in the rubber pads

NOTE: Require the use of Kuryakyn tapered footpeg adapters; see page 106.

Sold in pairs

**WIDOW PEGS** 

• Full custom footpeg design

NOTE: Require the use of Kurvakyn splined footpeg adapters; see page 106.

PART #	DESCRIPTION
1620-0423	SwingWing pegs w/o adapters





#### **ZOMBIE™ PEGS**

- Feature a sinister chrome spire point and a skull nestled between the rubber pads
- Chrome bodies with rubber pads
- Sturdy, rugged pegs design
- Sold in pairs

NOTE: Require the use of Kuryakyn tapered footpeg adapters; see page 106.

PART # DESCRIPTION 1620-0278 Footpegs w/o adapters



PART #	DESCRIPTION
1611-0016	Widow pegs w/o adapters

Chrome

Gloss black

# 1620-1867 PHANTOM FOOTPEGS 1620-1868 Constructed from quality A380 aluminum • Durable EPDM rubber pads provide traction, vibration dampening, and will not harden, crack or wear over time • Require splined adapters (sold separately) allow peg angle DESCRIPTION adjustability to dial in your preferred placement PART #

1620-1867

1620-1868

1603-0358

#### PHANTOM SHIFT/BRAKE PEGS

Constructed from A380 aluminum

Available in chrome or gloss black

Sold in pairs

- Durable EPDM rubber provides traction and will not harden, crack or wear over time
- Direct replacement for the stock shift peg on all Indian models, and also replaces the brake peg on Indian Scout models

1603-0354 Available in chrome or gloss black PART # DESCRIPTION FOR 14-20 CHIEF CLASSIC/VINTAGE, CHIEFTAIN, ROADMASTER, DARK HORSE (SHIFT PEG ONLY) AND 15-20 SCOUT (SHIFT AND BRAKE PEG) 1603-0358 Chrome 1603-0354 Gloss black

#### **KURYAKYN**



**HEX FOOTPEGS** 

• Hex Pegs are a perfect blend of form and function

Hex Pegs are a perfect blend of form and function
Heavy-duty aluminum housings showcase an angular

design with smooth beveled edges that provide depth

to deliver traction, style, and vibration-dampening comfort

Premium EPDM rubber inserts feature the same geometric pattern

• Durable EPDM rubber inserts will not harden, crack or wear over time

FOR 14-20 CHIEF CLASSIC/VINTAGE, CHIEFTAIN, ROADMASTER, DARK HORSE (SHIFT PEG ONLY) AND 15-20 SCOUT (SHIFT AND BRAKE PEG)

- Heavy-duty aluminum housings showcase an angular design with smooth beveled edges that provide depth
- Premium EPDM rubber inserts feature the same geometric pattern to deliver traction, style, and vibration-dampening comfort
- A380 aluminum housings

**HEX SHIFT PEGS** 

A380 aluminum housings

PART #

1603-0346

• Durable EPDM rubber inserts will not harden, crack or wear over time

PART #	DESCRIPTION
CHROME	
1620-1869	Footpegs w/ male-mount ends
1620-1871	Footpegs w/o male-mount ends

- Styled to match the complete line of Kuryakyn Hex accessories
- Splined adapters allow precise peg angle adjustability to dial in preferred placement
- Chrome or satin black finishes

NOTE: Pegs without splined adapters require model-specific adapters (sold separately, see page 106).

PART #	DESCRIPTION
SATIN BLACK	
1620-1870	Footpegs w/ male-mount ends
1620-1872	Footpegs w/o male-mount ends

# 1603-0346

• Styled to match the complete line of Kuryakyn Hex accessories

- Splined adapters allow precise peg angle adjustability to dial in preferred placement
- · Chrome or satin black finishes

PART # DESCRIPTION
FOR 14-20 CHIEF CLASSIC/VINTAGE, CHIEFTAIN, ROADMASTER, DARK HORSE
(SHIFT PEG ONLY) AND 15-20 SCOUT (SHIFT AND BRAKE PEG) (CONT)
1603-0347 Satin black

1620-1788

DESCRIPTION

Chrome

**THRESHER FOOTPEGS** 

- Sleek and subtly aggressive with a unique shark toothinspired knurled rubber surface that delivers sharp style, excellent grip, and all-day vibration-dampening comfort
- Streamlined aluminum housings combined with soft EPDM rubber and sturdy steel adapters

PART #	DESCRIPTION
CHROME	
1620-1786	W/ male-mount adapters
1620-1788	W/o mount

 Available with without adapters for a wide range of fitment using model-specific splined adapters (sold separately)

1620-1789

- Chrome or satin black finish
- Sold in pairs

PART #	DESCRIPTION
SATIN BLACK	
1620-1787	W/ male-mount adapters
1620-1789	W/o mount

#### THRESHER SHIFT AND BRAKE PEGS

- $\bullet$  Streamlined aluminum housings wrapped in soft EPDM rubber
- Knurled rubber features a shark toothinspired design and offers ideal traction
- Available in chrome or satin black trim

PART # DESCRIPTION
FOR 14-19 CHIEF CLASSIC/VINTAGE, CHIEFTAIN, ROADMASTER, DARK HORSE
(SHIFT PEG ONLY) AND 15-19 SCOUT (SHIFT AND BRAKE PEG)
1603-0340 Chrome

PART # DESCRIPTION
FOR 14-19 CHIEF CLASSIC/VINTAGE, CHIEFTAIN, ROADMASTER, DARK HORSE
(SHIFT PEG ONLY) AND 15-19 SCOUT (SHIFT AND BRAKE PEG) (CONT)
1603-0341 Satin black

1603-0340

All part numbers in BLUE are new for 2020.

WINDSHIELDS & FAIRINGS

AUDIO, COMMUNICATION & MOUNTS

SADDLEBAGS & LUGGAGE

SEATS & SISSY BARS

EXHAUST

FUEL/AIR SYSTEMS

**ENGINE** 

TRANSMISSION & DRIVELINE

GASKETS & SEALS

**ELECTRICAL** 

LIGHTING

HANDLEBARS, CONTROLS & MIRRORS

**CABLES** 

BRAKES

TANKS & OIL FILTERS

DASHES & GAUGES

FRAMES & SUSPENSION

FENDERS & LICENSE PLATE FRAMES

FOOTRESTS & Floorboards

WHEELS & AXLES

1603-0341

AUDIO, COMMUNICATION & MOUNTS

**SADDLEBAGS** & LUGGAGE

**SEATS &** SISSY BARS

**EXHAUST** 

FUEL/AIR **SYSTEMS** 

**ENGINE** 

TRANSMISSION & DRIVELINE

> **GASKETS** & SEALS

**ELECTRICAL** 

LIGHTING

HANDLEBARS, CONTROLS & MIRRORS

**CABLES** 

**BRAKES** 

**TANKS & OIL FILTERS** 

**DASHES** & GAUGES

FRAMES & SUSPENSION

**FENDERS** & LICENSE **PLATE FRAMES** 

**FOOTRESTS & FLOORBOARDS** 

> WHEELS & AXLES

HARDWARE, **COVERS & GENERAL** 

#### KURYAKYNM



• Industrial MX-style pegs • Durable cast-aluminum construction

 Serrated, toothed footpeg top surface provides non-slip traction during aggressive riding • Footpegs measure 11,5 cm L x 42 mm W x

33 mm thick (4,6" x 1,64" x 1,29")

• Sold in pairs

**RIOT FOOTPEGS** 

PART # DESCRIPTION **FOOTPEGS** 1620-1706 Satin black textured NOTE: Require Kuryakyn model-specific adapters (sold separately, see page 106).

PART # **DESCRIPTION** FOOTPEGS (CONT) Bead-blasted silver 1620-1707



**RIOT SHIFT/BRAKE PEGS** 

- Industrial MX-style pegs
- Durable cast-aluminum construction
- Serrated, toothed footpeg top surface provides non-slip traction during aggressive riding

PART # DESCRIPTION FOR 14-20 CHIEF CLASSIC/VINTAGE, CHIEFTAIN, ROADMASTER, DARK HORSE (SHIFT PEG ONLY) AND 15-20 SCOUT (SHIFT AND BRAKE PEG)

1603-0322 Satin black textured

- Measure 64 mm L x 32 mm W (2<sup>1</sup>/<sub>2</sub>" x 1<sup>1</sup>/<sub>4</sub>")
- Do not include mounting hardware
- Sold each

PART # DESCRIPTION FOR 14-20 CHIEF CLASSIC/VINTAGE, CHIEFTAIN, ROADMASTER, DARK HORSE (SHIFT PEG ONLY) AND 15-20 SCOUT (SHIFT AND BRAKE PEG) (CONT)

1603-0323 Bead-blasted silver







PART # DESCRIPTION 1624-0309 Toe rest cruise pegs



#### KINETIC SHIFT AND BRAKE PEG

**TOE-REST CRUISE PEGS** 

Sold in pairs

- Shift through gears or stop on a dime in style
- Direct replacement and includes a 9,5 mm (<sup>3</sup>/<sub>8</sub>") spacer to adjust the position during installation

• Minimalist toe rest mounts attach directly to engine guard to allow heel to sit on floorboard with front of foot resting just behind engine guard

• Fit stock 32 mm (11/4") round engine guards

DESCRIPTION FOR 14-19 CHIEF CLASSIC/VINTAGE, CHIEFTAIN, ROADMASTER, DARK HORSE (SHIFT PEG ONLY) AND 15-19 SCOUT (SHIFT AND BRAKE PEG)



DESCRIPTION FOR 14-19 CHIEF CLASSIC/VINTAGE, CHIEFTAIN, ROADMASTER, DARK HORSE (SHIFT PEG ONLY) AND 15-19 SCOUT (SHIFT AND BRAKE PEG) (CONT) Gloss black

AUDIO, COMMUNICATION & MOUNTS

SADDLEBAGS & LUGGAGE

SEATS & SISSY BARS

**EXHAUST** 

FUEL/AIR SYSTEMS

**ENGINE** 

TRANSMISSION & DRIVELINE

GASKETS & SEALS













ELECTRICAL

LIGHTING

HANDLEBARS, CONTROLS & MIRRORS

CABLES

\_

**BRAKES** 

TANKS & OIL FILTERS

DASHES & GAUGES

FRAMES &

SUSPENSION

FENDERS & LICENSE PLATE FRAMES

FOOTRESTS & FLOORBOARDS

WHEELS & AXLES

HARDWARE, COVERS & GENERAL

**ADJUSTABLE SERRATED FOOTPEGS** 

- Fully CNC-machined from solid 6061-T6 bar
- Super strong, yet lightweight two-piece construction
- Wider foot surface for a comfortable ride
- Serrated surface provides a good bite to the bottom of your shoe
- Full 360° footpeg rotation makes these footpegs perfect for any application

- Pitch adjustment screw always keeps them in a good riding position
- Available in your choice of raw billet aluminum or our hard black anodized finish
- Available in many different shapes and sizes

FOR 15-20 SCOUT MODELS (FRONT)	
PART #	DESCRIPTION
LONG: 11,5 CM LONG X 64 MM WIDE X 25 MM TH	ICK ( 4 <sup>1</sup> / <sub>2</sub> " X 2 <sup>1</sup> / <sub>2</sub> " X 1")
1620-1708	Raw aluminum
1620-1709	Black anodized
SHORT: 84 MM LONG X 64 MM WIDE X 25 MM THICK (35/16" X 21/2" X 1")	
1620-1710	Raw aluminum
1620-1711	Black anodized
NARROW: 4,1 CM L X 38 MM W X 21 MM THICK (43/16" X 11/2" X 13/16")	
1620-1712	Raw aluminum
1620-1713	Black anodized

PART #	DESCRIPTION	
HEEL: 4,1 CM L X 98 MM W X 21 MM THICK (4 <sup>3</sup> / <sub>16</sub> " X 3 <sup>7</sup> / <sub>8</sub> " X <sup>13</sup> / <sub>16</sub> ")		
1620-1714	Raw aluminum	
1620-1715	Black anodized	
STUBBY: 76 MM L X 38 MM W X 21 MM THICK (3" X 11/2" X 13/16")		
1620-1716	Raw aluminum	
1620-1717	Black anodized	



- Footrests feature an intricately CNC-machined tread pattern in the top surface for optimal footing
   Much lighter than stock and have an angled design
- for better road clearance when cornering

   Machined from solid blocks of 6061-T6 billet aluminum
- Full 360° footpeg rotation makes these footpegs perfect for any application

PART #	DESCRIPTION
FOR 15-20 SCOUT MODELS (FRONT)	
1620-1718	Raw aluminum

- Footpegs have Joker's exclusive pitch adjustment screw to maintain the proper upward angle of the peg
- Dimensions 83 mm L x 32 mm W (31/4" x 11/4")
- Available in hard black anodized or raw aluminum finish

PART #	DESCRIPTION
FOR 15-20 SCOUT MODELS (FRONT) (CONT)	
1620-1719	Black

1620-1719

All part numbers in **BLUE** are new for 2020.

1620-1718

AUDIO, COMMUNICATION & MOUNTS

**SADDLEBAGS** & LUGGAGE

**SEATS &** SISSY BARS

**EXHAUST** 

FUEL/AIR **SYSTEMS** 

**ENGINE** 

TRANSMISSION & DRIVELINE

> **GASKETS** & SEALS

**ELECTRICAL** 

LIGHTING

HANDLEBARS, CONTROLS & MIRRORS

CABLES

**BRAKES** 

**TANKS & OIL FILTERS** 

**DASHES** & GAUGES

FRAMES & SUSPENSION

**FENDERS** & LICENSE **PLATE FRAMES** 

**FOOTRESTS & FLOORBOARDS** 

> WHEELS & AXLES

HARDWARE, **COVERS &** GENERAL





• Complement the rest of the V-line billet products

• Mounting hardware included

• Available in chrome or Reverse Cut gloss black powdercoated finish

PART #	DESCRIPTION
FOR 15-20 SCOUT MODELS	
1620-1645	Chrome

PART #	DESCRIPTION
FOR 15-20 SCOUT MODELS (CONT)	
1620-1646	Reverse Cut



#### SHIFT PEG EXTENDER

- Manufactured from billet stainless steel with a highly polished finish

• Extends shift peg out 38,1 mm (11/2") PART #

DESCRIPTION 1603-0359

14-20 Chief/Chieftain/Roadmaster/Springfield Models



#### **REAR FOLDING FOOTPEG ADAPTERS**

- CNC-machined 6061-T6 billet aluminum with a brilliant chrome or black anodized finish
- 32 mm (1<sup>1</sup>/<sub>4</sub>") diameter
- Attach with the stock footpeg pin and then attached with an 8 mm (5/16") bolt to the adapters
- Allow the use of standard H-D male-mount style footpegs to be used on Indian models
- Sold in pairs

PART #	DESCRIPTION
FOR CHIEF/CHIEFTAIN 14-18	
1620-1245	Chrome



PART # DESCRIPTION FOR CHIEF/CHIEFTAIN 14-18 (CONT) Black anodized 1620-1246



#### 

#### **TAPERED FOOTPEG ADAPTERS**

- For use with Kurvakyn footpegs and floorboards that do not have end mounts
- Beautiful chrome finish
- Sold in pairs

PART #	FITS MODEL
1620-1557	For 15-20 Scout (front only)



#### 

#### **SPLINED ADAPTER MOUNTS**

- Provide slip-free mounting of Kuryakyn ISO®-Boards™ and other Kuryakyn footpeg and foot control accessories that require splined peg adapter mounts
- Sold in pairs

PART #	FITS MODEL
1620-1558	For 15-20 Scout (front only)





0203-0610



0204-0502

**SADDLEBAGS** & LUGGAGE

**SECTION 20** 

WINDSHIELDS & FAIRINGS

AUDIO, COMMUNICATION & MOUNTS

**SEATS &** SISSY BARS

**EXHAUST** 

FUEL/AIR SYSTEMS

**ENGINE** 

TRANSMISSION & DRIVELINE

**GASKETS** & SEALS

**ELECTRICAL** 

LIGHTING

HANDLEBARS, CONTROLS & MIRRORS

**CABLES** 

**BRAKES** 

TANKS &

**OIL FILTERS** 

DASHES & GAUGES

FRAMES & SUSPENSION

**FENDERS** & LICENSE **PLATE FRAMES** 

FOOTRESTS & **FLOORBOARDS** 

WHEELS & AXLES

HARDWARE, COVERS & GENERAL

**LACED WHEEL ASSEMBLIES** 

- Classic spoke design
- Available in 50 or 60 spoke styles
- Chrome billet aluminum hubs with polished stainless steel spokes and polished stainless steel nipples
- Chrome-plated steel rims
- Wheels come completely assembled and are trued to less than 0,005" runout
- Accept CMV tubes (except 16"x3.5" wheels, which use an SMV tube)

•	Sealed	design	allows	tubeless	tires	to	be	use	C

- Stock pulleys and rotors can be used
- Front and rear applications for most popular models
- Sizes available for custom applications

NOTE: 21" front wheel applications cannot use factory front fender. It is the installer's responsibility to determine the required changes.

FRONT WHEELS		
SIZE	RADIAL LACED 50-SPOKE	CROSS LACED 60-SPOKE
16 x 3.50 for all 14-20 models (except Scout)	0203-0603	0203-0604
18 x 3.50 for all 14-20 models (except Scout)	0203-0605	0203-0606
21 x 3.50 for all 14-20 models (except Scout)	0203-0607	0203-0608
16 x 3.50 for 15-20 Scout	0203-0609	0203-0610

#### RADIAL LACED CROSS LACED SIZE 50-SPOKE 60-SPOKE 16 x 5.50 for all 14-19 models (except Scout) 0204-0502 0204-0503 18 x 5.50 for all 14-19 models (except Scout) 0204-0504 0204-0505 16 x 3 50 for 15-19 Scout 0204-0506 0204-0507



#### FRONT WHEEL BEARING AND SEAL KIT

- High-speed bearings are manufactured to ABEC 3 precision levels
- Triple-lip rubber seals keep the grease in and the water and dirt out

PART # 0215-0092 Chevron SRI 2 grease contains rust and oxidation inhibitors (-29 °C to 177 °C (-20 °F to 350 °F))

• Double-lip type TC seals with stainless steel garter springs



For 14-20 Chief Classic/Vintage, Chieftain, 15-20 Roadmaster, Scout, Scout Sixty, 16-20 Springfield



#### **LAYDOWN LICENSE PLATE** AND DOUBLE FLAG HOLDER

- Designed for a custom "laydown" look; replaces plastic OEM part
- Made of high-quality stainless steel that is hand-polished to a brilliant finish
- Flagpoles are topped with chrome finials and include clips to keep flags in place at pole tops
- Mounts easily and will remain sturdy, even at highway speeds
- Accommodates 15 cm x 23 cm (6" x 9") flags (not included)

PART #	DESCRIPTION
2030-1017	For 14-20 Chief/Chieftain, 15-20 Roadmaster

# **KURYAKYN**

#### **PASSENGER DRINK HOLDER**

- Mounts to the right side of the factory Tour Trunk
- Quick-detach design leaves only a small satin black bracket visible when holder is removed
- Mesh basket has rubber "fingers" that grip to hold a variety of cup or bottle shapes/sizes securely in place

PART #	DESCRIPTION

0603-0739	For 15-20 Roadmaster (except 17-18 Roadmaste
	Classic) and 14-20 Chieftains with a Tour Trunk

#### **FLEXFIT HATS**

- Custom embroidered patch adhered to the original FlexFit comfort stretch hat
- Made from a 98% cotton, 2% spandex blend
- Hats are lightweight, durable, breathable and stretch easily, yet retain their original shape after continuous use

PART #	SIZE
2501-2233	S/M

Available in black

PART # 2501-2234

Available in sizes S/M or L/XL





All part numbers in BLUE are new for 2020.

107

OEM QUICK REFERENCE

DEM CROSS-REFERENCE									
	YEAR	BATTERY	SPARKPLUG NGK	SPARKPLUG CHAMPION	CHAIN/BELT	SPROCKET FRONT	SPROCKET REAR	TIRE SIZE/LOAD INDEX FRONT	TIRE SIZE/LOAD INDEX REAR
INDIAN									
FTR1200/S	2019-20	YTX14H-BS	MR7F	RG4PHP	525 x 120	17T	49T	120/70R19 60V	150/80R18 70V
Scout	2015-2020	YTX14AH-BS	MR7F	RG4PHP	22mm x 141T	28T	66T	130-90B16 67H	150/80B16 67H
Scout Sixty	2016-2020	YTX14AH-BS	MR7F	RG4PHP	22mm x 141T	28T	66T	130/90-16 72H	150/80-16 71H
Scout Bobber	2018-2020	YTX14AH-BS	MR7F	RG4PHP	22mm x 141T	28T	66T	130/90-16 73H	150/80-16 71H
Scout Bobber 20	2020	YTX14AH-BS	MR7F	RG4PHP	22mm x 141T	28T	66T	130/90-16 73H	150/80-16 71H
Scout 100th Anniversary	2020	YTX14AH-BS	MR7F	RG4PHP	22mm x 141T	28T	66T	130/90-16 73H	150/80-16 71H
Chief Dark Horse	2016-2020	YTX20HL-BS	DCPR8E	RA4HC	24mm x 152T	30T	66T	130/90B16 73H	180/65B16 81H
Chief	2018	YTX20HL-BS	DCPR8E	RA4HC	24mm x 152T	30T	66T	130/90B16 73H	180/65B16 81H
Chief Classic	2014-2018, 2020	YTX20HL-BS	DCPR8E	RA4HC	24mm x 152T	30T	66T	130/90B16 73H	180/65B16 81H
Chief Vintage	2014-2020	YTX20HL-BS	DCPR8E	RA4HC	24mm x 152T	30T	66T	130/90B16 73H	180/65B16 81H
Springfield Dark Horse	2018-2020	YTX20HL-BS	DCPR8E	RA4HC	24mm x 152T	30T	66T	130/60B19 61H	180/60R16 80H
Springfield	2016-2020	YTX20HL-BS	DCPR8E	RA4HC	24mm x 152T	30T	66T	130/90B16 73H	180/60R16 80H
Chieftain	2014-2020	YTX20HL-BS	DCPR8E	RA4HC	24mm x 152T	30T	66T	130/60B19 61H	180/60R16 80H
Chieftain Dark Horse	2016-2020	YTX20HL-BS	DCPR8E	RA4HC	24mm x 152T	30T	66T	130/60B19 61H	180/60R16 80H
Chieftain Classic	2018-2020	YTX20HL-BS	DCPR8E	RA4HC	24mm x 152T	30T	66T	130/90B16 73H	180/60R16 80H
Chieftain Limited	2017-2020	YTX20HL-BS	DCPR8E	RA4HC	24mm x 152T	30T	66T	130/60B19 61H	180/60R16 80H
Chieftain Elite	2017-2018, 2020	YTX20HL-BS	DCPR8E	RA4HC	24mm x 152T	30T	66T	130/60B19 61H	180/60R16 80H
Roadmaster Classic	2017-2018	YTX20HL-BS	DCPR8E	RA4HC	24mm x 152T	30T	66T	130/90B16 73H	180/60R16 80H
Roadmaster	2015-2020	YTX20HL-BS	DCPR8E	RA4HC	24mm x 152T	30T	66T	130/90B16 73H	180/60R16 80H
Roadmaster Elite	2018-2020	YTX20HL-BS	DCPR8E	RA4HC	24mm x 152T	30T	66T	130/90B16 73H	180/60R16 80H
Challenger	2020	N/A	N/A	N/A	N/A	N/A	N/A	130/90B16 66H	180/60R16 80H
Challenger Dark Horse	2020	N/A	N/A	N/A	N/A	N/A	N/A	130/90B16 66H	180/60R16 80H
Challenger Limited	2020	N/A	N/A	N/A	N/A	N/A	N/A	130/90B16 66H	180/60R16 80H



		Beits, arive	50	Custom Dynamics (CON1)	
A		Beverage holders	107	Brake lights	69
Accessory bags	26	Blue Streak		Fog lights	65
Accutronix		Spark plug wires	57	Headlight mounting brackets	68
Floorboards	97	Bluetooth audio controller	19	Isolator modules	61
Folding rear footpeg adapters	106	Bluetooth communication sys	items 19	LED headlamps	62, 65
Side-mount license		Booster wings	7	LED passing lamps	65
plate frames	96	Brake cables	82	License plate frames, LED	96
Adaptive headlights	63-64	Brake levers	74	Lighting clamps	68
Air cleaner covers	49	Brake levers, handlebar	74	Passing lamp adapters	69
Air cleaners/kits	49-51	Brake light flasher modules	69	Run/turn/brake modules	69
Air filter pre-filter	49	Brake lights	69	Turn signals	67
Air filters	51	Brake line fittings	85	Wire connector	61
Air horns	60	Brake lines	85	Cycle Visions	
Air intake assemblies emission control regulatory information	4	Brake master cylinder covers	73	Sissy bar side plates	39
All Balls	4	Brake pads	83, 85	<u> </u>	
Steering stem bearings	91	Brake pads/shoes	84	D	
Wheel bearings/seals	107	Brake pedal pads	100	Dash accents/trims	89
Wheel bearings/seals	107	Brake pegs	100, 102-104	DASHES & GAUGES	89
Alto		Brake rotors	83	Derby covers	54
Clutch plate kits	55	Brake/turn/run light	40	Digital display for	
Andrews		control modules	69	Power Commander	47
Cams	52	BRAKES	83-85	Dipsticks, oil	86
Armrests	28, 34	Bulbs Bulbs, LED	70	DP Brakes	
Audio communication systems	19		70	Brake pads	85
AUDIO, COMMUNICATION		Burly Backpacks	27	Drag Specialties Seats	
& MOUNTS	18-20	Luggage	27	Backrests	38
Auto clutch kits	54	Tool roll	27	Seats	29-30
Autolite		By-pass valves, oil	88	ocais	2700
Spark plugs	57	by pass valves, on		Drag Specialties	
Avon Performance		C		Air filters	51
Grips	77-78	CARLEC	01.00	Batteries	58
Heated grips	78	CABLES Cables alutab	81-82	Brake pads	83
<b>.</b>		Cables, clutch	81	Grip covers	75
В		Cam cover accents	52 20	Handlebar lever covers	75
Back seat bags	21-22	Camera/camcorder mounts Cams	52	Ignition coils	57
Backpacks	27	Cams emission control		Laced wheel assemblies	107
Backrest luggage/bags	21	regulatory information	4	Oil filters	86
Backrest mount kits	39	CANbus modules	69	Spark plug wires	57 107
Backrest pads	31,34	CARB emission control		Drink holders Drive belts	56
Backrests	31-33, 38	regulatory information	4	Driving light bezels	66
Badlands	01 00,00	Carburetors and part kits em		Driving lights	65-66
Run/turn/brake light		control regulatory information		Duffle bags	24
control modules	68	Clutch cables	81-82	Dust seals	56
Baffles	45	Clutch kits/discs/springs	52, 54-55	Dynamat beat the heat kit	37
Bags, duffle	24	Clutch levers	74	Dynamat sound	
Bags, rack	21	Clutch levers, handlebar	74	control fairing kits	19
Bar end mirrors/systems	80	Clutch shaft arm	55 55	Dynojet	
Barnett		Clutches/kits Cobra	33	Digital display for	
Cables	81	Fuel injection controllers	48	Power Commander	47
Clutch shaft arm	55	Mufflers	46	Ignition quick shifters	55
Clutches/kits	55	Communication systems/acc		Power Commanders	47
Bassani		Control cables	82	Power Vision 3	47
Exhaust end caps	41	Control levers	74	E	
Exhaust systems	40	Coolant hose covers	52	E Company	
Mufflers	41-42	Cooler bags	25	EBC	
Batteries	58-59	Coolers, oil	88	Brake pads	84
Bearings, steering stem	91	Cruise pegs	104	Brake rotors	83
Bearings/seals, wheel	107	Cup holders	107	Clutch kits	52
Belt Drives Ltd.		Custom Dynamics		Electric easy shift speed shifter kit	56
Drive belts	56	Brake light flasher modules	69	ELECTRICAL	57-61

Electrical emission control		Fuel flow tuners emission control		J.W. Speaker	
regulatory information	4	regulatory information	4	Adaptive LED headlights	62-64
Electronics mounts	20	Fuel injection controllers	48	Headlights	62-64
Emission control	_	FUEL/AIR SYSTEMS	47-51	LED fog lights	66
regulatory information	4	Fuel/air systems emission control		Jacket roll	26
Emissions Information	4	regulatory information	4	Jagg	
ENGINE	52	Fuelpak	48	Hose finishers	87
Engine emission control regulatory information	4			Hose separators	87
EXHAUST	40-46	G		Oil bypass valves	88
Exhaust baffles	45	GASKETS & SEALS	56	Oil coolers	87
Exhaust emission control		Gauge accents	89	Oil coolers/repl. parts	88
regulatory information	4	GPS mounts	20	Oil filter adapters	86
Exhaust end caps/tips	41	Grip covers	75	Oil filters	86
Exhaust products emission control	4	Grips	75-78	Oil hose upgrade kit	87
regulatory information  Exhaust systems/mufflers 40-4	<u>4</u> 2, 44-46			Oil lines	87
Exhausi systems/mailiers 40-4	2, 44-40	H		Thermal switches	60
E		Hand guards	79	Joker Machine	
		Handgrips	75-76	Brake/clutch levers	74
Fairing sound control kits	19	Handlebar grips	76	Floorboards	98
Fairing turn signal trim	17	Handlebar kits	71	Footpegs	105
Fairings	17	Handlebar lever covers	75	Master cylinder covers	73
Fairings, batwing	14-15	Handlebar risers	73	Pulley covers	56
Fairings/mounting hardware	16-17	Handlebar wiring harnesses/	(1.00	Rear turn signal adapters	68
Fender bibs	39	extensions	61,90	Shift rods	56
Fender luggage racks	27	Handlebars HANDLEBARS, CONTROLS	71-72	Steering stem nuts	91
Fenders	94-95	& MIRRORS	71-80	Sieering siem nuis	71
FENDERS & LICENSE PLATE FRAMES		HARDWARE, COVERS & GENERAL	107	V	
Filler panel lights	68 51	Harness kits, handlebar wiring	61,90	N	
Filters, air Filters, fuel	88	Hats	107	K&N	
Filters, oil	86	Headlamps	63	Air filters	51
Flag holders	107	Headlight mounts/brackets/blocks	68	K&S	
Flare windshields	5		2-65, 70	Dust seals	
Flo		Headsets, audio communication	19		56 56
Oil filters	86	Headwinds		Fork seals	61
Floorboard inserts	99	Bulbs, LED	70	Wire connectors	01
Floorboard mount		Headlamps	63	Khrome Werks	
spreader kit	99	LED fog light bulbs	70	Mufflers	44
Floorboard mounts	99	Heated grip wire extension harness	79	Klock Werks	
		ricalca grip wile exterision names			
Floorboards	97-99	Heated grips	78	Dynamat beat the heat kit	37
Floorboards Fog light bulbs, LED				Dynamat beat the heat kit	37
	97-99	Heated grips Heated seats Helmet communicator systems	78 31,34	Dynamat beat the heat kit  Dynamat sound control fairing kits	37 19
Fog light bulbs, LED	97-99 70	Heated grips Heated seats Helmet communicator systems and accessories	78 31,34 19	Dynamat sound	
Fog light bulbs, LED Fog lights	97-99 70 65-66	Heated grips Heated seats Helmet communicator systems and accessories Hidden trailer hitch	78 31,34 19 90	Dynamat sound control fairing kits	19
Fog light bulbs, LED Fog lights Folding footpeg adapters	97-99 70 65-66 106	Heated grips Heated seats Helmet communicator systems and accessories Hidden trailer hitch Horn covers	78 31,34 19 90 60	Dynamat sound control fairing kits Fenders	19 94-95
Fog light bulbs, LED Fog lights Folding footpeg adapters Foot/shifter pegs	97-99 70 65-66 106 102	Heated grips Heated seats Helmet communicator systems and accessories Hidden trailer hitch Horn covers Horns	78 31,34 19 90 60 60	Dynamat sound control fairing kits Fenders Flare windshields	19 94-95 5
Fog light bulbs, LED Fog lights Folding footpeg adapters Foot/shifter pegs Footpeg adapter mounts Footpeg adapters	97-99 70 65-66 106 102 106 106	Heated grips Heated seats Helmet communicator systems and accessories Hidden trailer hitch Horn covers Horns Hose finishers	78 31,34 19 90 60 60 87	Dynamat sound control fairing kits  Fenders  Flare windshields  Floorboard mounting kits	19 94-95 5 99
Fog light bulbs, LED Fog lights Folding footpeg adapters Foot/shifter pegs Footpeg adapter mounts Footpeg adapters	97-99 70 65-66 106 102 106 106	Heated grips Heated seats Helmet communicator systems and accessories Hidden trailer hitch Horn covers Horns Hose finishers Hose separators	78 31,34 19 90 60 60 87 87	Dynamat sound control fairing kits Fenders Flare windshields Floorboard mounting kits Handlebar kits	19 94-95 5 99 71
Fog light bulbs, LED Fog lights Folding footpeg adapters Foot/shifter pegs Footpeg adapter mounts Footpeg adapters Footpegs	97-99 70 65-66 106 102 106 106	Heated grips Heated seats Helmet communicator systems and accessories Hidden trailer hitch Horn covers Horns Hose finishers Hot Wings	78 31,34 19 90 60 60 87	Dynamat sound control fairing kits  Fenders  Flare windshields  Floorboard mounting kits  Handlebar kits  Handlebars	19 94-95 5 99 71 71-72
Fog light bulbs, LED Fog lights Folding footpeg adapters Foot/shifter pegs Footpeg adapter mounts Footpeg adapters Footpegs FOOTRESTS & FLOORBOARDS	97-99 70 65-66 106 102 106 106 100-106 97-106	Heated grips Heated seats Helmet communicator systems and accessories Hidden trailer hitch Horn covers Horns Hose finishers Hot Wings Hydraulic brake line fittings	78 31,34 19 90 60 60 87 87 7	Dynamat sound control fairing kits  Fenders Flare windshields Floorboard mounting kits Handlebar kits Handlebars Hats	19 94-95 5 99 71 71-72
Fog light bulbs, LED Fog lights Folding footpeg adapters Foot/shifter pegs Footpeg adapter mounts Footpeg adapters Footpegs FOOTRESTS & FLOORBOARDS Fork bags	97-99 70 65-66 106 102 106 106 100-106 97-106	Heated grips Heated seats Helmet communicator systems and accessories Hidden trailer hitch Horn covers Horns Hose finishers Hot Wings	78 31,34 19 90 60 60 87 87	Dynamat sound control fairing kits  Fenders  Flare windshields  Floorboard mounting kits  Handlebar kits  Handlebars  Hats iOadapt disc	19 94-95 5 99 71 71-72 107 20
Fog light bulbs, LED Fog lights Folding footpeg adapters Foot/shifter pegs Footpeg adapter mounts Footpeg adapters Footpegs FOOTRESTS & FLOORBOARDS Fork bags Fork seals	97-99 70 65-66 106 102 106 106 100-106 97-106 26 56	Heated grips Heated seats Helmet communicator systems and accessories Hidden trailer hitch Horn covers Horns Hose finishers Hot Wings Hydraulic brake line fittings	78 31,34 19 90 60 60 87 87 7	Dynamat sound control fairing kits  Fenders  Flare windshields  Floorboard mounting kits  Handlebar kits  Handlebars  Hats  iOadapt disc  iOmounts	19 94-95 5 99 71 71-72 107 20
Fog light bulbs, LED Fog lights Folding footpeg adapters Foot/shifter pegs Footpeg adapter mounts Footpeg adapters Footpegs FOOTRESTS & FLOORBOARDS Fork bags Fork seals Fork springs	97-99 70 65-66 106 102 106 106 100-106 97-106 26 56	Heated grips Heated seats Helmet communicator systems and accessories Hidden trailer hitch Horn covers Horns Hose finishers Hot Wings Hydraulic brake line fittings	78 31,34 19 90 60 60 87 87 7	Dynamat sound control fairing kits  Fenders  Flare windshields  Floorboard mounting kits  Handlebar kits  Handlebars  Hats  iOadapt disc  iOmounts  iOskin	19 94-95 5 99 71 71-72 107 20 20 20 95
Fog light bulbs, LED Fog lights Folding footpeg adapters Foot/shifter pegs Footpeg adapter mounts Footpeg adapters Footpegs FOOTRESTS & FLOORBOARDS Fork bags Fork seals Fork springs Four-to-five wire converters	97-99 70 65-66 106 102 106 106 100-106 97-106 26 56 92	Heated grips Heated seats Helmet communicator systems and accessories Hidden trailer hitch Horn covers Horns Hose finishers Hot Wings Hydraulic brake line fittings	78 31,34 19 90 60 60 87 87 7	Dynamat sound control fairing kits  Fenders  Flare windshields  Floorboard mounting kits  Handlebar kits  Handlebars  Hats  iOadapt disc  iOmounts  iOskin  Number plate kit	19 94-95 5 99 71 71-72 107 20 20 20
Fog light bulbs, LED Fog lights Folding footpeg adapters Foot/shifter pegs Footpeg adapter mounts Footpeg adapters Footpegs FOOTRESTS & FLOORBOARDS Fork bags Fork seals Fork springs Four-to-five wire converters FRAMES & SUSPENSION	97-99 70 65-66 106 100 106 100-106 97-106 26 56 92 90 90-93	Heated grips Heated seats Helmet communicator systems and accessories Hidden trailer hitch Horn covers Horns Hose finishers Hose separators Hot Wings Hydraulic brake line fittings Hydraulic brake lines	78 31,34 19 90 60 60 87 7 85 85	Dynamat sound control fairing kits  Fenders  Flare windshields  Floorboard mounting kits  Handlebar kits  Handlebars  Hats  iOadapt disc  iOmounts  iOskin  Number plate kit  Radiator guard	19 94-95 5 99 71 71-72 107 20 20 20 95
Fog light bulbs, LED Fog lights Folding footpeg adapters Foot/shifter pegs Footpeg adapter mounts Footpeg adapters Footpegs FOOTRESTS & FLOORBOARDS Fork bags Fork seals Fork springs Four-to-five wire converters FRAMES & SUSPENSION Front end lowering kits	97-99 70 65-66 106 106 106 106 106 106 107-106 26 56 92 90 90-93 92	Heated grips Heated seats Helmet communicator systems and accessories Hidden trailer hitch Horn covers Horns Hose finishers Hose separators Hot Wings Hydraulic brake line fittings Hydraulic brake lines	78 31,34  19 90 60 60 87 7 85 85 57 55 20	Dynamat sound control fairing kits  Fenders  Flare windshields  Floorboard mounting kits  Handlebar kits  Handlebars  Hats  iOadapt disc  iOmounts  iOskin  Number plate kit  Radiator guard  Seat cooling mat  Seat pan kits	19 94-95 5 99 71 71-72 107 20 20 20 95 52
Fog light bulbs, LED Fog lights Folding footpeg adapters Foot/shifter pegs Footpeg adapter mounts Footpeg adapters Footpegs FOOTRESTS & FLOORBOARDS Fork bags Fork seals Fork springs Four-to-five wire converters FRAMES & SUSPENSION Front end lowering kits Front end suspension systems	97-99 70 65-66 106 100 106 100-106 26 56 92 90 90-93 92 91	Heated grips Heated seats Helmet communicator systems and accessories Hidden trailer hitch Horn covers Horns Hose finishers Hose separators Hot Wings Hydraulic brake line fittings Hydraulic brake lines	78 31,34  19 90 60 60 87 7 85 85 85	Dynamat sound control fairing kits  Fenders  Flare windshields  Floorboard mounting kits  Handlebar kits  Handlebars  Hats  iOadapt disc  iOmounts  iOskin  Number plate kit  Radiator guard  Seat cooling mat  Seat pan kits	19 94-95 5 99 71 71-72 107 20 20 95 52 37
Fog light bulbs, LED Fog lights Folding footpeg adapters Foot/shifter pegs Footpeg adapter mounts Footpeg adapters Footpegs FOOTRESTS & FLOORBOARDS Fork bags Fork seals Fork springs Four-to-five wire converters FRAMES & SUSPENSION Front end lowering kits Front end suspension systems Front fenders	97-99 70 65-66 106 102 106 100-106 97-106 56 92 90 90-93 92 91 94-95	Heated grips Heated seats Helmet communicator systems and accessories Hidden trailer hitch Horn covers Horns Hose finishers Hose separators Hot Wings Hydraulic brake line fittings Hydraulic brake lines  Ignition coils Ignition quick shifters iPhone mounts	78 31,34  19 90 60 60 87 7 85 85 57 55 20	Dynamat sound control fairing kits  Fenders  Flare windshields  Floorboard mounting kits  Handlebar kits  Handlebars  Hats  iOadapt disc  iOmounts  iOskin  Number plate kit  Radiator guard  Seat cooling mat  Seat pan kits  Kuryakyn  Accessory bag	19 94-95 5 99 71 71-72 107 20 20 95 52 37 37
Fog light bulbs, LED Fog lights Folding footpeg adapters Foot/shifter pegs Footpeg adapter mounts Footpeg adapters Footpegs FOOTRESTS & FLOORBOARDS Fork bags Fork seals Fork springs Four-to-five wire converters FRAMES & SUSPENSION Front end lowering kits Front fenders Front fork lowering kits Fuel caps Fuel controllers/modules emission	97-99 70 65-66 106 102 106 100-106 97-106 26 56 92 90 90-93 92 91 94-95 92 86	Heated grips Heated seats Helmet communicator systems and accessories Hidden trailer hitch Horn covers Horns Hose finishers Hose separators Hot Wings Hydraulic brake line fittings Hydraulic brake lines  Ignition coils Ignition quick shifters iPhone mounts	78 31,34  19 90 60 60 87 7 85 85 57 55 20	Dynamat sound control fairing kits  Fenders  Flare windshields  Floorboard mounting kits  Handlebar kits  Handlebars  Hats  iOadapt disc  iOmounts  iOskin  Number plate kit  Radiator guard  Seat cooling mat  Seat pan kits	19 94-95 5 99 71 71-72 107 20 20 95 52 37
Fog light bulbs, LED Fog lights Folding footpeg adapters Foot/shifter pegs Footpeg adapter mounts Footpeg adapters Footpegs FOOTRESTS & FLOORBOARDS Fork bags Fork seals Fork springs Four-to-five wire converters FRAMES & SUSPENSION Front end lowering kits Front fenders Front fork lowering kits Fuel caps Fuel controllers/modules emission control regulatory information	97-99 70 65-66 106 102 106 100-106 97-106 26 56 92 90 90-93 92 91 94-95 92 86	Heated grips Heated seats Helmet communicator systems and accessories Hidden trailer hitch Horn covers Horns Hose finishers Hose separators Hot Wings Hydraulic brake line fittings Hydraulic brake lines  Ignition coils Ignition quick shifters iPhone mounts Isolator modules	78 31,34  19 90 60 60 87 7 85 85 57 55 20	Dynamat sound control fairing kits  Fenders  Flare windshields  Floorboard mounting kits  Handlebar kits  Handlebars  Hats  iOadapt disc  iOmounts  iOskin  Number plate kit  Radiator guard  Seat cooling mat  Seat pan kits  Kuryakyn  Accessory bag  Air cleaners	19 94-95 5 99 71 71-72 107 20 20 95 52 37 37 26 50
Fog light bulbs, LED Fog lights Folding footpeg adapters Foot/shifter pegs Footpeg adapter mounts Footpeg adapters Footpegs FOOTRESTS & FLOORBOARDS Fork bags Fork seals Fork springs Four-to-five wire converters FRAMES & SUSPENSION Front end lowering kits Front fenders Front fork lowering kits Fuel caps Fuel controllers/modules emission control regulatory information Fuel filters	97-99 70 65-66 106 102 106 100-106 97-106 26 56 92 90 90-93 92 91 94-95 92 86	Heated grips Heated seats Helmet communicator systems and accessories Hidden trailer hitch Horn covers Horns Hose finishers Hose separators Hot Wings Hydraulic brake line fittings Hydraulic brake lines  Ignition coils Ignition quick shifters iPhone mounts Isolator modules	78 31,34  19 90 60 60 87 7 85 85 57 55 20	Dynamat sound control fairing kits  Fenders  Flare windshields  Floorboard mounting kits  Handlebar kits  Handlebars  Hats  iOadapt disc  iOmounts  iOskin  Number plate kit  Radiator guard  Seat cooling mat  Seat pan kits  Kuryakyn  Accessory bag  Air cleaners  Backrest mount kits	19 94-95 5 99 71 71-72 107 20 20 95 52 37 37 37
Fog light bulbs, LED Fog lights Folding footpeg adapters Foot/shifter pegs Footpeg adapter mounts Footpeg adapters Footpegs FOOTRESTS & FLOORBOARDS Fork bags Fork seals Fork springs Four-to-five wire converters FRAMES & SUSPENSION Front end lowering kits Front fenders Front fork lowering kits Fuel caps Fuel controllers/modules emission control regulatory information	97-99 70 65-66 106 102 106 100-106 97-106 26 56 92 90 90-93 92 91 94-95 92 86	Heated grips Heated seats Helmet communicator systems and accessories Hidden trailer hitch Horn covers Horns Hose finishers Hose separators Hot Wings Hydraulic brake line fittings Hydraulic brake lines  Ignition coils Ignition quick shifters iPhone mounts Isolator modules	78 31,34  19 90 60 60 87 7 85 85 57 55 20	Dynamat sound control fairing kits  Fenders  Flare windshields  Floorboard mounting kits  Handlebar kits  Handlebars  Hats  iOadapt disc  iOmounts  iOskin  Number plate kit  Radiator guard  Seat cooling mat  Seat pan kits  Kuryakyn  Accessory bag  Air cleaners  Backrest mount kits  Bluetooth audio controller  Brake pedal pads	19 94-95 5 99 71 71-72 107 20 20 95 52 37 37 26 50 39

Kuryakyn (CONT)		LED fog lights	66	Seats	34-36
Cam cover accents	52	LED headlamp	62	Sissy bar pads	38
Clutch/brake levers	74	LED headlights	62-65, 70		
Coolant hose covers	52	LED passing lamps	65	N	
Cruise pegs	104	Legend Suspension			
Dipsticks	86	Front end suspension system	ıs 91	NAMZ	
Drink holders/beverage carriers	107	Shock absorbers	93	Handlebar wiring harnesses/	61,90
Driving light bezels	66	Lever covers	75	extensions	
Fairing turn signal trim	17	Levers	74	Heated grip wire extension harn	ess 79 90
Floorboard inserts	99	Levers, brake and clutch	74	Trailer output harness	
Floorboards	97-99	License plate frames	96	Trailer wiring isolator w/ 5-to-4 wi converter	ne 90
Footpeg adapters	106	License plate frames w/ LEDs	96	Number plates	95
Footpegs	100-104	License plate mounts	96	·	
Fuel caps	86	License plates	107	$\mathbf{O}$	
Gauge accents	89	Light brackets/clamps/mount	s 68	OFM ODOSS DEFEDENCE	100
Grips	75-76	LIGHTING	62-70	OEM CROSS REFERENCE	108 88
Horn covers	60	Lights, driving	65	Oil bypass valves	88
Instrument/stereo/		Lights, fog	65	Oil cooler cover	
switch panel accents	89	Los Angeles Choppers		Oil coolers	87-88
Jacket roll	26	Control cables	82	Oil dipsticks	86
LED bulbs	70	Handlebars	72	Oil filter adapters	86
License plate frames	96	Suspension lowering kits	93	Oil filters	86
License plate mounts	96	Lowering kits	93	Oil filters, reusable	86
	1-24, 26	Luggage rack bags	21-22	Oil hose upgrade kits	87
Mechanical cruise assist	79	Luggage racks	27	Oil lines	87
Mini floorboards	98	Luggage, pet carriers	24	Oxygen sensors emission control regulatory information	4
Mirror adapters	80			O <sub>2</sub> eliminators emission control	
Mirrors/components	79-80	M		regulatory information	4
Oil cooler cover	88				
Passing lamp adapter harness	69	Magnum		P	
Pet Palace pet carrier	24	Brake lines/fittings	85	Passenger armrests	28
Primary cover accents	53	Control cables/kits	81	Passing lamp adapters	69
Primary cover caps	53	Marker lights/turn signals	67	Passing lamp harnesses	69
Primary covers	53	Master cylinder covers	73	PC Racing	
Rear fender strip lights/light bars		Mechanical cruise assist	79	Shock absorbers	92-93
Rear master cylinder covers	73	Memphis Shades		Pegs, foot/shifter	102
Saddle shields	39	Batwing fairing	14-15	Performance Machine	.02
Saddlebag cooler	25	Booster wings	7	Air cleaners/kits	50
Saddlebag top trim	28	Bullet fairing	16	Pet carrier luggage	24
Saddlebags	25	Cafe fairing	17	PIAA	
Shift levers	100	Fairing mounting hardware	17	Bulbs	70
	100-104	Gauntlet fairings	16	Pillion pads	32-33
Sissy bar bags	21	Hand guards	79	Pingel	02 00
Sound bars	18	Hot Wings	7	Electric easy shift	
Speaker pods	18	Quick change windshield m	ounting	speed shifter kit	56
Splined footpeg adapter mounts		hardware	10	Floorboard mount spreader kit	99
Starter covers	60	Road Warrior fairing	17	Fuel filters	88
Stereo accents	89	Windshield lowers	7	Shift peg extender	106
Tail bags	22	Windshield lowers	_	Pivoting handlebar risers	73
Taillight trim	68	mounting hardware	7	POD-300 digital display	
Tappet block accent	52	Windshield mounting	E 4 0 10	for Power Commander	47
Tie-down brackets	90	hardware	5-6, 8-10	Power Commanders	47
Toe rest cruise pegs	104	Windshields	5-6, 8-10	Power Vision 3	47
Top dash accents	89	Windshields/mounting hard		Pre-filter for air cleaners	49
Transmission center cover	53	Mini floorboards	98	Primary cover accents	53
Trunk lid organizer	26	Mirror adapters	80	Primary cover caps	53
Trunk light accent	68	Mirror stems	79	Primary covers	53
Windshield trim	17	Mirrors	79-80	Progressive Suspension	
		Motherwell	07	Fork lowering kits	92
		Luggage racks	41.46	Fork springs	92
Lagord whool gasambling	107	Mustana	41-46	pen	
Laced wheel assemblies	107	Mustang	00	PSR Lever note	7.4
LED bulbs	70	Fender bibs	39	Lever sets	74

Pulley covers	56	Saddlemen (CONT)		Trask	
_		Pillion pads	32-33	Air cleaner	51
		Seats	31-33	Exhaust systems	44
Quick shifters	55	Seat bags	23	Footpegs	106
Quick stillers  Quick-detach receiver kits	28	Seat cooling mat	37	Grips	76
		Seat pan kits	37	Handlebars	72
R		Seats	29-38	Mufflers	44
IX.		SEATS & SISSY BARS	29-39	Trumpet horns	60
Rack bags	21, 23	Shift kits	56	Trunk lid organizer	26
Radiator grilles/covers	52	Shift levers	100	Trunk light accent	68
Radiator guard	52	Shift peg extenders	106	Trunk relocation brackets	28
Radio communicators	19	Shift pegs	100-104	Turn signal adapters	68
Rear fenders	95	Shift rods	56	Turn signals/marker lights	67
Rear master cylinder covers	73	Shifter/footpegs	102	Turn/run/brake light	
Rear turn signal adapters	68	Shock absorbers	92-93	control modules	69
Rectifiers/regulators	57	Side-mount license		<b>7</b> //	
Regulators/rectifiers	57	plate frames	96	V	
Rekluse		Sissy bar luggage/bags	21-22		
Clutch kits	54	Sissy bar pads	38	Vance & Hines	
Derby covers	54	Sissy bar side plates	39	Exhaust baffles	45
Reusable oil filters	86	Slip-on mufflers 41	-42, 44-46	Exhaust systems	45
Rick's Motorsport		Slipstreamer		Fuelpak LCD	48
Rectifiers/regulators	57	Windshield application chart	13	Mufflers	45
Risers, handlebar, pivoting	73	Windshield mounting hardware	e 11-13	Voltage regulators	57
Rivco		Windshields	11-13	VAZ	
Air horns	60	Smartphone mounts	20	W	
CANbus module	69	Sound bars	18	Wheel bearings/seals	107
Driving lights	66	Spark plug wires	57	Wheels	107
Hidden trailer hitch	90	Spark plugs	57	WHEELS & AXLES	107
LED bulbs	70	Speaker pods	18	Wheels, laced	107
License plate/		Speed shifter kit	56	Windshield	13
double flag holder	107	Splined footpeg		Windshield lowers	7
Passenger armrests	28	adapter mounts	106	Windshield lowers	
Quick-detach receiver kit	28	Springs, fork	92	mounting hardware	7
Trailer wiring harness	90	Starter covers	60	Windshield mounting hardware	5-6, 8-13
Trunk relocation brackets	28	Steering stem bearings	91	Windshield trim	17
Roland Sands Design		Steering stem nuts	91	Windshields	5-6, 8-13
Mufflers	46	Stereo accents	89	WINDSHIELDS & FAIRINGS	5-17
Seats	37	SuperTrapp		Windshields/hardware	15
Roll bags	22-23	Mufflers	46	Wire connectors/splices	61
Rox Speed FX	22 20	Suspension lowering kits	93	Wire converters	90
Pivoting handlebar risers	73	Suspension systems	91	Wire extension harness	•
Run/turn/brake light	/3	Switches, thermal	60	for heated grips	79
control modules	68	_		Wire harness kits, handlebar	61,90
Run/turn/brake light modules	69			Wire terminal/connector kits	61
		Tail bags	22-23, 27	Wiring harnesses/ extensions, handlebar	61, 90
l S		Taillight trim	68	exterisions, narialedai	01, 70
		Tank bags	27	V	
S&S		TANKS & OIL FILTERS	86-88	1	
Air cleaner covers	49	Tappet block accent	52	Yuasa	
Air cleaners/kits	49	Thermal switches	60	Batteries	59
Exhaust	43	Throw-over saddlebags	25	Balleties	
Mufflers	43	Tie-down brackets	90		
Pre-filter for air cleaners	49	Toe rest cruise pegs	104		
Saddle shields	39	Tool bags/pouches	27		
Saddlebag filler panel lights	68	Trailer hitch, hidden	90		
Saddlebag top trim	28	Trailer output harnesses	90		
Saddlebags	25	·	90		
SADDLEBAGS & LUGGAGE	21-28	Trailer wiring converters  Trailer wiring barposses			
Saddlemen		Trailer wiring harnesses	90		
Backrest pads	31	Trailer wiring islolator w/ 5-to-4 wire converter	90		
Backrests	31-33	TRANSMISSION & DRIVELINE	53-56		
Heated seats	31	Transmission center cover	53		
Tiodica souls	01				



#### **TÜV APPROVED**

This logo symbolizes the vendor has the article tested by TÜV according to applicable test methods.



#### **GTÜ APPROVED**

This logo symbolizes the vendor has the article tested by GTÜ according to applicable test methods.



#### **DEKRA APPROVED**

This logo symbolizes the vendor has the article tested by DEKRA according to applicable test methods.



#### **ECE TYPE APPROVED**

This logo symbolizes that the article conforms to applicable UN ECE regulations. Type approved means that a product meets a minimum set of regulatory, technical and safety requirements.



#### **EC TYPE APPROVED**

This logo symbolizes that the article conforms to applicable EU EC directives. Type approved means that a product meets a minimum set of regulatory, technical and safety requirements.



## PPE (Personal Protective Equipment)

This logo indicates the article's conformity with the Basic Health and Safety Requirements of Directive 89/686/EEC.



#### ABE

This logo symbolizes the article has been approved by KBA (German Federal Motor Transport Authority) for specific vehicle application.

**MM Ø** 5,2

6,5

8,3



#### **ECE 22.05**

This logo symbolizes that a helmet has been tested and certified to ECE 22.05 Regulation.



GAUGE	MM <sup>2</sup>	мм ø	GAUGE	MM <sup>2</sup>	мм ø	GAUGE	MM <sup>2</sup>	MM Ø	GAUGE	MM <sup>2</sup>
22	0,33	0,65	16	1,0	1,3	10	5,0	2,6	4	19,0
20	0,5	0,8	14	2,0	1,7	8	8,0	3,3	2	32,0
18	0,8	1,0	12	3,0	2,1	6	13,0	4,1	0	52,0



#### **WIRE GAUGE SELECTOR**

It's important to match up wire diameter and current properly. To choose the right gauge wire, you will need to know how much Wattage (or Amperage) you will draw and what the length of the cable will be.

NOTE: The chart below is based on a 12V system. To find the appropriate wire for 6V systems, the Amp and Watt numbers should be divided in half.

WATT	91 CM (3 FT)	152 CM (5 FT)	213 CM (7 FT)	305 CM (10 FT)	457 CM (15 FT)
30W	18 AWG	18 AWG	18 AWG	18 AWG	18 AWG
36W	18 AWG	18 AWG	18 AWG	18 AWG	18 AWG
42W	18 AWG	18 AWG	18 AWG	18 AWG	18 AWG
48W	18 AWG	18 AWG	18 AWG	18 AWG	18 AWG
60W	18 AWG	18 AWG	18 AWG	18 AWG	16 AWG
66W	18 AWG	18 AWG	18 AWG	18 AWG	16 AWG
72W	18 AWG	18 AWG	18 AWG	18 AWG	16 AWG
90W	18 AWG	18 AWG	18 AWG	18 AWG	14 AWG
108W	18 AWG	18 AWG	16 AWG	16 AWG	12 AWG
	30W 36W 42W 48W 60W 66W 72W 90W	WATT (3 FT) 30W 18 AWG 36W 18 AWG 42W 18 AWG 48W 18 AWG 60W 18 AWG 66W 18 AWG 72W 18 AWG 90W 18 AWG	WATT         (3 FT)         (5 FT)           30W         18 AWG         18 AWG           36W         18 AWG         18 AWG           42W         18 AWG         18 AWG           48W         18 AWG         18 AWG           60W         18 AWG         18 AWG           66W         18 AWG         18 AWG           72W         18 AWG         18 AWG           90W         18 AWG         18 AWG	WATT         (3 FT)         (5 FT)         (7 FT)           30W         18 AWG         18 AWG         18 AWG           36W         18 AWG         18 AWG         18 AWG           42W         18 AWG         18 AWG         18 AWG           48W         18 AWG         18 AWG         18 AWG           60W         18 AWG         18 AWG         18 AWG           66W         18 AWG         18 AWG         18 AWG           72W         18 AWG         18 AWG         18 AWG           90W         18 AWG         18 AWG         18 AWG	WATT         (3 FT)         (5 FT)         (7 FT)         (10 FT)           30W         18 AWG         18 AWG         18 AWG         18 AWG           36W         18 AWG         18 AWG         18 AWG         18 AWG           42W         18 AWG         18 AWG         18 AWG         18 AWG           48W         18 AWG         18 AWG         18 AWG         18 AWG           60W         18 AWG         18 AWG         18 AWG         18 AWG           66W         18 AWG         18 AWG         18 AWG         18 AWG           72W         18 AWG         18 AWG         18 AWG         18 AWG           90W         18 AWG         18 AWG         18 AWG         18 AWG

AMP.	WATT	91 CM (3 FT)	152 CM (5 FT)	213 CM (7 FT)	305 CM (10 FT)	457 CM (15 FT)
20A	120W	18 AWG	18 AWG	16 AWG	16 AWG	12 AWG
22A	132W	18 AWG	18 AWG	16 AWG	16 AWG	12 AWG
24A	144W	18 AWG	18 AWG	16 AWG	16 AWG	12 AWG
30A	180W	18 AWG	16 AWG	16 AWG	14 AWG	10 AWG
40A	240W	18 AWG	16 AWG	14 AWG	12 AWG	10 AWG
50A	300W	16 AWG	14 AWG	12 AWG	12 AWG	10 AWG
100A	600W	12 AWG	12 AWG	10 AWG	10 AWG	6 AWG
150A	900W	10 AWG	10 AWG	8 AWG	8 AWG	4 AWG
200A	1200W	10 AWG	8 AWG	8 AWG	6 AWG	4 AWG

#### **METRIC AND U.S. STANDARD CONVERSIONS**

METRIC TO U.S.	
METRIC	U.S.
VOLUME	
Milliliter (ml)	0,0338 fluid ounce (fl oz.)
Milliliter (ml)	0,001057 quart
Milliliter (ml)	0,06102 cubic inch
Liter	0,264 gallon (gal.)
Liter	61,02 cubic inch
Liter	0,0353 cubic feet
LENGTH	
Millimeter (mm)	0,039 inch
Centimeter (cm)	0,393 inch
Centimeter (cm)	0,0328 feet (ft.)
Meter (m)	3,28 feet (ft.)
Kilometer (km)	0,62 mile (mi)
WEIGHTS	
Gram (g)	0,035 ounce net weight (oz.) net wt.
Kilogram (kg)	2,2 pounds (lb)
PRESSURE	
Bar	14,5 PSI
TEMPERATURE	
Degrees Celsius (°C)	Degrees Fahrenheit (°F -32) x 5/9
POWER	
Kilowatt (kw)	1,34 horsepower (hp)
SPEED	
Kilometers per hour (km/h)	0,62 miles per hour (mph)
TORQUE	
Newton meters	8,85 inch force-pounds (inlbs)
Newton meters	0,738 foot force-pounds (ftlbs)
ENGINE CAPACITY	
Cubic centimeters (cc) (cm³)	0,06102 cubic inches
FUEL CONSUMPTION	
Kilometers per liter (km/l)	2,35 miles per gallon (mpg)
Liters per kilometer (I/km)	0,425 gallons per mile (gpm)

U.S. TO METRIC			
U.S.	METRIC		
VOLUME			
Fluid ounce (fl oz.)	29,57 milliliter (ml)		
Quart	946,4 milliliter (ml)		
Cubic inch	16,39 milliliter (ml)		
Gallon (gal.)	3,785 liter		
Cubic inch	0,01639 liter		
Cubic feet	28,3169 liter		
LENGTH			
Inch	25,4 milimeters (mm)		
Inch	2,54 centimeters (cm)		
Foot (ft.)	30,5 centimeters (cm)		
Foot (ft.)	0,305 meter (m)		
Mile (mi.)	1,609 kilometer		
WEIGHTS			
Ounce net weight (oz.) net wt.	28,35 grams (g)		
Pound (lb.)	0,45 kilograms (kg)		
PRESSURE			
PSI	0,0689 Bar		
TEMPERATURE			
Degrees Fahrenheit (°F)	Degrees Celsius (°C)		
POWER			
Horsepower (hp)	0,7457 kilowatt (kw)		
SPEED			
Miles per hour (mph)	0,7457 kilowatt (kw)		
TORQUE			
Inch force-pounds (inlbs)	0,113 newton meters (nm)		
Foot force-pounds (ftlbs)	1,356 newton meters (nm)		
ENGINE CAPACITY	_		
Cubic Inch Displacements (CID)	16,39 cubic centimeters (cc) (cm <sup>3</sup> )		
FUEL CONSUMPTION			
Miles per gallon (mpg)	0,425 kilometers per liter (km/l)		
Gallons per mile (gpm)	2,35 liters per kilometer (I/km)		



#### **DISPLACEMENT**

Bore x bore x stroke x 1,5708 = Displacement in Cubic Inches Bore x bore x stroke x 25,744019 = Displacement in Cubic Centimeters Example: A stock 96" Twin Cam has a bore of 3,750" and a stroke of 4,375". Formula: 3,750" x 3,750" x 4,375" x 1,5708 = 96,64 cubic inch

Formula: 3,750" x 3,750" x 4,375" x 1,5708 = 96,64 cubi 3,750" x 3,750" x 4,375" x 25,744019 = 1583,86cc



Ratio = Cylinder displacement plus combustion chamber volume divided by combustion chamber volume.

Example: A 96" cubic inch Twin Cam has 794cc per cylinder. Combustion chamber volume is approximately 86cc.

Formula: 794 + 86 = 880 : 86 = 10,2:1 Compression Ratio (CR)
Note: When calculating compression ratio, do not forget to include
gasket thickness, valve pockets and ringlands in the piston.
CC-ing the heads, filling them with fluid after heads have been
installed, will give you accurate numbers.



Bore x bore x 12,87 x compressed gasket thickness = Gasket volume in cubic centimeters

Example: A head gasket has a thickness of 0,045";
bore is 3,750".Formula: 3,750" x 3,750" x 12,87 x 0,045" = 8,144cc

#### **AREA OF CIRCLE**


The radius is the diameter of a circle divided in half. Radius x radius x 3,1416 = Area of a circle Example : A stock 96" Twin Cam has a bore of 3,750". Formula: 1,875" x 1,875" x 3,1416 = 11,05 lnch<sup>2</sup> 47,63 mm x 47,63 mm x 3,1416 = 7127,09 mm<sup>2</sup> (71,271 cm<sup>2</sup>)

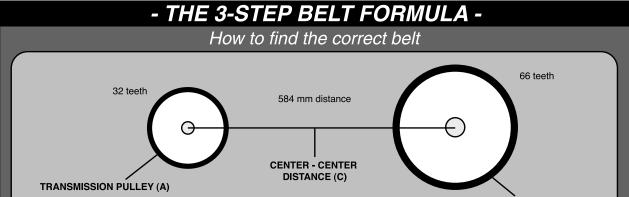
#### **ELECTRICAL: AMPERAGE, WATT AND VOLTS**

Understanding electrical current is important to prevent a meltdown within the electrical wiring of a motorcycle. It is useful to calculate what fuse you will need for a certain application.

Watt divided by Volt = Amp Amp multiplied by Volt = Watt Watt divided by Amp = Volt







#### **REAR WHEEL PULLEY (B)** Formula Example A = number of tooth transmission pulley Transmission pulley has 32 tooth **B** = number of tooth rear wheel pulley Rear wheel pulley has 66 tooth C = center to center distance between both pulleys Center to center distance is 584 mm $\frac{584 \text{ X } 2 = 1168}{13,8 \text{ (belt pitch)}} = 84,6$ THE 3-STEP BELT FORMULA Step 1) $(C \times 2) = D$ Step 1) 13,8 Step 2) $\frac{32+66}{2}=49$ $\frac{A+B}{2} = E$ Step 2) **Step 3)** 84,6 + 49 = 133,6 teeth This means you must use a 133 tooth belt, because D + E = Number of teethStep 3) 137 tooth is not manufactured

# We Support The Sport!

#### **DEALER POLICIES**

Please visit: www.partseurope.eu

#### **WARRANTIES AND GUARANTEES**

We do not guarantee the items sold by us or warrant the merchantability or fitness of purpose. Manufacturers supply their own warranties and guarantees and most of them do not permit a wholesaler or distributor to make any adjustment, replace any part or accept for return or exchange any defective or unsatisfactory item. Please follow the guarantee instructions when provided by the manufacturer. Any damages arising from the design or manufacturing of any item are the sole responsibility of the manufacturer.

All model designations and applications used herein are determined by the manufacturer as USA and/or European specific. Contact the individual manufacturer for additional international model information.

#### CATALOG CONTENTS

We believe the contents and specifications of this catalog are correct. We assume no liability for errors in listings, specifications, part numbers, prices or model applications. We reserve the right to change specifications, product descriptions, product quality, pricing and application at any time without further notice and without further obligation. The reproduction of any material from this catalog is forbidden without our written approval.

iPad®, iPhone®, iPhoto®, iPod®, iPod classic®, iPod nano®, iPod shuffle®, iPod touch®, MacBook®, MacBook Air® and PowerBook® are registered trademarks of Apple Inc.

 $DuPont^{\intercal M}$  and Kevlar® are trademarks or registered trademarks of E.I. du Pont de Nemours and Company.





# Parts Europe GmbH

Conrad-Röntgen-Strasse 2 54332 Wasserliesch/Trier, Germany

Sales: +49 6501 9695-2000

Phone: +49 6501 9695-0

Fax: +49 6501 9695-2650

info@partseurope.eu

#### A DIVISION OF LEMANS CORPORATION

PO Box 5222, Janesville, WI 53547-5222 • 608-758-1111

COPYRIGHT 2019 • LeMans Corporation • ALL RIGHTS RESERVED

These materials may not be copied or reproduced in any manner without written permission of LeMans Corporation.

# PARTS & ACCESSORIES For Indian Motorcycle International, LLC

