

E-MARKED UNIVERSAL PRODUCTS 2021





2/20

TURN SIGNALS/ **FRONT POSITION LIGHT**







E-MARKED LED LIGHT GUIDE **INDICATOR WITH FRONT POSITION LIGHT**

- Measures 57,8 mm L x 17,4 mm W x 25,4 mm
- ABS housing with PMMA lens

DESCRIPTION	PART #
Chrome-plated housing, clear lens	2020-1383
Black housing, smoke lens	2020-1384

E-MARKED SMD LED **FRONT INDICATOR WITH FRONT POSITION LIGHT**

- Measure 53 mm L x 30,5 mm W x 27 mm H
- ABS housing

DESCRIPTION	PART #
Chrome-plated housing, clear lens	2020-1381
Black housing, smoke lens	2020-1382



E-MARKED FRONT INDICATOR LIGHT WITH POSITION LIGHT

- Satin black housing with clear lens

PART #	2020-1369
	-

E-MARKED LED SMD **BULLET INDICATOR LIGHT+POSITION WITH RING**

- Aluminum stem and zinc alloy housing
- Measure 36,5 mm deep x 20 mm in diameter
 Sold in pairs

DESCRIPTION	PART #
Clear lens with silver ring	2020-1393
Smoke lens with black ring	2020-1394

TURN SIGNALS







UNIVERSAL E-MARKED REAR LED INDICATOR LIGHT

- Measure 23 mm L x 15,30 mm W x 13,10 mm H
- Black ABS housing

DESCRIPTION	PART #
Clear	2020-1360
Smoke	2020-1361



- Measure 23 mm L x 15,30 mm W x 13,10 mm H
- Chrome-plated ABS housing

DESCRIPTION	PART#
Clear	2020-1363
Smoke	2020-1364



UNIVERSAL E-MARKED LED INDICATOR

- Measure 51 mm L x 14 mm W x 21 mm H
- Black ABS housing

DESCRIPTION	PART #
Clear	2020-1365
Smoke	2020-1366



- Measures 40 mm W x 8 mm H x 13 mm L
- Smoke lens
- Attaches with two pieces 3M™ adhesive

PART # 2020-1367

E-MARKED LED MINI **TURN SIGNAL WITH RUBBER STEM**

- Measure 25,8 mm L x 16 mm W x 16,3 mm
- M8 thread bolt
- ABS housing

DESCRIPTION	PART #
Black housing, clear lens	2020-1370
Black housing, smoke lens	2020-1371
Chrome housing, clear lens	2020-1372
Chrome housing, smoke lens	2020-1373



- Measures 53.9 mm L x 20.6 mm W x 19.5 mm H
- Black ABS housing with smoke lens



UNIVERSAL E-MARKED LED INDICATOR LIGHT

- Measures 25,8 mm L x 16 mm W x 16,3 mm
- Black ABS housing
- With M8 thread bolt

PART #	2020-1376



- Measure 57,8 mm L x 17,4 mm W x 25,4 mm H
 ABS housing with PMMA lens

DESCRIPTION	PART#
Chrome-plated housing, clear lens	2020-1385
Black housing, smoke lens	2020-1386









E-MARKED **INDICATOR LIGHT**

- Black ABS housing
- PMMA smoke lens
- SMD amber LED
- Universal LED E-Marked sequential Turn Signals





- Zinc alloy housing with polycarbonate lens
- Dark smoke or smoke lens
- Sold each

DESCRIPTION	PART #
Dark smoke lens; 45,5 mm L x 16,5 mm W x 15 mm H	2020-1388
Smoke lens; 48 mm L x 18 mm W x 20 mm H	2020-1389



- Measure 36,5 mm deep x 20 mm in diameter
- Sold in pairs

DESCRIPTION	PART #
Clear lens with silver ring	2020-1391
Smoke lens with black ring	2020-1392



Sold in pairs

2020-1542

UNIVERSAL E-MARKED TURN SIGNALS

- E-marked winker lights with 12V/21W clear bulb
- Housing on top with amber position light
- Measure 46 mm L x 27 mm W x 26 mm H
- ABS housing
- Short rubber stem with new edge lens
- Sold in pairs

DESCRIPTION	PART#
Double lens (clear and amber)	2020-1612
Amber lens	2020-1614



- Amber lens with 12V/6W bulb
- Black ABS housing with short stem
- Measures 47 mm L x 23 mm W x 28 mm H
- Sold in pairs

PART# 2020-1616


UNIVERSAL E-MARKED TURN SIGNALS

- Amber lens with 12V/6W bulb
- 58,7 mm L x 21 mm w x 20,7 mm H
- Black ABS housing
- Sold in pairs





- E-marked winker lights with rubber stem, plain housing
- Short black stem
- = 12V/ 21W bulb
- Sold in pairs







TURN SIGNALS









- Front and rear approved lightsAmber lens with 12V/6W bulb
- Short rubber stem
- = 42 mm L x 20 mm W x 22 mm H
- Black housing
- Sold in pairs



- Amber lens with 12V/6W bulb
- Black ABS housing with short stem
- Measure 44 mm L x 27 mm W x 26 mm H
- Sold in pairs

PART# 2020-1618 PART# 2020-1619





- Amber lens with 12V/21W bulb
- Black ABS housing
- Sold in pairs



UNIVERSAL E-MARKED TURN SIGNALS

- Universal LED E-Marked sequential Turn Signals
- Sold in pairs

PART # 2020-1620

PART# 2020-1717



UNIVERSAL E-MARKED TURN SIGNALS

- Clear or smoke lens
- Sold in pairs

DESCRIPTION	PART #
Clear lens	2020-1943
Smoke lens	2020-1944



UNIVERSAL E-MARKED TURN SIGNALS

- Amber lens with 12V/6W bulb
- Black ABS housing
- Sold in pairs

PART# 2020-1945



- **TURN SIGNALS** Smoke lens
- Black ABS housing
- Sold in pairs

PART# 2020-1946



- Amber lens with 12V/6W bulb
- Black ABS housing
- Sold in pairs

PART# 2020-1947



TURN SIGNALS







Page 6/20

UNIVERSAL E-MARKED TURN SIGNALS

- Smoke lens
- Black ABS housing
- Sold in pairs

PART#



2020-1948

- Black housing, clear lens with amber LED
 Without two-piece resisters

PART# 2020-1354



- Black housing
 Clear lens with amber LED

LED INDICATOR LIGHT, CLEAR LENS

Measures 62 mm L x 21 mm W x 25 mm H

UNIVERSAL E-MARKED

Black ABS housing

PART # 2020-1357





- Measures 27 mm L x 18 mm W x 20 mm H
- Black housing
- Clear lens with six-piece amber LED

E-MARKED REAR **INDICATOR LIGHT**

PART# 2020-1356

TURN SIGNALS/ **TAILLIGHT FUNCTION**







Measure 53 mm L x 30,5 mm W x 27 mm H

E-MARKED SMD LED

ABS housing

DESCRIPTION	PART #
Clear	2010-1331
Smoke	2010-1332



TAILLIGHT WITH INDICATOR

- Measure 57,8 mm L x 17,4 mm W x 25,4 mm H
- Chrome-plated ABS housing with clear or smoke PMMA lens

DESCRIPTION	PART #
Clear	2010-1333
Smoke	2010-1334



E-MARKED LED **SMD BULLET TAILLIGHT +INDICATOR WITH RING**

- Aluminum stem and zinc alloy housing
 Measure 36,5 mm deep x 20 mm in diameter
- Sold in pairs

DESCRIPTION	PART#
Clear lens with silver ring	2010-1335
Smoke lens with black ring	2010-1336



LED LIGHT TAILLIGHTS WITH TURN SIGNALS

- Black ABS housing with clear PMMA lens
- = 57 mm L x 21,9 mm W x 22 mm H
- Sold in pairs

PART # 2020-137	
	2020-1375

TURN SIGNAL ACCESSOIRES







Page

TURN SIGNAL SPACER

- Sold in two- or four-piece sets
 Made from plastic, aluminum or CNC-machined aluminum



FITS MODEL	DESCRIPTION	PART#
DUCATI		
Monster (front) (all)	Plastic (2-pc.)	0504-0340
Monster (rear) (all)	Plastic (2-pc.)	0504-0341
Most Ducati models (except Monster)	Plastic (4-pc.)	0504-0343
HONDA		
CB600F Hornet 92-14	Plastic (4-pc.)	0504-0330
CBR600/RR 92-14	Plastic (4-pc.)	0504-0330
CBF650 92-14	Plastic (4-pc.)	0504-0330
NC700 92-14	Plastic (4-pc.)	0504-0330
NC750 92-14	Plastic (4-pc.)	0504-0330
CB900 Hornet 92-14	Plastic (4-pc.)	0504-0330
CBR900RR 92-14	Plastic (4-pc.)	0504-0330
CBR929RR 92-14	Plastic (4-pc.)	0504-0330
CBR954RR 92-14	Plastic (4-pc.)	0504-0330
VTR1000 92-14	Plastic (4-pc.)	0504-0330
CBR1000RR 92-14	Plastic (4-pc.)	0504-0330
CB1100 92-14	Plastic (4-pc.)	0504-0330
CB1300 92-14	Plastic (4-pc.)	0504-0330
Universal	CNC-machined	0504-0334
	aluminum (4-pc.)	
KAWASAKI	DI (1 (2)	
ER-6N/6S (all)	Plastic (2-pc.)	0504-0335
ZX6R/RR 98-05	Plastic (4-pc.)	0504-0329
ZX6R 06-	Plastic (2-pc.)	0504-0335
ZX636R (all)	Plastic (2-pc.)	0504-0335
Versys 650 (all)	Plastic (2-pc.)	0504-0335
ZX7R/S 96-05	Plastic (4-pc.)	0504-0329
Z750 98-05	Plastic (4-pc.)	0504-0329
Z750 06-	Plastic (2-pc.)	0504-0335
Z750R (all)	Plastic (2-pc.)	0504-0335
Z800 (all)	Plastic (2-pc.)	0504-0335
ZX9R 98-05	Plastic (4-pc.)	0504-0329
Versys 1000 (all)	Plastic (2-pc.)	0504-0335
Z1000/SX (all)	Plastic (2-pc.)	0504-0335
ZX-10R (all)	Plastic (2-pc.)	0504-0335
ZX12R/S 98-05	Plastic (4-pc.)	0504-0329
SUZUKI		
GSR600 95-07	Plastic (4-pc.)	0504-0332
GSX-R600 96-02	Plastic (4-pc.)	0504-0338
GSX-R600 03-05	Plastic (4-pc.)	0504-0331
GSX-R600 06-14	Plastic (4-pc.)	0504-0332

FITS MODEL	DESCRIPTION	PART#
SUZUKI (CONT)	DESCRIPTION	FAINT#
SV650 (models prior to 05)	Plastic (4-pc.)	0504-0331
GSF600/650 Bandit (models prior to 05)	Plastic (4-pc.)	0504-0331
GSF650 Bandit 06-14	Plastic (4-pc.)	0504-0332
Gladius 650 95-14	Plastic (4-pc.)	0504-0332
GSX-F650F 95-14	Plastic (4-pc.)	0504-0332
GSX-R750 96-02	Plastic (4-pc.)	0504-0338
GSX-R750 03-05	Plastic (4-pc.)	0504-0331
GSX-R750 06-14	Plastic (4-pc.)	0504-0332
GSR750 95-14	Plastic (4-pc.)	0504-0332
GSX-R1000 (models prior to 05)	Plastic (4-pc.)	0504-0331
GSX-R1000 06-14	Plastic (4-pc.)	0504-0332
SV1000 95-14	Plastic (4-pc.)	0504-0332
TL1000R 96-02	Plastic (4-pc.)	0504-0338
TL1000S 96-02	Plastic (4-pc.)	0504-0338
GSF1200 Bandit (models prior to 05)	Plastic (4-pc.)	0504-0331
GSF1200 Bandit 06-14	Plastic (4-pc.)	0504-0332
GSF1250 Bandit 95-14	Plastic (4-pc.)	0504-0332
GSX-F1250F 95-14	Plastic (4-pc.)	0504-0332
GSX-R1300 95-14	Plastic (4-pc.)	0504-0332
GSX1400 95-14	Plastic (4-pc.)	0504-0332
YAMAHA		
Most Yamaha models 07-	Aluminum (4-pc.)	0504-0337
FZ6 (all)	Plastic (4-pc.)	0504-0332
FZ1 01-04	Plastic (4-pc.)	0504-0333
FZS600 Fazer 96-06	Plastic (4-pc.)	0504-0329
YZF600R 96-06	Plastic (4-pc.)	0504-0329
YZF-R6 01-02	Plastic (4-pc.)	0504-0333
YZF-R6 03-04	Plastic (4-pc.)	0504-0331
MT-07 15-	CNC-machined aluminum (4-pc.)	0504-0336
MT-09 15-	CNC-machined aluminum (4-pc.)	0504-0336
YZF1000R 96-06	Plastic (4-pc.)	0504-0329
YZF-R1 98-01	Plastic (4-pc.)	0504-0333
YZF-R1 02-03	Plastic (4-pc.)	0504-0331
FZS1000 Fazer 96-06	Plastic (4-pc.)	0504-0329
FJR1300 96-06	Plastic (4-pc.)	0504-0329
UNIVERSAL		
Most Italian bikes	Plastic (2-pc.)	0504-0342

TURN SIGNAL ACCESSOIRES







REPLACEMENT TURN SIGNAL LENSES

- Direct OEM replacement
- Available for many models




REPLACEMENT TURN SIGNAL LENSES

- Direct OEM replacement
- Available for many models



FITS MODEL	FRONT LEFT/RIGHT #	REAR LEFT/RIGHT #
APRILIA		
Rally 50 96	2020-1546	2020-1546
Rally 50 95-03	-	2020-1546
Scarabeo 50 93-03	2020-1546	2020-1546
SR 50 97-01	-	2020-1546
SR 125 97-01	-	2020-1546

FITS MODEL	REAR LEFT#	REAR RIGHT #
MBK		
Nitro 50 99-04	2020-1558	2020-1559
Nitro 100 00-02	2020-1558	2020-1559
YAMAHA		
Aerox 50 99-05	2020-1558	2020-1559
Aerox 100 00-02	2020-1558	2020-1559



LED FLASHER RELAY

- 100% self -regulating
 10 amps with 5V-16V, 0,1-90W range
 20 mm L x 15 mm W x 10 mm H

HORNS



12V HORNS

- = 12V horn with universal mount bracket
- Black body
- Sold each

DESCRIPTION	PART#
102 mm dia.	2107-0243
72 mm dia	2107-0276

Page





2001-1439

Page

18 CM (7") LED HEADLIGHTS

- Super bright LED bulb in sturdy housing
- Side mount with position light
- Available in chrome or black





- Side mount headlight
- H4 bulb, 12 volt 60/55W high-low beam
 Shiny black or chrome-plated housing
- Sold each

DESCRIPTION	PART#
Black	2001-1438
Chrome	2001-1439

2001-1438



HEADLIGHT BRACKETS

- Front tube clamp brackets for headlights
- Machined from CNC aluminum
- Silver in color in a range of sizes

DESCRIPTION	PART #
32-36 mm	2001-1446
37-42 mm	2001-1447
49-54 mm	2001-1449



PROJECTION LIGHT

- Low-beam light with halogen H1 12-volt 55W bulb
- Black aluminum housing
- Bottom-mount bracket
- Sold each

PART#	2001-1437

18 CM (7") E-MARKED KAWASAKI STYLE HEADLIGHT

- Clear lens and free-form reflector
- H4, 12 volt 60/55 watt bulb
- T10 parking lightBlack or chrome housing
- Sold each





LICENSE PLATE LIGHTS/ **TAILLIGHTS**







E-MARKED TAIL LIGHT WITH LICENSE PLATE LIGHT

- Measures 55 mm x 45 mm; screw spacing is 40 mm
- Chrome housing



- Black housing and bracket with red lens
- = Includes 12V 21/SE bulb

PART# 2010-1309 PART# 2010-1311



E-MARKED LED TAILLIGHT WITH LICENSE PLATE LIGHT

- Black housing and bracket
- Smoke lens



E-MARKED LED TAILLIGHT WITH LICENSE PLATE LIGHT

- Measures 110 mm L x 62 mm W x 27 mm H
- ABS housing with smoke lens

PART# PART# 2010-1312 2010-1314



LED TAILLIGHT WITH LICENSE PLATE LIGHT

- 45 mm diameter with steel bracket
- Black housing with smoke lens

E-MARKED

UNIVERSAL E-MARKED LED TAILLIGHT WITH LICENSE PLATE LIGHT

- Measures 47 mm L x 42,6 mm W x 14,5 mm H
- Black CNC-machined 6061-T6 aluminum housing
- Smoke lens

PART# 2010-1316 PART# 2010-1320

LED TAILLIGHT WITH LICENSE PLATE LIGHT

- Clear, red or smoke lens in a sturdy plastic housing
- Sold each



2010-1323 2010-1322

DESCRIPTION	PART#	
Clear	2010-1322	
Red	2010-1323	
Smoke	2010-1324	



WITH LICENSE PLATE LIGHT

- Black CNC AL6061-T6 housing
- Black steel bracket
- Clear lens

PART# 2010-1328



LICENSE PLATE LIGHTS/ **TAILLIGHTS**







Page

E-MARKED TAILLIGHT WITH LICENSE PLATE LIGHT

- Silver CNC AL6061-T6 housing
- Black steel bracket
- Clear lens





Clear lens





LED BULLET TAILLIGHTS

- Ultra-bright clear lenses in a satin black housing
- Taillight set including built-in turn signal
- 60 mm diameter
- Sold in pairs

PART#	2020-1368



LED BRAKE LIGHT

- Compact ultra-bright 24-volt LED with black base and red lens
- Measures 62 mm L x 25,76 mm W
- Sold each

PART # 2010-1330



2040-1951

E-MARKED LED TAILLIGHT

- Measure 127 mm L x 10 mm W X 9 mm H
- Red or smoke lens

DESCRIPTION	PART#
Red	2040-1950
Smoke	2040-1951

VINCENT STYLE TAILLIGHT

- = 70 mm diameter
- Chrome housing

PART# 2010-1310



E-MARKED LIGHT GUIDE LED TAIL LIGHT + LICENSE PLATE LIGHT

- Measures 85,8 mm L x 38 mm W x 28,6 mm H
- Black aluminum housing with bracket
- Red lens




E-MARKED LED **TAILLIGHT**

- 26,9 mm L x 12 mm W x 9,9 mm H







PART# 2040-1952

TAILLIGHTS







UNIVERSAL E-MARKED LED TAILLIGHT

Measures 49 mm L x 20 mm W x 13 mm H

ABS housing with clear lens





E-MARKED LED TAILLIGHT WITH BRACKET

Black bracket/screw and smoke lens

E-MARKED LED TAILLIGHT

Black ABS housing

Measures 78 mm L x 27 mm W x 16 mm H

- Does not include license light
- Includes screws and foam socket for installation



Black metal housing with smoke lens and adjustable bracket

Includes separate one-piece red lens

PART# PART# 2010-1317



E-MARKED **LED TAILLIGHT WITH BRACKET**

- Black housing and bracket
- Red lens





2010-1318

E-MARKED **LED TAILLIGHT** WITH 16PCS LED

- Measures 105 mm L x 19 mm W X 15 mm H
- Red lens

PART# 2020-1359



E-MARKED FITTING LED TAILLIGHT

- Measures 53 mm L x 15 mm W x 7 mm H
- Black base with smoke lens
- Attaches with 3MTM self adhesive piece

PART #	7.7	2040-1947



E-MARKED LED TAILLIGHT

- Measure 40 mm L x 8 mm W x 13 mm T
- Clear or smoke lens

DESCRIPTION	PART #
Clear	2040-1948
Smoke	2040-1949



13/20

LICENSE PLATE LIGHTS







LICENSE PLATE MOUNTING BOLT

- Measures 27 mm L x 18 mm W x 20 mm H
- Includes E-marked white LED light
- Black housing





E-MARKED LED **LICENSE PLATE LIGHT**

- Measures 45 mm L x 8 mm W x H 13 mm
- ABS base with white lens

PART # 2020-1353 PART# 2030-1063



E-MARKED LICENSE PLATE LIGHT

- Measures 56 mm L x 20 mm W X 26 mm H
- Clear lens with four-piece white LED
- = ABS base



- Measures 43 mm L x 23 mm W x 16 mm H
- Black aluminum housing
- Clear lens with white LED

PART # PART# 2030-1066 2030-1068



E-MARKED **LICENSE PLATE LIGHT**

- Measures 56 mm L x 30 mm W x 24 mm H
- Black aluminum housing

PART#

Clear lens with white LED



E-MARKED **LICENSE PLATE LIGHT**

- Measures 48 mm L x 23 mm W x 6 mm H
- Black aluminum housing
- Clear lens with white LED

PART# 2030-1072 2030-1069

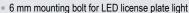


2-PIECE 12V E-MARKED **LICENSE PLATE LIGHT** WITH LED

- Measures 68,7 mm L x 15,10 mm W x 11,70 mm H







PART# 2030-1074

LICENSE PLATE LIGHTS










- Measures 12 mm x 17 mm H
- 45 cm cable length
- Black aluminum housing



- Body Color: Black
- Lens Color: Clear
- Size: 68,7 mm L x 15,10 mm W x 10,30 mm H







E-MARKED **LICENSE PLATE LIGHT**

- Measures 43,5 mm L x 22,2 mm W x 11 mm H
- Black ABS housing with clear lens

PART # 2030-1080




SMD LICENSE PLATE LIGHT

Black plastic housing with clear lens

DESCRIPTION	PART #
68,7 mm L x 15,10 mm W x 10,30 mm H	2030-1082
68,7 mm L x 15,10 mm W x 11,30 mm H	2030-1083



- Clear lens with white LED
- Black aluminum housing



15/20

MIRRORS









- Black housing
- = Fits left or right side
- = 10 mm thread
- = 128 mm x 83 mm; 78 mm stem



0640-1133

PART#

UNIVERSAL

0640-1130

PART# 0640-1131



= 140 mm L x 90 mm W

PART #

• 115 mm stem for Honda, Yamaha, Suzuki and Kawasaki



= M10 thread

PART #

0640-1132

Dull black housing

UNIVERSAL

- **E-MARKED MIRROR** Black, polypropylene housing
- 10 mm thread
- Sold in pairs

UNIVERSAL

E-MARKED MIRROR

- M10 thread
- Dull black housing
- = 113° angle
- = For left or right-hand side

PART# 0640-1134 PART# 0640-1135



E-MARKED UNIVERSAL M/C MIRROR

- Black body and arm; aluminum housing
- 8 mm and 10 mm threads

DESCRIPTION	PART #
Left	0640-1136
Right	0640-1137



E-MARKED MIRROR BLACK WITH CLEAR CONVEX LENS

- ABS housing with steel stem
- Measures 174 mm L x 100 mm W
- Stem measures 70 mm; bolt measures 10 mm
- For Honda, Kawasaki and Suzuki M/C

PART # 0640-1138





E-MARKED MIRROR **WITH CONVEX LENS**

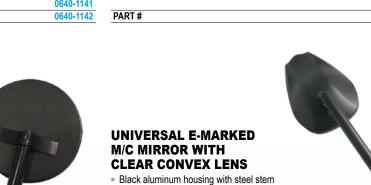
- Fits both right and left side
- Aluminum stem and housing
- Measures 105 mm L x 105 mm W
- 10 mm thread



E-MARKED MIRROR WITH CONVEX LENS


- Fits right or left side
- Dull black aluminum housing and stem with blue glass
- Measures 125 mm L x 86 mm W
- 10 mm thread





E-MARKED **ROUND MIRROR**

- Bar end weight mounting
- Black stem
- 94 mm diameter



- = 10 mm thread
- Includes M10 right thread

DESCRIPTION	PART #
Left	0640-1145
Right	0640-1146



UNIVERSAL E-MARKED M/C MIRROR WITH **CLEAR CONVEX LENS CHROME PLATED**

- Chrome-plated aluminum housing with steel stem
- = 10 mm bolt
- Includes right-thread bolt and extra left-thread bolt for Yamaha



- Aluminum housing with steel stem
- 10 mm bolt
- Includes right-thread bolt and extra left-thread bolt for Yamaha
- Available in chrome or black housing

DESCRIPTION	PARI #
Housing Color Black	0640-1148
Housing Color Chrome	0640-1149



E-MARKED MIRROR

- Black aluminum housing and stem
- Fits right or left side

PART #	0640-1151

E-MARKED UNIVERSAL M/C MIRROR **CLEAR GLASS**

- Aluminum die-cast housing with M10 thread
- Includes right-thread bolt and extra left-thread bolt for Yamaha
- Black or chrome-plated housing

DESCRIPTION	PART #
Chrome Plated	0640-1152
Black	0640-1153





MIRRORS







Page 18/20



- Black aluminum die-cast housing with M10 thread
- Clear glass
- Includes right-thread bolt and extra left-thread bolt for Yamaha

PART# 0640-1154



0640-1155

- Chrome-plated aluminum die-cast housing with M10 thread
- Clear glass

PART#

Includes right-thread bolt and extra left-thread bolt for Yamaha



E-MARKED UNIVERSAL M/C MIRROR CLEAR GLASS

- Aluminum die-cast housing and stem
- ABS insert

PART# PART# 0640-1156



E-MARKED UNIVERSAL MIRRORS

Sold in pairs

0640-1212



E-MARKED MIRROR

PART#

- Black housingMeasures 120 mm L x 81 mm W
- Stem length is 193 mm
- Fits left or right side



Sold in pairs

0640-1421 PART# 0640-1483



PART#



E-MARKED MIRROR WITH ALUMINIUM

- Fits both right and left side
- Plastic housing with aluminum stem
- Housing is 128 mm x 90 mm
 Convex lens in black housing with carbon-look shiny cover







0640-1139

MIRRORS ACCESSOIRES























MIRROR CAPS

- Block mirror hole to keep free of dust, dirt and debris
 Gloss black or silver finish
 Sold in pairs

Adjustable from 27-45 mmGloss black finishSold in pairs

DESCRIPTION	PART#
Gloss black	0641-0274
Silver	0641-0275

0641-0278



DISTRIBUTED BY



Tel.: +49 (0) 6501 9695 - 2000 Fax: +49 (0) 6501 9695 - 2650 E-Mail: sales@partseurope.eu Web: www.partseurope.eu