



# PRODUCT CATALOG

15/16

# **BIKE INDEX**

# **STREET GLIDE FLHX**

FLARE™	6-7
HANDLEBARS	
Ergo Bars	
KlipHanger	. 16
FRONT FENDERS	
Benchmark24, 30	
Big Wheel	-31
Tire Hugger 26-27, 30	-31
REAR FENDERS	
Benchmark	
The One	.34
NECESSITIES	
Fairing Vent Screen	
Curvaceous Dash	
Tuck-It Bracket Flush-Mount Front Axles	
Fork-N-Finish Piece	
Floorboard Undercovers	
Saddlebag Extensions	
Speaker Grille Covers	
Ignition Switch Cover	
Saddlebag Hinge Inserts	
Saddlebag Latch Covers	
Upper Fillers	
Taillights	.44

## ELE -**G** DE FLHT - FLHTC

FLARE™	6-7
<b>HANDLEBARS</b> Ergo Bars KlipHanger	
FRONT FENDERS           Benchmark         24, 30           Big Wheel         25, 30           Tire Hugger         26-27, 30	-31
<b>REAR FENDERS</b> Benchmark The One	
NECESSITIES Fairing Vent Screen Curvaceous Dash Tuck-It Bracket Flush-Mount Front Axles Fork-N-Finish Piece Floorboard Undercovers Saddlebag Extensions Ignition Switch Cover Speaker Grille Covers Saddlebag Hinge Inserts Saddlebag Latch Covers Upper Fillers	.38 .39 .39 .39 .40 .41 .41 .42 .42

#### Lower Fillers......43 Taillights ......44



FLARE™	8-9
HANDLEBARS	
KlipHanger	
FRONT FENDERS	
Benchmark	24, 30-31
Big Wheel	
Tire Hugger	26-27, 30-31
REAR FENDERS	
Benchmark	
The One	34

#### NECESSITIES

Fairing Vent Screen	
Curvaceous Dash	
Tuck-It Bracket	
Flush-Mount Front Axles	39
Fork-N-Finish Piece	39
Floorboard Undercovers	39
Saddlebag Extensions	. 40
Ignition Switch Cover	41
Turn Signal Block Off Plates	s <b>41</b>
Saddlebag Hinge Inserts	42
Saddlebag Latch Covers	42
Upper Fillers	
Lower Fillers	43
Taillights	



<b>FLARE™</b> 10	D-11
HANDLEBARS KlipHanger Mentele Bars	
FRONT FENDERS           Benchmark	D-31
REAR FENDERS Benchmark The One	
NECESSITIES Flush-Mount Front Axles Fork-N-Finish Piece Floorboard Undercovers	39

Floorboard Undercovers	39
Saddlebag Extensions	40
Saddlebag Hinge Inserts	42
Saddlebag Latch Covers	42
Taillights	44

# FATBOY/ HERITAGE FLST

FLARE™	10-11
<b>HANDLEBARS</b> KlipHanger Mentele Bars	
FRONT FENDERS Benchmark Tire Hugger	
<b>REAR FENDERS</b> Builder Series For Softail	

#### NECESSITIES

Dash & Ignition Relocation..38 Flush-Mount Front Axles ...... 39 Floorboard Undercovers ......39 Saddlebag Extensions ......40 Taillights ...... 

# SOFTAII **FXST**

FLARE™	10-11
HANDLEBARS	
KlipHanger	18
Mentele Bars	20
FRONT FENDERS	
	A/ A4 AA

Benchmark......24, 31-32 Tire Hugger ...... 26-27, 31-33

**REAR FENDERS** 

#### NECESSITIES

Flush-Mount Front Axles .....41 Dash & Ignition Relocation..40 

R

FRONT FENDERS Tire Hugger ...... 26-27, 32



# **OTHER MODELS**

#### VICTORY

FLARE <sup>TM</sup> victorymotorcycles.com	
HANDLEBARS KlipHangers18	
FRONT FENDERS Tire Huggers	

#### HONDA

FLARE™		12-13
--------	--	-------

#### YAMAHA

FLARE™		13
--------	--	----

#### **KAWASAKI**

FLARE™	13
FRONT FENDERS	
Tire Huggers	33

#### INDIAN

CHIEFTAIN Flare™ indianmotorcycle.com
SCOUT Rad Guard49 Front Fenders49 Rear Fenders49
CHIEF CLASSIC Handlebars21 CHIEF VINTAGE
Handlebars21

#### Bobblehead [bob-uhl-hed] Verb

A repeated, jerky movement due to riding without a Flare™ Windshield.

(Lovat) aviato in FALES Inc.



me of the Flare



WATCH FOR #BRIANTHEBOBBLEHEAD THROUGHOUT THE CATALOG! He's here to give you hints and info about Klock Werks parts!



### #BRIANTHEBOBBLEHEAD

As we brought our original and patented Flare™ Windshield to events and rallies with our "Try It Before You Buy it" test ride program, the same response was heard over and over again. Riding with the Klock Werks Flare™ Windshield got rid of their head buffeting or "bobbling". Next thing you know, the idea of a Brian Klock bobblehead took off.

The Brian Klock bobblehead is a LITERAL representation of the "Bobblehead Syndrome" riders experience when riding with any windshield other than a Klock Werks original and patented Flare™ Windshield. Symptoms include: buffeting, stiff neck, blurred vision, bugs in their teeth, trouble hearing from wind hitting their ears, etc.

Look for #brianthebobblehead throughout our catalog to offer you some tips and more information about our products. We're sure you will see him on social media, traveling with Klock Werks Ambassadors, and of course Team Klock Werks to all sorts of events, rallies, and places in a galaxy far, far away to educate riders. You may even see him pop up on a dealership parts counter near you!

#### Flare™ Windshield. Eliminating bobblehead since 2006.



# COMMITMENT

BRIAN KLOCK, PRESIDENT FOUNDER AND LEAD GEAR HEAD


When its time to do a new catalog again and I'm called on to reflect on 18 years in business, it leaves me wondering where to begin. Going way back, I remember learning to ride on a green 1971 Honda QA50 in the small town of Emery, South Dakota (pop. 384) where I grew up. Great memories! My love for motorcycles started at a really young age, so I guess it's no surprise I am where I am today. Laura continues to lead her Helping with Horsepower™ charitable efforts, Karlee works at Klock Werks full time, and we are one fast family on the salt flats!

It is because of YOU - the customers and friends we have met over the years that we get to share our passion with - that any of it matters. It is because of you that we strive so hard to design and build the best parts your hard earned dollars can buy. From accurate fitments, to coating and material choices, we stake our reputation with you on it and never short cut on quality.

We will continue to innovate on the bikes we build to develop even more parts that are available to YOU to kustomize your own ride. Please continue to share your experiences and photos with us! And if you're passing through Mitchell, South Dakota, just stop in! We'd love to give you a tour.

Thank you for choosing our brand, our family, and to ride with us.





# DEDICATION

#### **DAN CHEESEMAN, C.O.O.** KLOCK WERKS FIRST EMPLOYEE

When we started Klock Werks - 18 years ago to be exact - we set out to build the smoothest, sleekest custom motorcycles on the face of the planet. There were plenty of other shops building customs at that time, but we set our brand apart by not only making our bikes look great, we dedicated ourselves to making them function as well as they looked. It didn't take long before we realized that while simply building great bikes was our focus at the outset, Klock Werks had grown into more than that. It had grown into a set of ideals. It was Family. It was Customer Service second to none. It was unmatched Quality. Klock Werks had grown into something we were all very proud to be a part of. Something that I literally wear on my sleeve.

Now as the focus of our company has shifted from simple beginnings and cool customs into the expansive Klock Werks Brand parts line that graces these pages, one thing has always remained: Dedication. We are still family. We still offer the best customer service. And we assure unmatched quality by utilizing AMERICAN MANUFACTURING.

Thank you for being part of the Klock Werks family. I hope that you enjoy using our products as much as we enjoy producing them.




Winner! Discovery Channel Biker Build Off



Real world product testing at Bonneville Salt Flats.



The FLARE™ Windshield is designed and tested then wins product of the year, twice.




### THE STORY OF THE FLARE™

Not 3 weeks after winning the Discovery Channel's Biker Build Off in 2006, Klock Werks found themselves at the Bonneville Salt Flats with the winning Bagger and Laura Klock as the pilot. In the first 2 passes she rode to a National Land Speed Record. Reporting a lift in the front end as she increased speed with a stock windshield, Klock Werks set out to design a windshield that would make the bike more stable at high speeds.

Starting simply, Brian held his arm out the window while driving, testing airflow with his hand held in different positions to figure out how to add downforce. From there a prototype was designed, and the Flare™ Windshield was born. After extensive planning and testing, including an incredible opportunity to test the design in Nascar Country at the A2 Wind Tunnel in Mooresville, NC, the Flare™ Windshield is now available to you!

# FLARETM WINDSHIELDS





VISIT KLOCKWERKS1 ON YouTube FOR Flare™ INFORMATION, INSTALLATION INSTRUCTIONS, AND MORE!

# **FLARE**<sup>™</sup> WINDSHIELDS

The **Flare™ Windshield** was developed at Klock Werks out of a desire and need for stability at highway speeds and for racing on the Bonneville Salt Flats. The Flare<sup>™</sup> is the ORIGINAL windshield of its kind, and has surprised riders everywhere with not only how great it looks, but also with how well it performs. The innovative design features "hips" at the outer edge of the shield that re-route the air to add downforce to the front of the bike. This creates stability superior to riding with a stock shield. The "flip" at the top of the Flare<sup>™</sup> is designed to kick the air up and back as "clean", less turbulent air for the rider and passenger. Made from hard-coated polycarbonate material for added durability. Made in the USA.









# FLARE<sup>™</sup> FOR 96-13 FLH

FITMENT	SIZE	PART #	TÜV APPROVED	DESCRIPTION
		2310-0222	-	Tint
	3.5″	2310-0223	2310-0403	Dark Smoke
		2310-0224	2310-0404	Black
		2310-0211	2310-0396	Tint
	6.5″	2310-0212	2310-0397	Dark Smoke
FOR 96-13 FLHT • FLHTC • FLHX AND H-D FL TRIKE MODELS		2310-0213	2310-0398	Black
AND H-D FE TRIKE MODELS	8.5″	2310-0273	2310-0407	Tint
		2310-0274	2310-0408	Dark Smoke
-		2310-0275	2310-0409	Black
	11 F."	2310-0225	2310-0405	Tint
	11.5"	2310-0226	2310-0406	Clear

FITMENT	SIZE	PART #	TÜV APPROVED	DESCRIPTION
	4 5"	2310-0209	2310-0399	Dark Smoke
FOR 86-95 FLHT · FLHTC MODELS	6.5"	2310-0210	-	Black





BLACK





# NAVBag FOR 96-13 FLH

The NAVBag from Klock Werks is a multi-functional windshield bag designed to work with Klock Werks 96-13 H-D Flare<sup>™</sup> Windshields, 6.5" and taller. Also fits stock and most aftermarket windshields on H-D and other "batwing" style fairings. This innovative water resistant bag features a powerful magnetic closure and a special compartment that securely displays your GPS, cell phone, MP3 player or other device behind a protective screen. The screen is capable of transmitting the electrostatic energy necessary to operate most touch-screen devices. The NAVBag has a soft felt back to resist scratching your windshield and comes complete with EVA Foam inserts to custom fit your device, dual accessory cable ports, and a large storage capacity for your personal items. Storage capacity is comparable to many 3-pouch bags in one convenient package. Display window measures approximately 3-7/8" x 2-1/2"; 4-1/2" diagonally.

DESCRIPTION	PART #
NAVBag for Batwing Fairing	3508-0022
NAVBag for Billboard	3508-0029





# **FLARE**<sup>™</sup> FOR 2014+ FLH

FITMENT	SIZE	PART #	DESCRIPTION
	5"	2310-0572	Dark Smoke
	5	2310-0571	Black
		2310-0473	Tint
	6.5"	2310-0474	Dark Smoke
FOR 2014+ FLHT · FLHTC · FLHX AND H-D FL TRIKE MODELS		2310-0475	Black
	8.5"	2310-0476	Tint
	0.0	2310-0477	Dark Smoke
	11.5"	2310-0478	Tint
	11.0	2310-0479	Clear



**NOTE:** Black versions are opaque. These may not be suitable for shorter riders.

















FITMENT	SIZE	PART #	TÜV APPROVED	DESCRIPTION
		2310-0207	2310-0419	Tint
	8"	2310-0214	2310-0420	Dark Smoke
		2310-0196	2310-0418	Black
	12"	2310-0194	2310-0416	Tint
FOR 98-2013 FLTR	12	2310-0358	2310-0402	Dark Smoke
		2310-0480	-	Clear
	14"	2310-0481	-	Tint
		2310-0482	-	Dark Smoke



# FLARE NUTS FOR 98-13 FLTR

Klock Werks Flare™ Nuts are designed to replace the factory windshield mount well nuts on all 1998 through 2013 Road Glide models.



We all know factory well-nuts are prone to failure after a few uses. Klock Werks Flare<sup>TM</sup> Nuts are manufactured out of a superior material and have a revolutionary design, including a metal washer molded into the flange to prevent the well nut from pushing through the windshield mounting hole and ending up inside your fairing. In addition, we've added a superior brass threaded insert that tightens the well-nut, but allows for continuous installation and removal. These advantages ensure these are the last set of well-nuts you will need for your Road Glide!

DESCRIPTION	PART #	
Flare™ Nuts - pack of 5	2404-0548	}











### SPORT FLARE<sup>™</sup> FOR 2015+ FLTR

The Sport Flare<sup>™</sup> is more streamlined and offers radical curves and a sportier stance. It compliments the lines of the new fairing with a more aggressive profile, and aids stability and handling with improved air management. Still awesome for the long haul, definitely kool for showing off your ride.

FITMENT	SIZE	PART #	DESCRIPTION
	9"	2310-0581	Dark Smoke
FOR 2015+ FLTR		2310-0582	Black
FOR 2015+ FLIR	1/"	2310-0569	Tint
	14"	2310-0570	Dark Smoke

### **PRO-TOURING FLARE**<sup>™</sup> FOR 2015+ FLTR

The Pro-Touring Flare<sup>™</sup> is a wider, more full-coverage option for riders and passengers that prefer an even greater amount of wind deflection for the long haul, and is still stylish enough to use around town. Expect the same improved stability that the Flare<sup>™</sup> is known for!

FITMENT	SIZE	PART #	DESCRIPTION
	12"	2310-0583	Tint
		2310-0584	Dark Smoke
FOR 2015+ FLTR	15"	2310-0568	Clear
		2310-0567	Tint
		2310-0566	Dark Smoke







HARD-COATED POLYCARBONATE HOW 2015+ FLARES™ ARE MEASURED:



#### KLOCK WERKS RECOMMENDS YOU LOOK COMFORTABLY OVER YOUR WINDSHIELD.


To determine what height will work best for you, choose a height you can comfortably look over when riding down the highway. Always consider your riding posture when selecting the appropriate height.











**Quick Release Compact Style** <sup>1</sup> TÜV approved.



Detachable Compact Style



King Size Detachable "H" Style



King Size Nostalgic "U" Style

#### BILLBOARD FLARE<sup>™</sup> FOR H-D

Modeled after the original Flare™ Windshield for Baggers, now even motorcycles without fairings can get the same performance and style with bolt-on ease!



#### FOR HARLEY DAVIDSON MODELS

Wpg. 11

#### RIPTION PART #

DESCRIPTION Billboard Flare™

> THE BILLBOARD FLARE™ DOES NOT INCLUDE MOUNTING HARDWARE. IT IS DESIGNED TO WORK WITH FACTORY MOUNTING BRACKETS AND HARDWARE.



#### BILLBOARD FLARE™ PART NUMBERS

Find your bike's name on page 11.

Next to the name you'll find an abbreviation. This abbreviation will help you find the appropriate part number needed specifically for your bike.







The new NAVBag from Klock Werks is a multi-functional windshield bag

that is now available for use with your Billboard Flare™ Windshield, and other non-fairing mounted windshields.

This innovative water resistant bag features a powerful magnetic closure and a special compartment that securely displays your GPS, cell phone, MP3 player or other device behind a protective screen. The screen is capable of transmitting the electrostatic energy necessary to operate most touch-screen devices.

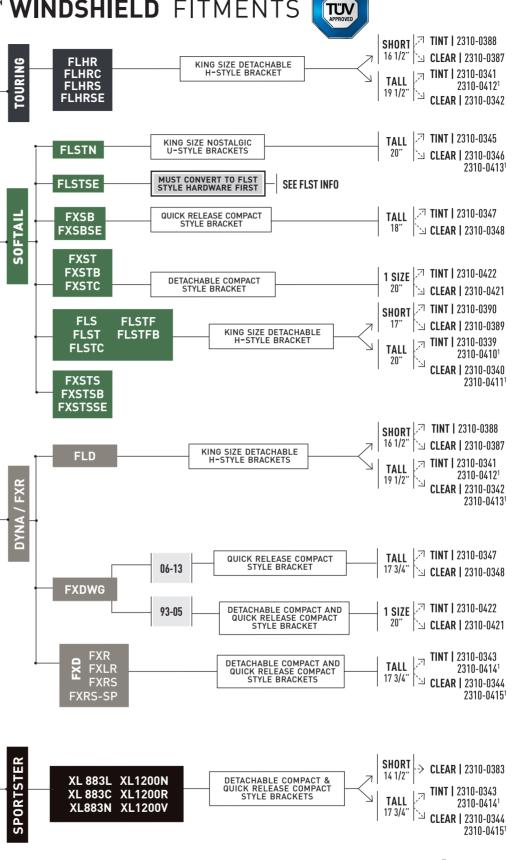
DESCRIPTION	PART #
NAVBag for Batwing Fairing	3508-0022
NAVBag for Billboard	3508-0029



10

### BILLBOARD FLARE WINDSHIELD FITMENTS

		EI	HR
	Ž	FL FL	HRC
— L	N		HRS
	15	FLH	IRSE
•			
-			
		FLS	TN
	_	FLS	TSE -
_			
		FX	SB
_	<b>I P</b>	FXS	BSE
	Ц С		
	Š		ST
		FX	510
			LS
			LST
		FL	STC
			STS
		-	
•		<b>FV2</b>	1335
-			
		• F	LD
_			
	L L L		
	FXR		
	A / FXR		
	L /NA / FXR		
	DYNA / FXR	_	
	DYNA / FXR		
	DYNA / FXR		
	DYNA / FXR	FX	DWG
	DYNA / FXR	FX	DWG
	DYNA / FXR	FX	DWG
	DYNA / FXR	FX	DWG
	DYNA / FXR	FX	
	DYNA / FXR	FX	
	DYNA / FXR		FXF FXL FXF
	DYNA / FXR		FXF FXL FXF
	DYNA / FXR		FXF FXL FXF
	DYNA / FXR		FXF FXL FXF
			FXF FXL FXF
			FXF FXL FXF
		F)	FXF FXL FXF (RS-S
N		FX	FXF FXL FXF (RS-S (RS-S . 8831
-		FX	DWG FXF FXL FXF (RS-S (RS-S 8830 8830 8830
N		FX	FXF FXL FXF (RS-S (RS-S . 8831
N	SPORTSTER DYNA / FXR	FX	FXF FXL FXF (RS-S (RS-S . 8831
N		FX	FXF FXL FXF (RS-S (RS-S . 8831
		SOFTAIL	FLS FLS FLS FLS FXS FXS FXS FXS FXS FXS FXS FX



<sup>1</sup> TÜV approved.

# BILLBOARD FLARE" WINDSHIELD MOUNTING KITS FOR SOFTAIL

Includes all brackets, cross bracing and hardware to mount FLARE<sup>™</sup>, plastic or most OEM accessory windshields. Highquality chrome finish.

FOR 2002+ FLST/C, 90-12 FLSTF WITH 0EM ACCESSORY DETACHABLE KING SIZE WINDSHIELD. Mounting Kit 2320-0095





#### JOE SPARROW

If you happen to see Joe Sparrow's Gold Wing in a parking lot, it will be readily apparent that the bike gets a lot of use — Iron Butt "1,500 miles in 24 hrs" license plate frame, two GPS units, extra clocks, HID lights custom mounted under the mirrors, travel stickers from everywhere on the trunk — but what might catch your eye is the hand-written reminder on the dash: "Change oil @ 429,000."

Joe works for J&P Cycles, going to rallies around the country, setting up the tractor-trailerhauled display booth, and helping explain and sell motorcycle products. Joe is also a great friend to Klock Werks. Since he is absolutely a long distance rider, Klock Werks called on Joe to test the new Flare™ Windshield for Honda Gold Wing, because we knew he'd give us his honest opinion. Thankfully, he loves it. The Flare™ is now a permanent fixture on this interesting Gold Wing, and Klock Werks has gone so far as to create a custom decal for the front of his bike, so that he can update the amount of miles he's ridden as he knocks them down.

So if you're attending a motorcycle rally this summer, seek out the J&P Cycles booth and look for Joe Sparrow. He's friendly, funny, and he'll give you his opinion about Klock Werks Flare™ Windshield for Honda Gold Wings. Just don't try and brag about your own Honda with 183,000 or 259,000 miles on it. He won't be impressed.

### THE **NEW STANDARD** IN TOURING COMFORT

Not only does the Flare<sup>™</sup> Windshield look great, it performs even better. Our innovative design features "hips" at the outer edge of the shield that re-route the air to add downforce and aid stability. The "flip" at the top sends clean, less turbulent air to rider and passenger.

Made from hard-coated polycarbonate for outstanding impact strength, and available in a variety of heights and colors for many models.

# **FLARE**<sup>™</sup> FOR HONDA GOLDWING

FITMENT	SIZE	DESCRIPTION	PART #
		Clear	2312-0239
	SHORT 14-18"	Tint	2312-0240
FOR HONDA 2001+		Dark Smoke	2312-0241
GL1800 GOLDWING		Clear	2312-0252
	SHORT / VENTED 14-18"	Tint	2312-0251
<b>VENT NOT INCLUDED.</b> Works with factory vent.	14 10	Dark Smoke	2312-0250
	TALL	Clear	2312-0254
	16-20"	Tint	2312-0253
	TALL / VENTED	Clear	2312-0255
	16-20"	Tint	2312-0256





# **FLARE**<sup>™</sup> FOR HONDA F6B

FITMENT	SIZE	DESCRIPTION	PART #
FOR HONDA 2013+ F6B	1/"	Tint	2312-0237
	14"	Dark Smoke	2312-0238
	16"	Clear	2312-0258
		Tint	2312-0257



# **FLARE**<sup>™</sup> FOR KAWASAKI

FITMENT	SIZE	DESCRIPTION	PART #
FOR KAWASAKI 2011+ VAQUERO AND 2009+ VOYAGER	0"	Tint	2312-0225
	9	Dark Smoke	2312-0226






13



HANDLEBAR



#### KLIPHANGER HANDLEBARS THE ULTIMATE IN RIDER COMFORT AND ADJUSTABILITY.

No two riders are the same. Klock Werks innovative, machined "Klamps" allow the control/grip portion of the KlipHanger HandlebaR to be positioned exactly where you want your wrists to be, and then locked into place with the same technology used with clip-on race bars. The manufactured bar portions are 1" or 1-1/4" DOM tubing, drilled/slotted for internal wiring, and work with heated grips. Bars are offered in several heights to fit a wide range of preferred riding positions, and come in chrome, black and raw combinations. KlipHangers truly are the ultimate in personal choice! Chrome hardware, chrome billet aluminum dome bar end caps, and complete installation instructions included.











08-13 MODELS





# KlipHanger BARS FOR BATWING FAIRINGS

FOR 08-13 FLHT, FLHX, HD TRIKES, AND CUSTOM APPLICATION (BATWING FAIRINGS)				
SIZE	DESCRIPTION	PART #		
	Raw   Raw	0601-2032		
10" TALL	Chrome   Chrome	0601-2033		
	Black   Chrome	0601-2034		
	Black   Black	0601-2035		
	Raw   Raw	0601-2036		
14" TALL	Chrome   Chrome	0601-2037		
14 IALL	Black   Chrome	0601-2038		
	Black   Black	0601-2039		

FOR 2014+ FLHT, FLHX, HD TRIKES, AND CUSTOM APPLICATION (BATWING FAIRINGS)				
SIZE DESCRIPTION				
	Chrome   Chrome	0601-3003		
10" TALL	Black   Chrome	0601-3002		
	Black   Black	0601-3001		
	Chrome   Chrome	0601-3000		
14" TALL	Black   Chrome	0601-2999		
	Black   Black	0601-2998		

NOTE: May require cable extensions. Will also fit 1996-2007 touring models with 2008+ FLH type master cylinder. Call for details: (605) 996-3700.



# KlipHanger BARS FOR 98-13 ROAD GLIDE

FOR MODELS WITH 3-1/2" ON CENTER RISERS, 5-1/4" RISER TOP CLAMP (INCLUDES FLTR)					
SIZE	DESCRIPTION PART #				
	Raw   Raw	0601-2040			
10" TALL	Chrome   Chrome	0601-2041			
	Black   Chrome	0601-2042			
	Black   Black	0601-2043			
	Raw   Raw	0601-2044			
12" TALL	Chrome   Chrome	0601-2045			
12 IALL	Black   Chrome	0601-2046			
	Black   Black	0601-2047			



# **PULLBACK BARS** FOR 98-13 ROAD GLIDE

The gentle bend in the bars allows for pullback style – bringing the bar back closer to the rider if desired.

FOR 1998-2013 FLTR AND CUSTOM APPLICATIONS					
SIZE	SIZE DESCRIPTION				
	Chrome	0601-2419			
10" BACK BARS	Black   Chrome	0601-2421			
DACK DAKS	Black   Black	0601-2423			
	Chrome	0601-2418			
14" Back Bars	Black   Chrome	0601-2420			
DACK DAKS	Black   Black	0601-2422			





### KlipHanger PULLBACK BARS FOR 2015+ ROAD GLIDE

Fits perfectly with the new narrower center section of the 2015+ Road Glide models with anti-vibration clamps.

FOR 2015+ FLTR AND CUSTOM APPLICATIONS					
SIZE	SIZE DESCRIPTION PART #				
10" BACK BARS	Chrome	0601-3126			
	Black/Chrome	0601-3125			
	Black/Black	0601-3124			
14" Back Bars	Chrome	0601-3129			
	Black/Chrome	0601-3128			
	Black/Black	0601-3127			



# KlipHanger BARS FOR ROAD KING, SOFTAIL, AND MORE\*

*FOR MODELS WITH 3-1 5-1/4" RISER TOP CL		
SIZE	PART #	
10" TALL 12" CENTER WIDTH, 30" GRIP-TO-GRIP WIDTH	Raw   Raw	0601-2040
	Chrome   Chrome	0601-2041
	Black   Chrome	0601-2042
	Black   Black	0601-2043

*FOR MODELS WITH 3- 5-1/4" RISER TOP CL			
SIZE	SIZE DESCRIPTION		
	Raw   Raw	0601-2044	
12" TALL, 12" CENTER WIDTH.	Chrome   Chrome	0601-2045	
30" GRIP-TO-GRIP WIDTH	Black   Chrome	0601-2046	
	Black   Black	0601-2047	

#### **ERGO BARS** FOR A MORE RELAXED AND COMFORTABLE WRIST POSITION.

Ergonomically correct wrist position not only reduces stress to your wrists, but may help reduce that pinched feeling between your shoulder blades after a day of riding! Klock Werks ERGO Bars are offered in three different styles to cover a large range of riders and preferred riding positions. ERGO bar options are designed specifically to adjust your wrist to a more natural relaxed position, vs. riding with stock bars. ERGO bars accept stock controls/housings, and are predrilled and slotted for internal wiring. They are designed to work with stock length cables, wires and heated grips.

FOR 86-2013 FLHT • FLHX • H-D FL TRIKE AND CUSTOM APPLICATIONS						
STYLE	DESCRIPTION	RISE	WIDTH	CENTER WIDTH	PULL Back	PART #
	Black	12"	34-7/8"	14.5"	3"	0601-1566
Standard	Chrome	12"	34-7/8"	14.5"	3"	0601-1567
De als Dama	Black	12 ¾"	35″	14.5"	3 1/2"	0601-1568
Back Bars	Chrome	12 ¾"	35″	14.5"	3 1/2"	0601-1569
	Black	13 1/8"	35″	14.5"	3"	0601-1570
Up Bars	Chrome	13 1/8"	35″	14.5"	3"	0601-1571

FOR 2014+ FLHT	FLHX · H-D FL	TRIKE AND CUSTOR	APPLICATIONS

STYLE	DESCRIPTION	RISE	WIDTH	CENTER WIDTH	PULL Back	PART #
Back Bars	Black	12 ¾"	35″	14.5"	3 1⁄2"	0601-3005
	Chrome	12 ¾"	35″	14.5"	3 1⁄2"	0601-3004
Un Dava	Black	13 1/8"	35″	14.5"	3″	0601-3007
Up Bars	Chrome	13 1/8"	35″	14.5"	3″	0601-3006

NOTE: For easier installation of 2014+ Ergo Bars, Klock Werks recommends a wire extension kit. Drag Specialties Part #: 2120-0368.

#### THE DIFFERENCE Ergo speci comf

3-11

Ergo Bars have been designed specifically to have a more relaxed, comfortable wrist position.



#### THE DIFFERENCES IN HEIGHTS Various heights have been designed to fit every riding style.

STOCK BARS

#### STANDARD BARS

This style is close to stock bar height with a more relaxed wrist position and sportier stance.

#### BACK BARS

A relaxed cruiser model, perfect for the shorter rider or even for a taller rider wanting to kick back. They allow for a more relaxed seating position.

#### **UP BARS**

19

Designed for the taller torso rider or someone who prefers a taller bar. Hand position is higher and closer to fairing, with your arms almost level rather than reaching down.

MADE IN THE USA





# **MENTELE BARS**

1-1/4" Mentele Bars are a narrower, more comfortable alternative to beach bars, that still provide a thicker, classic look. The King Mentele Bars are specifically designed to fit the dimensions of the Road King gas tank but are also an option for you Softail riders looking for a slightly wider bar.

When used on a Road King they work with stock length cables and stock controls. All Mentele bars are slotted for late-model style controls, predrilled for internal wiring and notched for Throttle By Wire applications. Choose from black powder-coat, chrome or raw finish. Made in the USA.



#### FOR 97+FLHR MODELS AND CUSTOM APPLICATIONS

STYLE	DESCRIPTION	RISE	WIDTH	PULL Back	PART #
1-1/4" King Mentele	Black Powder Coat	5"	37 ½"	11 ½"	0601-1558
	Chrome	5″	37 ½"	11 ½"	0601-1559
	Raw	5″	37 ½"	11 ½"	0601-1560

FOR 97+ MODELS AND CUSTOM APPLICATIONS

STYLE	DESCRIPTION	RISE	WIDTH	PULL Back	PART #
1-1/4" Mentele	Black Powder Coat	4 ½"	35 ½"	10"	0601-1555
	Chrome	4 ½"	35 1⁄2"	10"	0601-1556
	Raw	4 ½"	35 ½"	10"	0601-1557








### A SPECIAL STREET GLIDE SPECIAL

Klock Werks thanks Chris Weber for the use of his bike! Chris and Klock Werks go way back. Chris actually worked with the Klock Werks team a number of years ago before he began Pico's Garage, Inc. in Sioux Falls, SD, and set out on his own. The teams remained friends, and after Chris secured one of the first camo suede 2014 Street Glide Specials to hit the showroom floor, he contacted Klock Werks to see what Klock Werks Brand parts would fit his new 2014!

The teams quickly identified and fit a parts list, and through the process, the 2014 Flare™ Windshield fitments were developed and finalized, 2014+ front fender blocks made, and the kustomized bike you see here was put together.

Both teams work with Brad Smith at thefactorymatch.com, so the new parts were painted to match the factory color.

The result: this extra special Street Glide Special!



When you buy a fender from Klock Werks, you can count on quality and accurate bolt-on fitment. To make installation even easier, some of our fenders are packaged with mounting blocks and hardware in one box. Look for the FIT KIT logo!

In the FRONT FENDER FIT KITS we include:

- Stamped Steel Front Fender
- Chrome Billet Aluminum Mounting Blocks
- All Necessary Hardware

SOME FRONT FENDER INSTALLATION REQUIRES USE OF MOUNTING BLOCKS. IF YOU ARE NOT BUYING A FIT KIT, MAKE SURE YOU HAVE THE RIGHT MOUNTING BLOCKS.

### STAMPED STEEL FRONT FENDERS

Changing your front fender is an easy way to add some personal style! The Klock Werks design team has put together great options ranging from traditional bagger style, to tire hugging options, to one-piece front fenders for big wheel bagger projects.

All of Klock Werks Front Fenders are stamped from 14 gauge steel using precision, deep-draw stamping technology that ensures a consistently smooth and flawless finish, minimizing bodywork. Laser cut using 5-axis laser technology to ensure accurate fitment for direct bolt-on installation. Klock Werks then goes the extra mile to add e-coat, a process to prevent rust and corrosion. Painters love Klock Werks Fenders and you will too!







### **BENCHMARK STYLE** FRONT FENDERS

Traditional bagger style without the factory rivets. Benchmark Style Front Fenders offer rivetless smooth sides, an extended (1-1/2") rear tail, and a lower profile than your stock fender. The 14 gauge stamped steel is rigid enough to act as a fork brace. Benchmark fenders are 6-1/2" wide with fitments available for 16, 17", 18", 19" or 21" wheels. Fit up to 140 series tire.



Installation requires use of front fender mounting blocks on some models. Some fitments are available as FIT KITS.





When you choose to put that big wheel on your bagger, it will draw attention to the front of your bike, making your fender choice even more important! Klock Werks Big Wheel Steel Front Fender options for your 23" or 26" front wheel with raked neck and tree setups offer the right lines that flow correctly around a big wheel. A slammed stance, perfect spacing, rivetless smooth sides, and stretched rear sections define big wheel style. These ONE PIECE stamped steel fenders are 6-1/2" wide, and come ready for paint. Bolt right on to make your big wheel look bad ass!



TUCK-IT BRACKET FOR OIL COOLER RELOCATION Pg. 39



Bria




FIND YOUR FITMENT // PAGES 30-31 🗣 STAMPED STEEL











TIRE HUGGER SERIES FRONT FENDERS


If you'd like to step away from traditional "full coverage" fender style, take a look at our Tire Hugger Series Front Fender options. Designed to hug your tire closely and let you show off your wheel, these direct bolt-on replacement fenders will dramatically change the look of your bike. Pick a style, send it to paint, bolt it on! The use of 5-axis laser cutting ensures accurate fitment, and the stamped steel with e-coat minimizes any need for bodywork and continues to resist rust and corrosion even after it's painted. We love it when something so simple can make such a big difference, and we think you will too.



Installation requires use of front fender mounting blocks on some models. Some fitments are available as FIT KITS.











# TIRE HUGGER SIZING CHART

WHEEL SIZE	DESCRIPTION
16" / 17" / 18" / 19" Front Wheel	Measures 6.25" outside width and will accommodate a 130 series tire.
21" Front Wheels	Measures 5.875" outside width and will fit the current 120/21 series tire on 3 1/2" wide rims.
The Skinny 21"	The Skinny 21" measures 4 1/2" outside width and will fit models listed with the stock narrow rim and tire up to 100/100-21.



Brian



FIND YOUR FITMENT // PAGES 30-33 STAMPED STEEL

27 MADE IN THE USA

FRONT FENDER FITMENTS // FENDER STYLES FOUND ON PAGES 26-31

# 2014+ FLH BAGGERS AND H-D TRIKE MODELS

	SIZE	DESCRIPTION	PART NUMBER	FIT 🚺
		LEVEL KIT with Chrome Blocks	1401-0425	X
		SLICER KIT with Chrome Blocks	1401-0426	X
	16"/17"/18/19"	WRAPPER KIT with Chrome Blocks	1401-0427	X
	Front Wheel	TUDE KIT with Chrome Blocks	1401-0428	X
	19" with a	JAI ALAI KIT with Chrome Blocks	1401-0429	X
	130/60-19	AERO KIT with Chrome Blocks	1401-0430	X
		PIERCE KIT with Chrome Blocks	1401-0431	X
		THICKSTER KIT with Chrome Blocks	1401-0432	X
TIRE HUGGER		LEVEL KIT with Chrome Blocks	1401-0433	X
		SLICER KIT with Chrome Blocks	1401-0434	X
		WRAPPER KIT with Chrome Blocks	1401-0435	X
	21" Front Wheel	TUDE KIT with Chrome Blocks	1401-0436	X
	120/70-21 Tire	JAI ALAI KIT with Chrome Blocks	1401-0437	X
		AERO KIT with Chrome Blocks	1401-0438	X
		PIERCE KIT with Chrome Blocks	1401-0439	X
		THICKSTER KIT with Chrome Blocks	1401-0440	X
		BENCHMARK KIT with Chrome Blocks	1401-0450	X
	23" Raked	LEVEL KIT with Chrome Blocks	1401-0451	X
	Triple Tree	SLICER KIT with Chrome Blocks	1401-0452	X
	ONLY	LIL' WRAPPER KIT with Chrome Blocks	1401-0453	X
<b>BIG WHEEL</b>		SHANK KIT with Chrome Blocks	1401-0454	X
BIG WHEEL		BENCHMARK KIT with Chrome Blocks	1401-0424	X
	26" Raked Frame	LEVEL KIT with Chrome Blocks	1401-0455	X
	and Triple Trees	SLICER KIT with Chrome Blocks	1401-0456	X
	and mpte nees	LIL' WRAPPER KIT with Chrome Blocks	1401-0457	X
		SHANK KIT with Chrome Blocks	1401-0458	X
BENCHMARK	16"/17"/18"/19" Front Wheel	BENCHMARK KIT with Chrome Blocks	1401-0421	X
BENCHMARK	21" Front Wheel	BENCHMARK KIT with Chrome Blocks	1401-0422	X
		16"/17"/18"/19" MOUNTING BLOCKS   Raw	1401-0070	
MOUNTING		16"/17"/18"/19" MOUNTING BLOCKS   Chrome	1401-0071	
	2014+ Mounting Blocks	21" MOUNTING BLOCKS   Raw	1401-0072	
	Sold separately for			
BLOCKS		21" MOUNTING BLOCKS   Chrome	1401-0073	
MOUNTING BLOCKS	Sold separately for custom projects.	21" MOUNTING BLOCKS   Chrome BENCHMARK MOUNTING BLOCKS   Raw	1401-0073 1401-0074	

# 83-13 FLH BAGGERS FOR FLT · FLHT · FLHX · FLHR · FLTR AND H-D TRIKE MODELS

	SIZE	DESCRIPTION	PART NUMBER	FIT
		LEVEL STYLE	1401-0236	
		SLICER STYLE	1401-0220	
	16"/17"/18/19"	WRAPPER STYLE	1401-0224	
	Front Wheel	TUDE STYLE	1401-0232	
	19" with a	JAI ALAI STYLE	1401-0385	
	130/60-19 Tire	AERO STYLE	1401-0386	
		PIERCE STYLE	1401-0384	
		THICKSTER STYLE	1401-0212	
	Mounting Blocks	MOUNTING BLOCKS   Chrome, 7/8" Wide	1410-0029	
TIRE HUGGER		MOUNTING BLOCKS   Raw, 7/8" wide	1410-0030	
		LEVEL STYLE	1401-0237	
		SLICER STYLE	1401-0221	
		WRAPPER STYLE	1401-0225	
	21" Front Wheel	TUDE STYLE	1401-0233	
	120/70-21 Tire	JAI ALAI STYLE	1401-0388	
		AERO STYLE	1401-0389	
		PIERCE STYLE	1401-0387	
		THICKSTER STYLE	1401-0213	

#### CONTINUED | 83-13 FLT · FLHT · FLHX · FLHR · FLTR AND H-D TRIKE MODELS

	-		
TIRE HUGGER	Mounting Blocks	MOUNTING BLOCKS   Chrome, 1" Wide	1410-0027
TIKE HOOGEK		MOUNTING BLOCKS   Raw, 1" wide	1410-0028
		BENCHMARK STYLE	1401-0441
	23" Raked	LEVEL STYLE	1401-0442
	Triple Tree	SLICER STYLE	1401-0443
	ONLY	LIL' WRAPPER STYLE	1401-0444
		SHANK STYLE	1401-0445
	Mounting Blocks	BENCHMARK MOUNTING BLOCKS Chrome	1410-0022
BIG WHEEL SERIES		BENCHMARK MOUNTING BLOCKS Raw	1410-0023
	26" Raked Frame and Triple Trees	BENCHMARK STYLE	1401-0360
JENIES		LEVEL STYLE	1401-0446
		SLICER STYLE	1401-0447
		LIL' WRAPPER STYLE	1401-0448
		SHANK STYLE	1401-0449
	Mounting Blocks	MOUNTING BLOCKS Chrome	1410-0022
		MOUNTING BLOCKS Raw	1410-0023
	16"/17"/18"/19" Front Wheel	BENCHMARK STYLE	1401-0196
BENCHMARK	21" Front Wheel	BENCHMARK STYLE	1401-0194
		MOUNTING BLOCKS Chrome	1410-0022
	Mounting Blocks	MOUNTING BLOCKS Raw	1410-0023

# SOFTAIL MODELS

	SIZE	DESCRIPTION	PART NUMBER	FIT
		EXCEPT SPRINGER) AND CUSTOM APPLICA		
	FILMENT: OUT FLUT (ALL	LEVEL STYLE	1401-0261	
		SLICER STYLE	1401-0259	
		WRAPPER STYLE	1401-0260	
	4 / 11 / 4 17 11 / 4 0 11 / 4 0 11	TUDE STYLE	1401-0262	
	16"/17"/18"/19" Front Wheel	JAI ALAI STYLE	1401-0391	
		AERO STYLE	1401-0392	
		PIERCE STYLE	1401-0390	
		THICKSTER STYLE	1401-0258	
		MOUNTING BLOCKS Chrome - 1/8" Wide	1410-0033	
TIRE HUGGER	Mounting Blocks	MOUNTING BLOCKS Raw - 1/8" Wide	1410-0034	
TIKE HOODER		LEVEL STYLE	1401-0268	
		SLICER STYLE	1401-0266	
		WRAPPER STYLE	1401-0267	
	21" Front Wheel		1401-0269	
	120/70-21 Tire	JAI ALAI STYLE	1401-0394	
	120/70-21 1110	AERO STYLE	1401-0395	
		PIERCE STYLE	1401-0393	
		THICKSTER STYLE	1401-0265	
	Mounting Blocks	MOUNTING BLOCKS Chrome - 3/8" Wide	1410-0031	
		MOUNTING BLOCKS Raw - 3/8" Wide	1410-0032	
	FITMENT: 84+ FXST - FXS	TB · FXSTI · FXSTBI MODELS		
		LEVEL STYLE	1401-0234	
		SLICER STYLE	1401-0218	
	16"/17"/18"/19"	WRAPPER STYLE	1401-0222	
	Front Wheel	TUDE STYLE	1401-0230	
		THICKSTER STYLE	1401-0210	
		MOUNTING BLOCKS Chrome - 1/4" Wide	1410-0041	
TIRE HUGGER	Mounting Blocks	MOUNTING BLOCKS Raw - 1/4" Wide	1410-0042	
THE HOOSER		LEVEL STYLE	1401-0235	
		SLICER STYLE	1401-0219	
	21" Front Wheel	WRAPPER STYLE	1401-0223	
		TUDE STYLE	1401-0231	
	120/70-21 Tire	JAI ALAI STYLE	1401-0397	
		PIERCE STYLE	1401-0396	
		THICKSTER STYLE	1401-0211	

#### CONTINUED | SOFTAIL FITMENTS

TIRE HUGGER	21" Front Wheel	MOUNTING BLOCKS Chrome - 1/2" Wide	1410-0043
	120/70-21 Tire	MOUNTING BLOCKS Raw - 1/2" Wide	1410-0044
		LEVEL STYLE	1401-0281
	21" Skinny Front Wheel	SLICER STYLE	1401-0282
		WRAPPER STYLE	1401-0280
	90/90-21 Tire	MOUNTING BLOCKS   Chrome, 1-1/4" Wide	1410-0045
		MOUNTING BLOCKS   Raw, 1-1/4" Wide	1410-0046
	FITMENT: 84+ FLST MODELS	S (EXCEPT FXSTD)	
BENCHMARK	16"/17"/18"/19" Front Wheel	BENCHMARK STYLE (No blocks required)	1401-0197
	21" Front Wheel	BENCHMARK STYLE (No blocks required)	1401-0195

### DYNA MODELS

	SIZE	DESCRIPTION	PART NUMBER	ET 🚺
	FITMENT: 93-95 FXDWG		TARTHONDER	
		LEVEL STYLE	1401-0234	
		SLICER STYLE	1401-0218	
	16"/17"/18" Front Wheel	WRAPPER STYLE	1401-0222	
	i i ont wheet	TUDE STYLE	1401-0230	
		THICKSTER STYLE	1401-0210	
	Mounting Blocks	MOUNTING BLOCKS Chrome - 1/4" Wide	1410-0041	
	Mounting Blocks	MOUNTING BLOCKS Raw - 1/4" Wide	1410-0042	
		LEVEL STYLE	1401-0235	
		SLICER STYLE	1401-0219	
TIRE HUGGER	21" Front Wheel	WRAPPER STYLE	1401-0223	
TIKE HUGGER	120/70-21 Tire	TUDE STYLE	1401-0231	
		JAI ALAI STYLE	1401-0397	
		PIERCE STYLE	1401-0396	
		THICKSTER STYLE	1401-0211	
	Mounting Blocks	MOUNTING BLOCKS Chrome - 1/2" Wide	1410-0043	
		MOUNTING BLOCKS Raw - 1/2" Wide	1410-0044	
	DAT Chings	LEVEL STYLE	1401-0281	
	21" Skinny Front Wheel	SLICER STYLE	1401-0282	
	20/00 01 T	WRAPPER STYLE	1401-0280	
	90/90-21 Tire	MOUNTING BLOCKS   Chrome, 1-1/4" Wide	1410-0045	
		MOUNTING BLOCKS   Raw, 1-1/4" Wide	1410-0046	
	08+ FXDF	ADAPTER KIT   Chrome Finish	1410-0053	
ADAPTER KITS*	UO+ FXDF	ADAPTER KIT   Raw Finish	1410-0054	
ADAPT ANY FLST FRONT FENDER	08+ FXDWG	ADAPTER KIT   Chrome Finish	1410-0057	
FLST FRONT FENDER		ADAPTER KIT   Raw Finish	1410-0056	



#### \* FRONT FENDER MOUNTING ADAPTER KIT

Mount any FLST front fender on a 2008 or newer FatBob (FXDF) or Dyna Wide Glide (FXDWG) with Klock Werks Front Fender Mount Adapter Kit. Sold in pairs. Requires no additional fender spacers when used with Klock Werks Benchmark Front Fender. If using a Klock Werks Tire Hugger Series Front Fender, must ALSO USE appropriate FLST Mounting Blocks in addition to this adapter kit. Call with any questions: (605) 996-3700.



### **MOUNTING BLOCKS**

Less is more in this minimalist part that provides perfect spacing for your fender project. Machined from billet aluminum and available in chrome or raw finish. Spacers are designed specifically for each model of bike. Make sure you have the right mounting block for your project.



#### SOME FRONT FENDER INSTALLATION REQUIRES USE OF MOUNTING BLOCKS.

If you are not buying a Fit Kit, make sure you have the right mounting blocks.





 $\bigcirc$ 

1401-0383 2030-0803 ICT

# THE ONE REAR FENDER

Klock Werks stamped steel rear fender with integrated bag/fender filler panels is "THE ONE" you've been waiting for! The one piece combination eliminates the need for separate rear fender and filler pieces, making installation simple while offering a seamless, smooth rear option for your bike.

THE ONE offers perfect spacing, lining up with 09+ rear top strut covers, and can be used with stretched or stock length bags. Integrated filler panels are 100% TIG welded to the fender. THE ONE accepts all stock detachable mounting hardware/brackets and comes pre-drilled with mounting holes.

DESCRIPTION	PART #
THE ONE w/round light cutouts Smooth	1401-0382
THE ONE w/round light cutouts Frenched Plate Pocket	1401-0383
THE ONE Smooth	1401-0486
THE ONE Frenched Plate Pocket	1401-0485
License Plate Frame   Chrome Lighted	2030-0803
License Plate Frame   Black Lighted	2030-0804
License Plate Frame   Chrome	2030-0248
License Plate Frame   Raw	2030-0247

STAMPED STEEL

# STAMPED STEEL **REAR FENDERS**

All Klock Werks Rear Fenders are stamped from 14 gauge US Steel and e-coated to prevent rust and corrosion. The use of precision deep-draw stamping technology ensures a consistent flawless finish that minimizes body work. All mounting holes are pre-cut using 5-axis laser technology for accurate fitment and bolt-on ease.

### **BENCHMARK** 6" STRETCHED REAR FENDERS

FOR 97-08 FLHT · FLHX · FLHR · FLTR MODELS

SIZE	DESCRIPTION	PART #
7.125 " WIDE	6" Stretch Rear Smooth	1401-0192
	6" Stretch Rear with Frenched Plate Pocket	1401-0193
	License Plate Frame Raw	2030-0230
	License Plate Frame Chrome	2030-0231
	License Plate Frame Chrome Lighted	2030-0839

### **REAR FENDERS** FOR SOFTAILS

Klock Werks Rear Fenders for Softails are available in either 4" stretch for dynamic styling or stock length for those of you that want to simply clean-up the back of your bike. NOTE: Only the 4" stretch **stocker** is precut to accept FLSTC-style taillight.

FOR 00-05 FXST, 84+ FLST (EXCEPT FXSTD, 07-13 FLSTFB, 08-11 FLSTB)					
SIZE	DESCRIPTION	PART #			
	4" Stretch Rear with Frenched Plate Pocket	1401-0246			
	4" Stretch Rear Smooth	1401-0248			
	4" Stretch Rear Stocker	1401-0250			
7.125 " WIDE	Stock Length Rear with Frenched Plate Pocket	1401-0247			
7.125 WIDE	Stock Length Rear Smooth	1401-0249			
	License Plate Frame Raw	2030-0230			
	License Plate Frame Chrome	2030-0231			
	License Plate Frame Chrome Lighted	2030-0839			

### **BUILDERS SERIES** 4" STRETCHED REAR FENDER

These fenders are the exact same quality and dimensions as Klock Werks standard fenders but without the mounting holes. Builders Series Fenders are designed for your Shovelhead, Panhead, Rigid or other Kustom creations.

FOR CUSTOM APPLICATIONS · GREAT ON OLDER MODEL SOFTAILS			
SIZE	DESCRIPTION	PART #	
7.125 " WIDE	4" Stretch Rear with Frenched Plate Pocket	1401-0251	
	4" Stretch Rear Smooth	1401-0252	
	License Plate Frame Raw	2030-0230	
	License Plate Frame Chrome	2030-0231	
	License Plate Frame Chrome Lighted	2030-0839	

# LICENSE PLATE FRAMES

Klock Werks license plate frames are designed to fit the radius of our stamped steel rear fenders perfectly. Can also be used in custom applications. License plate frames are billet aluminum in either chrome, black, or raw versions. Frames are easy to install, include mounting hardware and accept most 4" x 7" license plates. Also available in a LED Lighted option too!









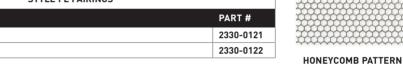


### 2014+ FLH FAIRING VENT SCREENS

Klock Werks has created a simple yet effective part to accent the vent in the new 2014+ Harley Davidson FL "batwing" style fairing. Available in Honeycomb or Round pattern mesh aluminum, the Klock Werks Fairing Vent Screen is easy to install. It adds a custom touch to the front of your fairing. The Vent Screen may even catch or stop larger bugs and other road debris from entering through your fairing vent!

**ROUND PATTERN** 

2014+ VENTED HD BATWING STYLE FL FAIRINGS		
DESCRIPTION	PART #	
Round Pattern	2330-0121	
Honeycomb Pattern	2330-0122	







### 2015+ FLTR FAIRING VENT SCREENS

Accent the vent system in the new 2015+ Road Glide fairing design with Klock Werks Fairing Vent Screens. Fairing Vent Screens are easy to install, and the Honeycomb patterns adds a custom touch to the front of your fairing. Vent screens may even catch or stop larger bugs and other road debris from entering through your fairing vent. Sold in pairs.

HONEYCOMB PATTERN

FOR 2015+ H-D FLTR MODELS	
DESCRIPTION	PART #
Honeycomb Pattern	2330-0145



### CURVACEOUS METAL DASH

Klock Werks Curvaceous Metal Dash smooths out your tank for a clean, low-profile look, and accepts most aftermarket low-profile vented gas caps. Stretched look for a fraction of the cost.

Stamped steel and e-coated, the Klock Werks dash is ready for paint! Easy to install. Dash trim included.

FITMENT	DESCRIPTION	PART #
FOR 08+ FLHT • FLTR • FLHX	Long for stock FLH-style seat	2202-0111
AND H-D FL TRIKE	Extended for stretched tanks	2202-0112
	Short for stock FLHT-style seat nose - 15"	2202-0080
FOR 97-07 FLHT · FLTR · FLHX	Long for FLHR-style seat nose - 18 5/8"	2202-0081
	Extended for stretched tanks - 19 5/8"	2202-0082





# SOFTAIL DASH AND IGNITION RELOCATION KIT

Here's an innovative kit that gives your Softail a more streamlined, smooth, show finish. It visually increases length of tank without actually stretching it.

The Klock Werks Stainless Steel dash has a raw finish and fits stock-length Softail tanks. The kit reuses stock ignition switch and key; ignition switch mount replaces the horn mount and requires horn relocation. The ignition switch relocation mount is CNC-machined from T-6061 aluminum, show chromed, is easy to install and uses factory wiring. All necessary mounting hardware is included.

FOR 00+ FXST · FLST MODELS (EXCEPT FXS, FXSTD)		
DESCRIPTION PART #		
Complete Kit	2106-0045	
Ignition Switch (Mount Only)	2106-0074	



#### TUCK-IT BRACKET OIL COOLER RELOCATION

Tuck-It Oil Cooler Relocation Bracket allows you to easily move your stock oil cooler and cover back and closer to the frame. For use with long, low front fender applications where extra clearance is needed. Perfect solution for bikes with 23" wheel and raked trees. Tuck-It is made from stainless steel, making it easy to polish, powder coat, paint, or leave raw without worry of rusting. All necessary hardware included. Trimming of plastic oil cooler cover is required. Complete instructions and trim template included.

•	0	
00 T	10	0

FITS 2009+ FLHT, FLHTC, FLHX AND HD TRIKE (EXCEPT 09-10 SCREAMING EAGLE 110 MOTORS)	DESCRIPTION	PART #
	Tuck-It Bracket	0713-0131

FLUSH-MOUNT F	FRONT AXLES
---------------	-------------

Great style and great strength. Klock Werks' Flush-Mount Front Axles are made from stress-proof steel that is two to three times stronger than stock and is black-nitrate coated for superior corrosion resistance. Also features polished stainless steel end caps for added longevity. Caps can be powder coated if desired. Easy to install.



# FORK-N-FINISH PIECE LOWER FORK LEG CAP

This cool little piece is CNC machined from 6061 Aluminum with your choice of show chrome or black powder coat finishes. Mounting hardware included is counter sunk for clean uninterrupted lines.



FOR 00-13 FLT • FLHT • FLHR • FLHX • FLTR AND H-D FL TRIKE WITH 0EM FRONT FORKS

DESCRIPTION	PART #
Chrome	0403-0039
Black	0403-0040

Note: Does not fit Tri-Glides

# FLOORBOARD UNDERCOVERS

These black ABS plastic, snap-in-place inserts smooth out the underside of your factory standard or streamliner style floorboards, and are held securely in place by 3M<sup>™</sup> tape. Undercovers come ready-to-paint, so you can add a touch of color or leave them black. They look great either way. Easy to install. Sold in pairs.

FITMENT	DESCRIPTION	PART #
FOR 84+ FLHT · FLHX · FLTR 86+ FLST (EXCEPT 05-11 FLSTN, 08-11 FLSTB)	For Streamliner Floorboards	1621-0078
	For Standard Floorboards	1621-0079





### SADDLEBAG EXTENSIONS

Klock Werks Saddlebag Extensions feature fiberglass construction with a gel-coat finish for easy bonding to any factory FL model hard saddlebags. The wider lip allows for easy mounting and better adhesion to plastic saddlebags. Gel Coat finish and flawless fit means minimum installation and finishing time.

Styles available for 2-into-1, dual exhaust, and no exhaust cut-outs.

FOR 93-13 FL MODELS	
DESCRIPTION	PART #
Fullback for no exhaust cut-outs	3501-0274
Halfback for 2 into 1 exhaust	3501-0275
Double Cut for dual exhaust	3501-0329



# 14+ SADDLEBAG EXTENSIONS

The contour of Klock Werks 2014+ Saddlebag Extensions perfectly match the new shape of the 2014+ model FL bags.

FOR 2014+ FL MODELS		
DESCRIPTION	PART #	
Fullback no exhaust cut-outs	3501-1009	
Halfback for 2 into 1 exhaust	3501-1008	
Double Cut for dual exhaust	3501-1010	





HALFBACK







#### CHROME IGNITION SWITCH COVER

Finish your bike with a little bit of kustom detail. This accent cover is machined from 6061 billet aluminum, highly polished and showchromed. Cover attaches to the top of the original switch.

FOR 06-2013 FLHT · FLHX · FLTR AND H-D FL TRIKES	
DESCRIPTION	PART #
Ignition Switch Cover Chrome	2106-0090


#### **TURN SIGNAL BLOCK OFF PLATES** FOR ROAD GLIDES

Turn Signal Block Off Plates are a great detail piece designed by the Klock Werks team for riders who remove or relocate the signals on their FLTR fairing.

CNC machined from 6061 T-6 billet aluminum, the teardrop shape features either a domed or flat beveled style. Available in brilliant show chrome or a raw finish that is ready for paint, powder coat, or anodizing. Sold in pairs and includes mounting bolts for use with OEM nuts and washers.

FITMENT	DESCRIPTION	PART #
	Domed Raw	2020-0405
FOR 98-13 FLTR MODELS	Domed Chrome	2020-0406
	Flat Beveled Raw	2020-0407
	Flat Beveled Chrome	2020-0408





# SPEAKER GRILLE COVERS

Replace the factory cloth with these mesh-cut aluminum speaker grille covers to dress up your inner fairing, or rear speakers. Mesh-cut aluminum speaker grille covers install using your stock hardware, and are a great addition, replacing the factory cloth.

FITMENT	DESCRIPTION	PART #
FOR 96-2013 FLHTC FLHX H-D FL TRIKE MODELS	Front Speaker Grilles (per pair)	4405-0097
FOR 99-2013 FLHTCUI FLHTCUTG MODELS	<b>Rear Speaker Grilles</b> (per pair)	4405-0151











## 2014+ SADDLEBAG HINGE INSERTS

Designed to replace the stock reflectors on your 2014+ factory hard saddlebags, Klock Werks Smooth, Special and Limited style Saddlebag Hinge Inserts are a quick and easy way to customize your bags! Inserts are machined from billet aluminum and chromed. Easy installation! Just remove your stock reflectors, and press Klock Werks inserts into place. The 3M adhesive will hold them securely to your stock latches. Sold in pairs.

FITMENT	DESCRIPTION	PART #
FOR 2014+ FLHT, FLHX, FLHR, 2015+ FLTR - ANY 2014+ FLH MODEL WITH STOCK SADDLEBAG HINGES	Hinge Insert Smooth Version	3501-1073
	Hinge Insert Special Version	3501-1011
	Hinge Insert Limited Version	3501-1054



## SADDLEBAG LATCH COVERS

Replace your factory latch covers with some true custom machined billet aluminum, Klock Werks style. Retains all functions of stock latches and accept OEM locks. Sold in pairs.

FOR 93-2013 TOURING MODELS	
DESCRIPTION	PART #
Smooth Bag Latch Chrome Version	3501-0347





#### **UPPER** FILLERS

All eyes will be on the rear of your bike when you choose Klock Werks Upper Fillers. These 16-gauge steel fillers have an E-coat finish (ready-to-paint) and mate up to Klock Werks Lower Fillers or the stock panels on Street Glides, accenting the line of your fender and hiding clutter for a custom look. Upper Fillers are available in two versions: a smooth version for models with or without detachable backrests, and a slotted version for models with detachable Tour-Pak®. Eliminates stock license plate mount bar. All are sold in pairs and include all necessary hardware and instructions to install them.



PART #
0504-0080
0504-0081

## LOWER FILLERS

Constructed from 16-gauge steel and E-coated for rust and corrosion resistance, they are the only steel filler designed to be used with or without detachables. Lower fillers are great to use in conjunction with Klock Werks Upper Fillers to smooth out the entire area. Fillers are available in different lengths for use with stock length or stretched hard bags, and stock or stretched rear fenders. All are sold in pairs and include all necessary hardware and instructions to install them.

FOR 95-08 FLT · FLHT · FLTR MODELS		
STYLE	PART #	
For use with stock-length fender and stock-length hard	Stock   Smooth	0504-0090
saddlebags	Stock   Detachable	0504-0091
For use with Klock Werks 6" Stretched Rear Fenders	Contour Plus   smooth	0504-0150
and Klock Werks Double Cut Saddlebag Extensions	Contour Plus   detachable	0504-0154
For use with Klock Werks 6" Stretched Rear Fenders and Klock Werks Fullback Saddlebag Extensions	Fullback   smooth	0504-0134

# OVAL LED TAILLIGHT

This light is CNC machined from 6061 T-6 billet aluminum with a chrome finish, smooth recessed lens and internal prism. It features bright LED light for safety and function but generates virtually no heat, uses little power and lasts longer. Your light comes fully assembled with detailed instructions including colorcoded wiring for easy installation and all stainless hardware and zinc-plated mounting brackets are included. The low-profile body (2-5/8" x 5-3/8") with an 1-1/4" total thickness means installation requires a mere 1-1/2" behind the body panel for mounting and protrudes less than 3/16" from the outside of body panel. The weld-in light ring is designed to add stabilization, ease installation, and highly recommended.

DESCRIPTION	PART #
Oval LED Taillight	2010-0585
Weld-in light ring for flush mounting	2010-0605

# SPADE LED TAILLIGHT

Make your bagger look 100% cooler by installing this awesome spade shaped light with super bright LED's that function as tailight and strobing brake light. Machined from 6061 T6 billet and beautifully chrome plated. Simple bolt-on installation for surface mounting on any FLAT surface. Can also be flush mounted by welding in a Klock Werks Spade TailLight Weld-in Pocket, sold separately. Can be installed either way! Spade Taillights can also be used as turn signals if TWO or more lights are used.


DESCRIPTION	PART #
Spade LED Taillight	2010-1198
Weld-in Light Ring for flush mounting	2010-1197

### LED AUXILIARY LIGHT KITS

Designed to fit Klock Werks Lower Fillers, but go ahead and be creative as these can also be used as accessory lighting on saddlebags, fenders, or just about anywhere you have a flat surface.

High-quality dual-function LED lights use the latest in technology and come in complete enclosures with the necessary hardware to flush-mount to most surfaces. Kits include two chrome bezel lights, wiring, load equalizer, and plugs to install directly to OEM harness on most 97-08 models. They can also be adapted to work with any other year (plug and play for rear, some wiring required on some applications). Includes complete instructions for easy installation.

SIZE	DESCRIPTION	PART #
1.875" Length x 1" Width	Oval   Red	2040-0412
1.625" Diameter	Round   Amber	2040-0415







#### THE OUTRIDER ONE WHO LEADS. FORERUNNER.

Following the Sturgis reveal of the new 2015 Indian Scout model, Indian Motorcycle chose select shops to customize a Scout. Klock Werks graciously accepted the opportunity, and decided the design lead should fall to their youngest team member: Karlee Cobb.

"My goal was to design something that looks completely customized, yet simple enough that someone could do something similar to their own Scout in their garage. I decided to go for the old-skool bobber look, and I think it turned out great! I've got a great team of friends and family in and around Klock Werks, and want to thank Indian Motorcycle for the chance to be one of the first to customize this historic bike!" says Cobb, of her project she calls "Outrider".

Klock Werks has developed several new "Outrider" series parts, named after their debut on this bike, and a few more! There is more to come, so watch our website and social media pages but for now, start planning the kustomization of your new Indian Scout.

#### OUTRIDER RAD GUARD

Accent and protect the radiator on your new Indian Scout with Klock Werks Outrider Rad Guard! This easy to install laser cut Honeycomb aluminum mesh screen will not only give you a custom look, it serves a purpose by guarding your radiator against some road debris. Installation instructions and mounting adhesive included.

2000	0000	m	0000

HONEYCOMB PATTERN

FITMENT	DESCRIPTION	PART #
FOR INDIAN SCOUT	Honeycomb Pattern	1904-0092





#### THE KLOCK WERKS KREW

Since 1997, Klock Werks has tripled its employees, increased our Klock Werks Brand line of parts, and been blessed with many bike features in national and international magazines. Our team has set multiple national land speed records and made history on the Bonneville Salt Flats, received more awards, recognition, and attention than I ever dreamed possible. When I reflect however, it's really not about the accomplishments as much as what we've learned along the way. I will never forget our humble beginnings and all the people that had faith in me.

People "buy" from people. At Klock Werks we are proud of ours! True to our small town upbringing, we are committed to caring for our customers and providing products we are proud of as a team. You will find family and faith at the core in all facets of our daily lives, and we love to share our story with others. Stop by our shop for a tour when you pass through Mitchell, South Dakota. We welcome you to be part of our family and the Klock Werks brand!



#### DEALERS

We are proudly distributed by Drag Specialties / Parts Unlimited, so we can be found almost anywhere! Check with your local dealer for availability on the parts you see listed here, or simply contact us directly and we'll be happy to help! Don't forget to visit the Dealer Locator Page at www.KustomBaggers.com to find an official "Try It Before You Buy It!" Flare<sup>TM</sup> Windshield Demo location near you!!

If you are a licensed motorcycle shop or business operating in a retail capacity and are interested in becoming a Klock Werks dealer, please contact us directly for details on how to get setup. We are easy to work with and would like to welcome you to our family.

#### WARRANTY

If you believe you have a warranty related issue with a genuine Klock Werks branded part, please contact us immediately. We will be happy to replace the part with a new one if the conditions of our warranty policy are met. Klock Werks reserves the right to refuse any item we believe is damaged as a result of improper care. Please contact us directly for details on specific parts.

#### **RETURNS & EXCHANGES**

All items shipped back to Klock Werks must have a Return Authorization Number clearly displayed on the outside of the package. To request an authorization number simply email info@kustomcycles.com or call (605) 996-3700. Failure to request and display the RMA # properly may result in your package being refused.

All returns and exchanges are subject to a 20% restocking fee assessed at our discretion. Any request to return or exchange a product must be made within 30 days of purchase (proof of purchase required). Refunds will only be issued on parts that are 100% new and never been installed. Klock Werks reserves the right to refuse any item we believe is damaged as a result of improper care.

#### IMPORTANT

Careful thought and effort have been used to ensure accuracy in this catalog. However, mistakes can happen. Carefully test fit all parts prior to painting! Klock Werks will not be responsible for any painted parts, or assume any other liability due to an error in a parts listing.

All prices, descriptions, fitments, and availability of the parts listed in this catalog are subject to change at any time and without notice. Contact us directly for the latest information.

PHOTO CREDITS: Sara Liberte | Michael Lichter | Wes Drelleshak | Marilyn Stemp | John Jackson ART DIRECTION, DESIGN & LAYOUT: Beth Folkerts

KLOCK WERKS KUSTOM CYCLES: 915 S. Kimball St - Mitchell, SD 57301









915 S. Kimball St. Mitchell, SD 57301

